# PENNIES FOR CHARITY WHERE YOUR MONEY GOES

## TELEMARKETING BY PROFESSIONAL FUNDRAISERS



## CHARITIES BUREAU OFFICE OF THE ATTORNEY GENERAL

ERIC T. SCHNEIDERMAN ATTORNEY GENERAL DECEMBER 2012



### PENNIES FOR CHARITY 2012 REPORT ON TELEMARKETING IN NEW YORK

As this report was being prepared, New York was emerging slowly from one of the worst natural disasters in United States history. Hurricane Sandy caused unprecedented damage to homes and property and disrupted countless lives. Americans responded by generously donating hundreds of millions of dollars to charities to provide relief to those in need. The extraordinary outpouring of support demonstrates that the American philanthropic spirit is alive and well, even in the aftermath of the worst economic recession in decades.

As the regulator of nonprofits in New York State, Attorney General Schneiderman has made it a priority to ensure that public confidence in the charitable sector remains high. In addition to bringing actions to stop fraudulent fundraising and working with the nonprofit sector to develop best practices for charitable fundraising, our office continues to promote transparency by shining a spotlight on how charitable funds raised from the public are spent. Through *Pennies for Charity*, the Attorney General's annual report on telemarketing in New York, the public can easily find out how much of their contributions is spent on telemarketers' fees and expenses and how much is left to support charitable programs and services.

The results of our report are sobering. Overall far too much money is spent on telemarketers' fees and expenses, and far too little on charity. For example, in nearly 8 out every 10 fundraising campaigns, charities retained less than 50% of the contributions raised. As telemarketing continues to be widely used by charities, greater efforts are needed to reduce amounts paid to professional fundraisers and increase amounts going to charity. It is imperative that charities negotiate the best deals possible for their organizations. *Pennies for Charity* shows that fundraisers can produce good results for charities, allowing charities to retain a significant percentage of total funds raised.

We urge charities to heed the advice contained in this report, and on our website, <a href="www.charitiesnys.com">www.charitiesnys.com</a>, and say no to bad fundraising deals. Board members should ask themselves: Why are we allowing such a high percentage of

our donations to be paid to a for-profit professional fundraising company? Is that really the best we can do?

We also encourage donors to use this report, and the accompanying *Pennies for Charity* database on <a href="www.charitiesnys.com">www.charitiesnys.com</a>, to learn more about how contributions are spent. The Attorney General's Tips on Charitable Giving, which is available at <a href="http://www.charitiesnys.com/charitable\_giving\_new.jsp">http://www.charitiesnys.com/charitable\_giving\_new.jsp</a>, also contains information to help contributors in selecting charities to support.

This report is based on financial reports filed by professional fundraisers for telemarketing campaigns conducted during 2011.

#### **FINDINGS**

A total of over \$240 million was raised on behalf of 434 charities in 2011 in the 602 telemarketing campaigns covered in this report. This amount includes funds raised in New York and other states during fundraising campaigns conducted by telemarketers registered to solicit charitable contributions in New York.

Key findings include:

- In 78 percent, or 467, of the 602 campaigns, the charities kept less than 50 percent of the funds raised.
- In 287, or 48 percent, of the 602 campaigns, the charities retained less than 30 percent of the funds raised.
- In 76 of the 602 campaigns reflected in the report, charities actually lost money.
- In only 49 of the 602 campaigns did the charity retain at least 65 percent of the money raised, the amount deemed acceptable under the Better Business Bureau's standards for charitable organizations.
- In total, 61.47 percent, or \$147,874,686 million, of the funds raised by 82 telemarketers in 2011 was paid to fundraisers for fees and/or used to cover the costs of conducting the campaigns. By comparison, charities retained 38.53 percent, or \$92,681,171 million, of the total funds raised in the campaigns.

#### PERCENTAGE OF FUNDS RETAINED BY CHARITY

				Percent		Percent
				of Total		of Total
Percent to	Number of	Percent of	<b>Gross Amount</b>	Funds	Net Amount	Net
Charity	Campaigns	Campaigns	Raised	Raised	Received	Amount
90-100+%*	3	0.50%	\$4,387,216.61	1.82%	\$4,012,768.62	4.33%
80-89%	16	2.66%	\$10,023,627.00	4.17%	\$8,643,242.34	9.33%
70-79%	15	2.49%	\$16,498,838.09	6.86%	\$12,225,612.85	13.19%
60-69%	34	5.65%	\$9,075,871.60	3.77%	\$5,886,140.67	6.35%
50-59%	67	11.13%	\$ 25,808,519.55	10.73%	\$13,812,712.83	14.90%
40-49%	74	12.29%	69,626,649.57	28.94%	\$30,857,276.13	33.29%
30-39%	106	17.61%	\$ 23,477,282.94	9.76%	\$8,049,495.29	8.69%
20-29%	75	12.46%	\$ 25,066,202.57	10.42%	\$ 5,824,646.82	6.28%
10-19%	98	16.28%	\$ 41,114,158.90	17.09%	\$ 5,738,309.20	6.19%
0 - 9%	38	6.31%	\$9,511,168.79	3.95%	\$ 408,393.99	0.44%
Below 0*	76	12.62%	\$ 5,966,321.85	2.48%	-\$2,777,427.43	-3.00%
TOTAL	602	100.00%	\$240,555,857.47	100.00%	\$92,681,171.31	100.00%

<sup>\*</sup> In 76 telemarketing campaigns, the campaign apparently resulted in a loss to the charity. This can occur when the fundraising contract does not guarantee the charity a specific dollar amount or specific percentage of the gross receipts or when the contract does not hold the charity harmless for expenses/fees that exceed the gross amount contributed.

#### HOW THIS REPORT WAS PREPARED

The data in this report was obtained solely from financial reports filed with the Attorney General's Charities Bureau by professional fundraisers that conducted telemarketing campaigns on behalf of charitable organizations during 2011.¹ The filings are either closing reports submitted after completion of a telemarketing campaign or interim reports submitted annually for campaigns conducted for a period longer than one year.² Each filed report is signed by both the professional fundraiser and the charitable organization it represented. All of the charities listed

<sup>&</sup>lt;sup>1</sup> Registration of professional fundraisers is required by Article 7-A of New York State's Executive Law. Registration should not be construed as approval and/or endorsement by the Attorney General of any professional fundraiser or the accuracy and/or completeness of the information contained in any filed financial report.

<sup>&</sup>lt;sup>2</sup> Readers should be aware that the final figures and ratios may change when a campaign has been completed and all income and expenses are reported.

in this report conducted telemarketing fundraising campaigns in New York State.<sup>3</sup> The amounts reported reflect the total amount of money solicited and are not limited to New Yorkers' contributions.

This report includes seven tables:

- Table 1 lists the charitable organizations in alphabetical order, the
  professional fundraisers that conducted each organization's
  telemarketing campaign, the geographical location of each charity,
  whether the filing submitted was an interim or closing report, the total
  amount raised in each campaign, the amount each charity retained, the
  amount of any uncollected pledges and the percentage of the total
  raised that each charity retained.
- Tables 2, 3 and 4 contain the same information as Table 1, but are organized differently. Table 2 lists the professional fundraisers first, in alphabetical order. Table 3 arranges the information in descending order by the percentage of the total amount that was retained by the charitable organizations. Table 4 arranges the information according to geographical location of the charity.<sup>4</sup>
- **Table 5** presents, in descending order, the total amount raised by each charity in all of its 2011 campaigns, expressed as a percentage of the total amount raised.
- **Table 6** aggregates the total amount that each professional fundraiser raised in its campaigns in 2011 and the total amount that was retained by its client charities. The table presents the percentage retained by the charity in descending order, starting with the fundraiser whose client charities retained the largest percentage of funds.
- **Table 7** contains contact information for the professional fundraisers, as provided by them to the Charities Bureau.

<sup>&</sup>lt;sup>3</sup> Information for an additional 69 telemarketing campaigns conducted during 2011 had not been submitted prior to the preparation date of this report.

<sup>&</sup>lt;sup>4</sup> The areas included in each of the eight geographical areas are described below the graph labeled "Locations of Charities Conducting 2011 Telemarketing Campaigns."

Uncollected pledges to a charity are not reported as part of the total amount raised, but are reported in a separate column in each table.<sup>5</sup>

#### OTHER INFORMATION FOR CHARITIES, DONORS AND THE PUBLIC

In addition to issuing *Pennies for Charity* annually, the Attorney General's Charities Bureau staff works year-round to ensure that donors are protected, and that charitable assets are preserved and put to proper use.

Immediately after Hurricane Sandy, the Attorney General began gathering information from charities collecting donations from the public. As this report was being issued, the Attorney General's staff was compiling that information, including amounts raised and expended, services provided and planned, and how any surplus funds will be used. This type of transparency is important to maintain the public trust in the charitable sector. More information about fundraising for Hurricane Sandy relief is posted at <a href="https://www.charitiesnys.com">www.charitiesnys.com</a>.

Also, in conjunction with this year's Breast Cancer Awareness Month, the Attorney General's staff reviewed "pink ribbon" cause marketing campaigns conducted by companies. Cause marketing is a growing billion-dollar-a-year industry in which products for sale advertise that a purchase will trigger a contribution to a charity. To ensure that consumers know how their purchase will benefit charity and that charities receive what they have been promised, the Attorney General issued best practices for cause marketing, which have been adopted by some of the country's leading charities. The cause marketing best practices and tips for consumers and charities are posted on Charities Bureau's website at <a href="https://www.charitiesnys.com">www.charitiesnys.com</a>. The website also includes an online registry where you can find the annual financial reports of registered charities, guidance for charities, links to watchdog organizations that evaluate charities and online tutorials.

<sup>&</sup>lt;sup>5</sup> An uncollected pledge is a promised contribution that the charity has not received by the date of filing of a professional fundraiser's financial report. The charity may never receive uncollected pledges. In some campaigns, a donor may agree to pay a specified amount over a period of months or years. Reports of such campaigns will often show a large amount in the "Uncollected Pledges" column and small amounts in the "Net To Charity" and "% To Charity" columns. In each table, a \$0.00 in the Uncollected Pledges column indicates that there were no uncollected pledges reported on the respective financial report or that there were no uncollected outstanding pledges as of the date on which the fundraiser filed the report.

#### TIPS BEFORE GIVING

If you receive a call from a telemarketer, do not feel pressured to give over the phone. You can just say no! If you choose not to hang up, you should ask the caller:

- What programs are conducted by the charity?
- How much of your donation will be used for charitable programs?
- Is the caller a paid telemarketer? (By law the caller should tell you even if you don't ask).
- How much is the telemarketer being paid and how much is the charity guaranteed?

#### Also, remember:

- Only give to charities with which you are familiar.
- Do not give a credit card number to an unknown caller.
- Be wary of callers who pressure you to give or say they will send someone to your house to pick up a contribution. Worthy charities should give you time to make up your mind.
- Screen calls if you wish to avoid answering calls from telemarketers.
- If you receive a call from a telemarketer or directly from a charity, you may ask to be placed on a do-not-call list of a specific charity.
- If you are suspicious of a charity or a telemarketer is abusive, send a complaint to the Attorney General's Charities Bureau. A complaint form is posted at <a href="http://www.charitiesnys.com/complaints\_new.jsp">http://www.charitiesnys.com/complaints\_new.jsp</a>.

You should also review a charity's annual reports and any information received directly from the organization before donating. Annual reports for registered charities may be obtained from the organization or the Charities Bureau.<sup>6</sup> Filings received by the Charities Bureau are posted at

<sup>&</sup>lt;sup>6</sup> A copy of a registered charity's most recently filed financial report may be obtained by writing to Charities Bureau, Office of the Attorney General, Attention FOIL Section, 120 Broadway, 3<sup>rd</sup> Floor, New York, New York 10271 or by sending an email request to <a href="mailto:charities.foil@ag.ny.gov">charities.foil@ag.ny.gov</a>.

http://www.charitiesnys.com. You should also review the Attorney General's *Tips on Charitable Giving* at http://www.charitiesnys.com/charitable\_giving\_new.jsp.

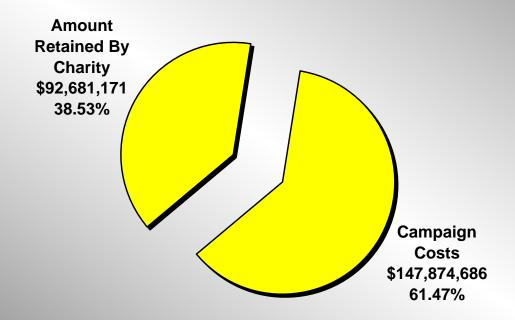
#### **A REMINDER FOR CHARITIES**

A charitable organization should remember that its most valuable asset is its name. An organization should not jeopardize its reputation by permitting a telemarketer to speak on its behalf without carefully reviewing how the campaign will be conducted and then monitoring the telemarketer's activities. When engaging a telemarketer, a charitable organization should:

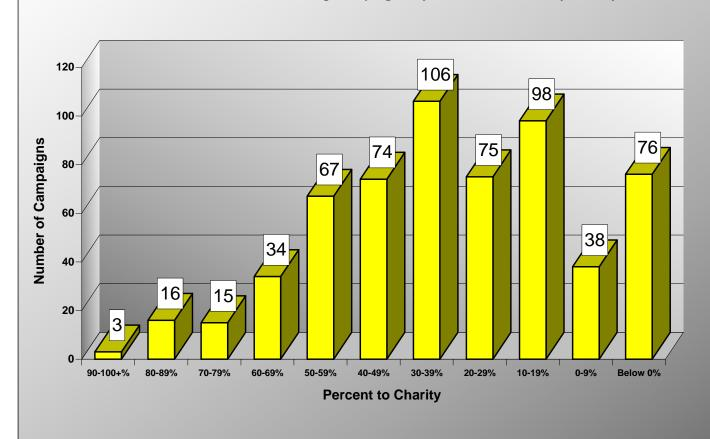
- Review this report and previous *Pennies for Charities* reports.
- Ensure that the arrangement is in the best interest of the organization. It is the responsibility of the charity's officers and directors to determine that the organization's contracts are fair and reasonable, and that the charity receives all funds it is due.
  - ✓ Obtain bids from several telemarketers to maximize funds for charitable programs.
  - ✓ Speak to other charities that have used the fundraiser in the past.
  - ✓ Explore other means of raising funds that may be more lucrative.
- Review all content using the charity's name, including any telemarketing scripts.
- Monitor the campaign, and get financial reports from the fundraiser.

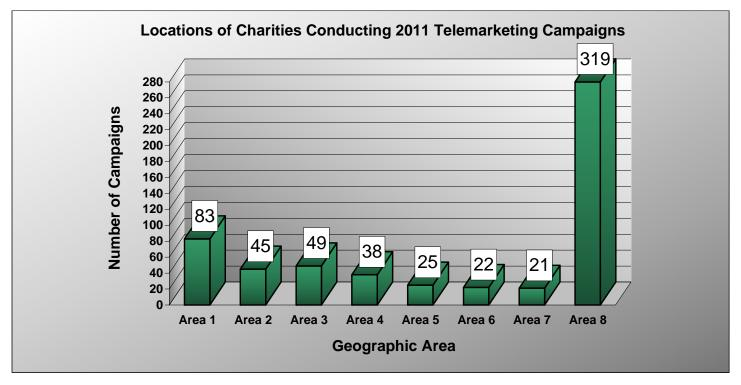
Charitable organizations are also encouraged to read the Charities Bureau's pamphlet, Hiring a Professional Fundraiser: What Charities Need to Know, at <a href="http://www.charitiesnys.com/pdfs/Hiring%20a%20Professional%20Fundraiser.pdf">http://www.charitiesnys.com/pdfs/Hiring%20a%20Professional%20Fundraiser.pdf</a> An online tutorial is also available on the Charities Bureau's website at <a href="http://www.charitiesnys.com/charitiesvideosnew.jsp">http://www.charitiesnys.com/charitiesvideosnew.jsp</a>.

## Results of Telemarketing Campaigns in 2011 Total Raised: \$240.6 Million



#### Breakdown of 2011 Telemarketing Campaigns By Percent Retained By Charity



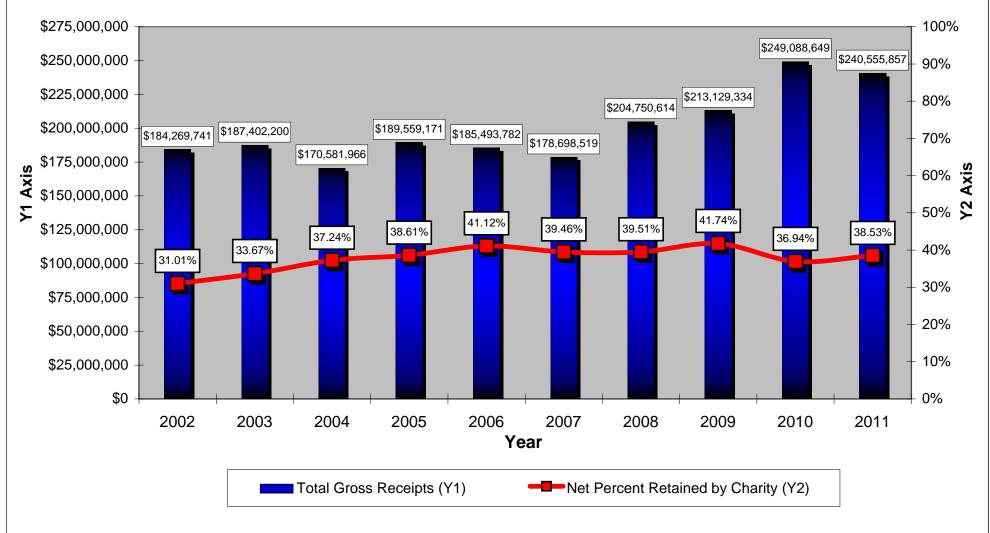


#### **GEOGRAPHIC AREA CODE**

Based upon the address contained in documents filed with the Charities Bureau, each charitable organization listed in this report has been assigned to a particular geographic area. Following is a list of those geographic areas, the counties included in each, total gross dollars raised in the specified geographic area and the net amount received by charitable organizations located in the assigned geographic region:

<u>Area</u>	<u>Counties</u>	Gross Amount Raised Per Geo Area	Net% To Charity Per Geo Area
1 - New York City	Bronx, Kings, New York, Queens, Richmond	\$29,656,130.61	45.80%
2 - Long Island	Nassau, Suffolk	\$7,032,265.11	26.50%
3 - Lower Hudson Valley	Delaware, Dutchess, Orange, Putnam, Rockland, Sullivan, Ulster, Westchester	\$9,323,991.48	50.07%
4 - Capital District and Eastern Adirondacks	Albany, Clinton, Columbia, Essex, Franklin, Fulton, Greene, Hamilton, Montgomery, Rensselaer, Saratoga, Schenectady, Schoharie, Warren, Washington	\$4,696,282.33	39.89%
<b>5</b> - Central NY and Western Adirondacks	Broome, Cayuga, Chenango, Cortland, Herkimer, Jefferson, Lewis, Madison, Oneida, Onondaga, Oswego, Otsego, St. Lawrence, Tioga, Tompkins	\$1,058,133.37	33.48%
6 - Rochester and Surrounding Region	Chemung, Livingston, Monroe, Ontario, Schuyler, Seneca, Steuben, Wayne, Yates	\$1,316,688.46	51.57%
7 - Western NY	Allegany, Cattaraugus, Chautauqua, Erie, Genesee, Niagara, Orleans, Wyoming	\$1,701,485.31	39.88%
8 - All Others	All locations outside New York State	\$185,770,880.80	37.13%





# TABLE 1 Charitable OrganizationsAlphabetical Order 2011 Telemarketing Campaigns

TABLE 1: CHARITABLE ORGANIZATIONS - ALPHABETICAL ORDER

CHARITABLE ORGANIZATION	PROFESSIONAL FUND RAISER	GEO. AREA	RE- PORT TYPE	GROSS RECEIPTS	NET TO CHARITY	UNCOL- LECTED PLEDGES	% TO CHAR- ITY
Access College Foundation	Menacola Marketing Inc	8	Interim	\$21,750.00	\$2,718.75	\$2,402.00	12.50%
ActionAid U S A	Aria Communications Corporation	8	Closing	\$3,636.00	-\$7,354.70	\$285.00	-202.27%
Aeneas McDonald Police Benevolent Association	Northeastern Advertising (Morgan, William J)	6	Closing	\$25,775.00	\$10,310.00	\$0.00	40.00%
African Wildlife Foundation	Public Interest Communications Inc	8	Closing	\$21,877.00	\$737.90	\$20,419.00	3.37%
AFSCME-Albany County Sheriff's Union Local #775	Stage Door Music Productions Inc	4	Closing	\$21,760.00	\$5,580.00	\$0.00	25.64%
Allegany County Deputy Sheriffs Association Inc	Community Advertising Inc	7	Interim	\$53,340.00	\$20,269.20	\$0.00	38.00%
Alzheimers Disease and Related Disorders Association Inc	InfoCision Inc	8	Closing	\$301,843.22	\$118,720.30	\$0.00	39.33%
American Association for the Advancement of Science	ComNet Marketing Group Inc	8	Closing	\$26,722.00	\$5,204.36	\$0.00	19.48%
American Association of University Women Inc	Gordon and Schwenkmeyer Inc	8	Interim	\$78,060.00	\$7,887.95	\$51,578.00	10.10%
American Association of University Women Inc	Telefund Inc	8	Closing	\$67,412.00	\$3,895.29	\$32,755.00	5.78%
American Breast Cancer Foundation Inc	Donor Care Center Inc	8	Closing	\$65.00	-\$1,912.50	\$80.00	-2942.31%
American Children's Society Inc	Crown Management Systems LLC	8	Interim	\$42,934.00	\$6,869.44	\$0.00	16.00%
American Civil Liberties Union Foundation Inc	Donor Services Group LLC	1	Closing	\$275,575.05	\$238,209.84	\$89,044.95	86.44%
American Civil Liberties Union Foundation Inc	Telefund Inc	1	Closing	\$84,692.00	\$68,934.30	\$9,359.00	81.39%
American Civil Liberties Union Inc	Public Interest Communications Inc	1	Closing	\$105,430.00	-\$12,915.18	\$60,339.00	-12.25%
American Civil Liberties Union Inc	Telefund Inc	1	Closing	\$2,101,020.58	\$1,072,398.55	\$636,224.55	51.04%
American Civil Rights Union	Strategic Direct Marketing	8	Interim	\$66,928.00	-\$9,460.00	\$40,447.00	-14.13%
American College	Harris Connect LLC	8	Interim	\$86,776.50	-\$48,437.25	\$137,468.50	-55.82%

TABLE 1: CHARITABLE ORGANIZATIONS - ALPHABETICAL ORDER

CHARITABLE ORGANIZATION	PROFESSIONAL FUND RAISER	GEO. AREA	RE- PORT TYPE	GROSS RECEIPTS	NET TO CHARITY	UNCOL- LECTED PLEDGES	% TO CHAR- ITY
American Council of the Blind Inc	Integral Resources Inc	8	Interim	\$280,542.41	\$97,743.03	\$124,160.07	34.84%
American Diabetes Association Inc	Donor Services Group LLC	8	Closing	\$29,343.00	-\$30,265.87	\$35,821.00	-103.15%
American Diabetes Association Inc	InfoCision Inc	8	Closing	\$2,604,975.02	\$1,221,857.18	\$0.00	46.90%
American Diabetes Association Inc	InfoCision Inc	8	Closing	\$521,742.10	\$258,338.08	\$0.00	49.51%
American Federation of Police and Concerned Citizens Inc	Midwest Publishing-DN Inc	8	Interim	\$1,459,143.00	\$145,914.00	\$0.00	10.00%
American Foundation for Disabled Children Inc	Campaign Center Inc (The)	1	Interim	\$29,563.00	\$4,459.95	\$0.00	15.09%
American Foundation for Disabled Children Inc	Campaign Center Inc (The)	1	Closing	\$485.00	\$97.00	\$0.00	20.00%
American Foundation for Disabled Children Inc	Menacola Marketing Inc	1	Interim	\$27,080.00	\$4,062.00	\$3,381.00	15.00%
American Foundation for Disabled Children Inc	Safety Publications Inc	1	Interim	\$100,878.39	\$20,175.68	\$25,500.00	20.00%
American Heart Association Inc	InfoCision Inc	8	Closing	\$1,388,965.62	\$471,550.66	\$0.00	33.95%
American Indian College Fund	Donor Care Center Inc	8	Closing	\$62,597.40	\$7,841.10	\$41,374.57	12.53%
American Institute for Cancer Research Inc	InfoCision Inc	8	Closing	\$837,249.00	\$179,063.00	\$0.00	21.39%
American Institute for Cancer Research Inc	InfoCision Inc	8	Closing	\$234,126.97	\$192,609.70	\$0.00	82.27%
American Israel Public Affairs Committee	Siegel Marketing Group Inc	8	Closing	\$219,861.00	\$143,326.53	\$92,550.00	65.19%
American Lebanese Syrian Associated Charities Inc	InfoCision Inc	8	Interim	\$2,339,981.21	\$898,370.02	\$0.00	38.39%
American Lebanese Syrian Associated Charities Inc	MDS Communications Corporation	8	Interim	\$2,105,411.00	\$562,555.00	\$1,706,830.00	26.72%
American Legion-Sergeant Walter Adams Post #1021	Capital District Callers Inc	4	Closing	\$25,213.00	\$12,606.50	\$0.00	50.00%
American Lung Association Inc	InfoCision Inc	8	Closing	\$561,549.90	\$256,834.07	\$0.00	45.74%

TABLE 1: CHARITABLE ORGANIZATIONS - ALPHABETICAL ORDER

CHARITABLE ORGANIZATION	PROFESSIONAL FUND RAISER	GEO. AREA	RE- PORT TYPE	GROSS RECEIPTS	NET TO CHARITY	UNCOL- LECTED PLEDGES	% TO CHAR- ITY
American Lung Association Inc	MDS Communications Corporation	8	Interim	\$205,985.00	\$77,104.00	\$95,084.00	37.43%
American Lung Association Inc	Strategic Direct Marketing	8	Interim	\$48,984.00	\$0.00	\$136,824.00	0.00%
American Medical Association Foundation	Harris Connect LLC	8	Closing	\$2,860.00	-\$8,690.00	\$5,937.00	-303.85%
American Society for the Prevention of Cruelty to Animals	Donor Services Group LLC	1	Closing	\$2,322,588.35	\$1,262,633.11	\$2,231,159.00	54.36%
American Society for the Prevention of Cruelty to Animals	InfoCision Inc	1	Closing	\$60,676.40	\$30,780.52	\$0.00	50.73%
American Society for the Prevention of Cruelty to Animals	Telefund Inc	1	Closing	\$2,067,680.00	\$1,592,410.95	\$168,876.00	77.01%
American Veterans Foundation	Menacola Marketing Inc	8	Interim	\$82,127.50	\$12,319.13	\$4,086.50	15.00%
American Veterans Foundation	Menacola Marketing Inc	8	Closing	\$26,880.70	\$4,032.11	\$0.00	15.00%
American's Helping Veterans Corporation	Guaranteed Integrity Inc	8	Closing	\$141,440.56	\$28,288.11	\$0.00	20.00%
Americans United for Life	MDS Communications Corporation	8	Closing	\$308,370.00	\$167,330.00	\$100,875.00	54.26%
AmeriCares Foundation Inc	Donor Services Group LLC	8	Closing	\$2,112,228.03	\$1,856,983.65	\$34,705.00	87.92%
Amityville Patrolmen's Benevolent Association Inc	Tan Productions Inc	2	Closing	\$30,225.00	\$15,112.50	\$0.00	50.00%
Amnesty International of the USA Inc	DCM Inc	1	Closing	\$168,720.00	\$135,026.25	\$0.00	80.03%
Amnesty International of the USA Inc	Donor Services Group LLC	1	Closing	\$159,005.00	\$79,564.44	\$95,895.00	50.04%
Amnesty International of the USA Inc	Gordon and Schwenkmeyer Inc	1	Closing	\$102,795.00	-\$41,425.40	\$62,022.00	-40.30%
Amnesty International of the USA Inc	Harris Direct	1	Interim	\$183,054.08	\$57,976.23	\$8,904.92	31.67%
Amnesty International of the USA Inc	Public Interest Communications Inc	1	Closing	\$555,946.34	\$161,331.16	\$291,504.94	29.02%
Amnesty International of the USA Inc	Telefund Inc	1	Closing	\$223,183.37	-\$74,030.66	\$515,749.63	-33.17%

TABLE 1: CHARITABLE ORGANIZATIONS - ALPHABETICAL ORDER

CHARITABLE ORGANIZATION	PROFESSIONAL FUND RAISER	GEO.		GROSS RECEIPTS	NET TO CHARITY	UNCOL- LECTED PLEDGES	% TO CHAR- ITY
Amnesty International of the USA Inc	Your Voice Media Inc	1	Interim	\$128,229.00	\$38,708.00	\$0.00	30.19%
Anti-Defamation League	Integral Resources Inc	1	Interim	\$116,950.17	\$48,766.48	\$18,575.51	41.70%
Anti-Defamation League	Telefund Inc	1	Closing	\$156,184.00	\$81,268.40	\$72,877.00	52.03%
AOPA Foundation Inc	Telefund Inc	8	Closing	\$386,923.50	\$255,681.08	\$33,213.50	66.08%
Appalachia Service Project Inc	Donor Care Center Inc	8	Closing	\$4,755.00	-\$4,564.94	\$5,605.00	-96.00%
Arthritis Foundation Inc	MDS Communications Corporation	8	Interim	\$172,491.00	\$97,077.00	\$115,685.00	56.28%
Arthritis Foundation Inc	Strategic Direct Marketing	8	Interim	\$105,911.00	-\$88,605.00	\$156,262.00	-83.66%
Association for Firefighters and Paramedics Inc	Menacola Marketing Inc	8	Interim	\$196,613.80	\$19,661.38	\$28,235.40	10.00%
Association for Firefighters and Paramedics Inc	Safety Publications Inc	8	Closing	\$190,200.12	\$19,020.01	\$0.00	10.00%
Association for Police Officers Inc	Menacola Marketing Inc	3	Interim	\$107,200.05	\$16,080.01	\$17,667.20	15.00%
Association of the Graduates of the United States Military Academy	AFRC Inc	3	Closing	\$1,704,927.61	\$1,445,391.61	\$0.00	84.78%
Association of the Graduates of the United States Military Academy	Harris Connect LLC	3	Closing	\$497,450.00	\$325,788.67	\$106,210.50	65.49%
AUL Action NFP	MDS Communications Corporation	8	Closing	\$53,507.00	\$0.00	\$36,963.00	0.00%
Autism Spectrum Disorder Foundation Inc	Associated Community Services Inc	8	Interim	\$630,427.44	\$302,605.17	\$0.00	48.00%
Badge and Shield Club Inc	Campaign Headquarters Inc	7	Closing	\$81,833.00	\$22,913.00	\$0.00	28.00%
Ballet Theatre Foundation Inc	DCM Inc	1	Closing	\$767,597.00	\$565,153.11	\$0.00	73.63%
Bath Police Benevolent Association	Community Advertising Inc	6	Interim	\$36,990.00	\$12,946.50	\$0.00	35.00%
Beth Israel Deaconess Medical Center Inc	Harris Connect LLC	8	Interim	\$10,960.00	-\$46,318.40	\$29,125.00	-422.61%

TABLE 1: CHARITABLE ORGANIZATIONS - ALPHABETICAL ORDER

CHARITABLE ORGANIZATION	PROFESSIONAL FUND RAISER	GEO.		GROSS RECEIPTS	NET TO CHARITY	UNCOL- LECTED PLEDGES	% TO CHAR- ITY
Beth Israel Deaconess Medical Center Inc Bi-County Helpline for Abuse Against Women and Children	Harris Connect LLC	8	Closing	\$42,882.00	-\$55,652.05	\$0.00	-129.78%
Inc	Mure Associates Inc	2	Interim	\$87,632.00	\$17,526.40	\$0.00	20.00%
Boston Ballet Inc	DCM Inc	8	Closing	\$489,166.00	\$318,579.80	\$0.00	65.13%
Boston Ballet Inc	DCM Inc	8	Closing	\$177,283.00	\$74,442.47	\$0.00	41.99%
Boston Ballet Inc	DCM Inc	8	Closing	\$504,527.00	\$322,281.95	\$0.00	63.88%
Brady Campaign to Prevent Gun Violence	Public Interest Communications Inc	8	Closing	\$222,853.49	\$42,665.40	\$150,581.00	19.15%
Bread for the World Inc	PDR II Inc	8	Closing	\$150,487.00	-\$18,379.00	\$0.00	-12.21%
Breast Cancer Charities of America Inc	Associated Community Services Inc	8	Interim	\$4,543,553.56	\$2,044,598.99	\$0.00	45.00%
Breast Cancer Funds for Research Inc	Mure Associates Inc	2	Interim	\$72,333.00	\$14,466.60	\$0.00	20.00%
Breast Cancer Relief Foundation	Bee LC	8	Closing	\$45,649.00	\$700.00	\$0.00	1.53%
Breast Cancer Society Inc	Associated Community Services Inc	8	Interim	\$11,654,924.22	\$5,244,681.67	\$0.00	45.00%
Breast Cancer Survivors Foundation Inc	Campaign Center Inc (The)	8	Interim	\$34,959.00	\$3,495.90	\$0.00	10.00%
Breast Cancer Survivors Foundation Inc	Menacola Marketing Inc	8	Interim	\$86,326.23	\$8,632.62	\$14,067.77	10.00%
Brooklyn Botanic Garden Corporation	SD&A Teleservices Inc	1	Closing	\$28,850.00	-\$2,745.00	\$19,105.00	-9.51%
Brooklyn College Foundation Inc	RuffaloCODY LLC	1	Closing	\$131,871.61	-\$5,717.39	\$0.00	-4.34%
Brooklyn Institute of Arts and Sciences	DCM Inc	1	Closing	\$10,750.00	-\$10,941.52	\$0.00	-101.78%
Broome County Humane Society and Relief Association	Community Advertising Inc	5	Interim	\$25,430.00	\$7,629.00	\$0.00	30.00%
Broome County Sheriff's Law Enforcement Officers Association	Northeastern Advertising (Morgan, William J)	5	Closing	\$31,997.50	\$15,998.75	\$0.00	50.00%

TABLE 1: CHARITABLE ORGANIZATIONS - ALPHABETICAL ORDER

CHARITABLE ORGANIZATION	PROFESSIONAL FUND RAISER	GEO. AREA		GROSS RECEIPTS	NET TO CHARITY	UNCOL- LECTED PLEDGES	% TO CHAR- ITY
Buffalo Philharmonic Orchestra Society Inc	Bennett Direct Inc	7	Closing	\$438,000.00	\$293,500.00	\$0.00	67.01%
Buffalo Police Benevolent Association Inc	Campaign Headquarters Inc	7	Closing	\$136,735.50	\$42,388.00	\$0.00	31.00%
Buffalo Police Benevolent Association Inc	Campaign Headquarters Inc	7	Closing	\$47,881.50	\$9,576.30	\$0.00	20.00%
Cancer Fund of America Inc	Associated Community Services Inc	8	Interim	\$2,637,464.18	\$527,492.84	\$0.00	20.00%
Cancer Fund of America Inc	Bee LC	8	Closing	\$119,179.00	\$45,705.00	\$57,566.00	38.35%
Cancer Fund of America Inc	Corporations for Character LC	8	Interim	\$542,225.49	\$92,336.02	\$0.00	17.03%
Cancer Fund of America Inc	Insight Teleservices Inc	8	Closing	\$803,300.95	\$112,462.13	\$1,569,964.00	14.00%
Cancer Fund of America Inc	Menacola Marketing Inc	8	Interim	\$46,952.48	\$4,695.25	\$4,780.52	10.00%
Cancer Survivors' Fund	Midwest Publishing-DN Inc	8	Interim	\$1,093,608.00	\$109,361.00	\$0.00	10.00%
Captain William Dale O'Brien Detachment Marine Corps League	Capital District Callers Inc	4	Interim	\$20,644.00	\$10,322.00	\$0.00	50.00%
Care Net	Strategic Direct Marketing	8	Interim	\$124,965.01	\$37,075.31	\$43,745.49	29.67%
Caring For Our Children Foundation	Crown Management Systems LLC	8	Interim	\$23,576.50	\$3,772.24	\$0.00	16.00%
Caring For Our Children Foundation	Midwest Publishing-DN Inc	8	Closing	\$436,004.00	\$43,600.00	\$0.00	10.00%
Carnegie Hall Society Inc	SD&A Teleservices Inc	1	Closing	\$1,231,717.20	\$1,007,174.68	\$107,636.00	81.77%
Cattaraugus County Sheriff's Employees' Benevolent Association	Community Advertising Inc	7	Interim	\$68,355.00	\$23,924.25	\$0.00	35.00%
Cayuga Club Police Benevolent Association Inc	Spotlight Music Productions Inc	7	Interim	\$51,854.00	\$15,571.00	\$0.00	30.03%
Center For Cancer Research Funding Inc	Menacola Marketing Inc	8	Interim	\$30,638.65	\$3,063.87	\$4,594.35	10.00%
Center for Reproductive Rights Inc	Public Interest Communications Inc	1	Closing	\$18,472.50	-\$24,573.50	\$11,594.50	-133.03%

TABLE 1: CHARITABLE ORGANIZATIONS - ALPHABETICAL ORDER

CHARITABLE ORGANIZATION	PROFESSIONAL FUND RAISER	GEO.		GROSS RECEIPTS	NET TO CHARITY	UNCOL- LECTED PLEDGES	% TO CHAR- ITY
Center for Victims of Torture	PDR II Inc	8	Closing	\$16,645.00	\$3,077.00	\$0.00	18.49%
Cheektowaga Police Captains and Lieutenants Association Inc	Civic Partners Inc	7	Interim	\$47,214.00	\$14,164.20	\$0.00	30.00%
Chemung County Corrections Officers Local #3978	Northeastern Advertising (Morgan, William J)	6	Closing	\$16,855.00	\$6,742.00	\$0.00	40.00%
Chemung County Deputy Sheriff's Association	Community Advertising Inc	6	Interim	\$68,685.00	\$28,847.70	\$0.00	42.00%
Chemung County Emergency Protective Inc	Northeastern Advertising (Morgan, William J)	6	Closing	\$4,220.00	\$1,477.00	\$0.00	35.00%
Chenango County Law Enforcement Association	Community Advertising Inc	5	Interim	\$45,090.00	\$15,781.50	\$0.00	35.00%
ChildFund International USA	InfoCision Inc	8	Closing	\$3,504,661.00	\$3,197,521.63	\$0.00	91.24%
Children with Hair Loss Inc	Associated Community Services Inc	8	Interim	\$1,363,889.61	\$238,676.49	\$0.00	17.50%
Children's Cancer Fund of America	Associated Community Services Inc	8	Interim	\$4,728,963.54	\$945,792.72	\$0.00	20.00%
Children's Cancer Fund of America	Associated Community Services Inc	8	Closing	\$1,608,669.19	\$319,337.44	\$0.00	19.85%
Children's Cancer Recovery Foundation	Associated Community Services Inc	8	Interim	\$1,347,311.61	\$606,290.14	\$0.00	45.00%
Children's Cancer Recovery Foundation	Contract Communications Inc	8	Interim	\$867,623.00	\$151,834.00	\$64,400.00	17.50%
Children's Cancer Research Fund	Strategic Direct Marketing	8	Interim	\$31,078.00	-\$19,855.00	\$33,952.00	-63.89%
Children's Charity Fund Inc	Safety Publications Inc	8	Closing	\$235,274.04	\$41,172.96	\$108,588.02	17.50%
Children's Wish Foundation International Inc	Heritage Company Inc (The)	8	Interim	\$5,933,212.55	\$1,963,858.61	\$2,162,569.00	33.10%
Christian Advocates Serving Evangelism Inc	Donor Care Center Inc	8	Closing	\$886,068.53	\$671,179.99	\$886,813.80	75.75%
Christian Advocates Serving Evangelism Inc	InfoCision Inc	8	Closing	\$5,340,457.00	\$2,743,421.93	\$0.00	51.37%
Christian Advocates Serving Evangelism Inc	MDS Communications Corporation	8	Closing	\$863,522.00	\$25,522.00	\$876,100.00	2.96%

TABLE 1: CHARITABLE ORGANIZATIONS - ALPHABETICAL ORDER

CHARITABLE ORGANIZATION	PROFESSIONAL FUND RAISER	GEO. AREA	RE- PORT TYPE	GROSS RECEIPTS	NET TO CHARITY	UNCOL- LECTED PLEDGES	% TO CHAR- ITY
Christian Appalachian Project Inc	Public Interest Communications Inc	8	Closing	\$2,638,485.11	\$2,361,900.36	\$0.00	89.52%
Christian Relief Services Inc	Strategic Direct Marketing	8	Interim	\$15,843.00	-\$16,340.00	\$11,009.00	-103.14%
Christopher Reeve Foundation, a New Jersey Nonprofit Corporation	Public Interest Communications Inc	8	Closing	\$300.00	-\$3,655.64	\$10.00	-1218.55%
Cicero Police Benevolent Association Inc	Guaranteed Integrity Inc	5	Closing	\$41,164.00	\$11,525.92	\$0.00	28.00%
Circle of Friends for American Veterans	Associated Community Services Inc	8	Interim	\$121,980.11	\$54,891.05	\$0.00	45.00%
Citizens United	InfoCision Inc	8	Closing	\$6,154,784.92	\$758,529.52	\$0.00	12.32%
Citizens United	InfoCision Inc	8	Closing	\$3,588,824.16	\$557,304.00	\$0.00	15.53%
City of Poughkeepsie Police Benevolent Association	Tan Productions Inc	3	Closing	\$6,625.00	\$3,312.50	\$0.00	50.00%
Civil War Preservation Trust	Public Interest Communications Inc	8	Closing	\$35,897.74	\$1,053.09	\$23,131.41	2.93%
Coalition Against Breast Cancer Inc	Campaign Center Inc (The)	2	Closing	\$96,209.00	\$13,324.00	\$0.00	13.85%
Coalition Against Breast Cancer Inc	Crown Management Systems LLC	2	Closing	\$23,496.56	\$4,699.31	\$0.00	20.00%
Cohoes Police Officers Union Inc	Nordel Publishing Inc	4	Interim	\$12,210.00	\$6,105.00	\$0.00	50.00%
Colonial Williamsburg Foundation	Donor Services Group LLC	8	Interim	\$434,714.00	\$223,446.00	\$228,594.00	51.40%
Colonie Police Benevolent Association Inc	Nordel Publishing Inc	4	Interim	\$149,716.00	\$64,603.40	\$0.00	43.15%
Committee for Missing Children Inc	Midwest Publishing-DN Inc	8	Interim	\$453,520.00	\$61,225.00	\$0.00	13.50%
Common Cause	Public Interest Communications Inc	8	Closing	\$108,474.00	-\$12,034.00	\$171,078.16	-11.09%
Concerned Women for America	Donor Care Center Inc	8	Closing	\$101,537.67	\$12,257.70	\$67,634.00	12.07%
Concerned Women for America	InfoCision Inc	8	Closing	\$1,907,566.00	\$935,619.24	\$0.00	49.05%

TABLE 1: CHARITABLE ORGANIZATIONS - ALPHABETICAL ORDER

CHARITABLE ORGANIZATION	PROFESSIONAL FUND RAISER	GEO. AREA	RE- PORT TYPE	GROSS RECEIPTS	NET TO CHARITY	UNCOL- LECTED PLEDGES	% TO CHAR- ITY
Concerned Women for America	MDS Communications Corporation	8	Interim	\$132,765.00	\$15,156.00	\$83.600.00	11.42%
Concerned Women for America Legislative Action	INDS Communications Corporation		mem	ψ13 <b>2</b> ,7 03.00	ψ13,130.00	ψου,σσοίσο	11.1270
Committee	Donor Care Center Inc	8	Closing	\$152,018.80	-\$173,260.62	\$254,645.00	-113.97%
Concerned Women for America Legislative Action				. ,	. ,	· ,	
Committee	InfoCision Inc	8	Closing	\$125,909.76	\$0.00	\$0.00	0.00%
Consumers Union of United States Inc	Donor Services Group LLC	3	Interim	\$328,155.00	\$170,492.57	\$21,393.00	51.95%
Cooperative for Assistance and Relief Everywhere Inc	Donor Services Group LLC	8	Closing	\$383,468.00	\$72,368.86	\$173,548.00	18.87%
Cooperative for Assistance and Relief Everywhere Inc	MDS Communications Corporation	8	Closing	\$1,848,809.00	\$987,371.00	\$704,603.00	53.41%
Cornerstone Soup Kitchen & Food Pantry Inc	Capital District Callers Inc	4	Interim	\$150,715.00	\$75,357.50	\$0.00	50.00%
Correction Officers Benevolent Association of Rockland County Inc	National Benefit Company	3	Closing	\$59,624.00	\$20,868.40	\$0.00	35.00%
Crohn's & Colitis Foundation of America Inc	InfoCision Inc	1	Closing	\$87,738.00	\$50,987.59	\$0.00	58.11%
Cross International Inc	Donor Care Center Inc	8	Closing	\$91,786.65	-\$4,292.81	\$55,283.50	-4.68%
Croton Police Association Inc	Community Services Inc	3	Closing	\$46,822.00	\$19,665.24	\$0.00	42.00%
Crystal City Police Benevolent Association Inc	Community Advertising Inc	6	Interim	\$48,390.00	\$18,388.20	\$0.00	38.00%
Cyprus Temple of the A A O N M S of Albany New York	Civic Partners Inc	4	Closing	\$14,150.00	\$3,538.00	\$0.00	25.00%
Defeat Diabetes Foundation Inc	Campaign Center Inc (The)	8	Interim	\$114,633.00	\$17,194.95	\$0.00	15.00%
Defeat Diabetes Foundation Inc	Capital District Callers Inc	8	Interim	\$79,748.00	\$35,886.60	\$0.00	45.00%
Defenders of Wildlife Inc	Public Interest Communications Inc	8	Closing	\$637,926.50	\$181,204.36	\$0.00	28.41%
Defenders of Wildlife Inc	Telefund Inc	8	Closing	\$57,294.51	\$14,129.51	\$26,451.49	24.66%
Department of New York Veterans of Foreign Wars of the United States Inc	Xentel Inc	4	Closing	\$398,149.60	\$59,722.44	\$74,682.00	15.00%

TABLE 1: CHARITABLE ORGANIZATIONS - ALPHABETICAL ORDER

CHARITABLE ORGANIZATION	PROFESSIONAL FUND RAISER	GEO. AREA	RE- PORT TYPE	GROSS RECEIPTS	NET TO CHARITY	UNCOL- LECTED PLEDGES	% TO CHAR- ITY
Depew Police Benevolent Association Inc	Spotlight Music Productions Inc	7	Interim	\$38,833.00	\$11,655.00	\$0.00	30.01%
Deputies Association of the County of Steuben	Community Advertising Inc	6	Interim	\$62,040.00	\$27,918.00	\$0.00	45.00%
Deputy Sheriffs' Association of Niagara County Inc	Campaign Headquarters Inc	7	Closing	\$78,390.50	\$15,678.10	\$0.00	20.00%
Deputy Sheriffs' Association of Niagara County Inc	Campaign Headquarters Inc	7	Closing	\$62,655.50	\$15,663.80	\$0.00	25.00%
Disabled Police and Sheriffs Foundation Inc	Menacola Marketing Inc	8	Interim	\$31,848.51	\$4,777.28	\$6,036.50	15.00%
Doris Day Animal League	Public Interest Communications Inc	8	Closing	\$51,744.00	\$14,141.19	\$10,301.00	27.33%
Ducks Unlimited Inc	Donor Care Center Inc	8	Closing	\$25,009.49	-\$25,932.02	\$76,675.47	-103.69%
Dutchess Community College Foundation Inc	Lester Inc	3	Closing	\$16,403.00	\$6,343.00	\$4,535.00	38.67%
Earthjustice	Donor Services Group LLC	8	Closing	\$85,311.00	\$16,330.52	\$40,485.00	19.14%
Earthjustice	Telefund Inc	8	Closing	\$66,351.54	\$18,153.74	\$14,495.46	27.36%
East End Detachment Marine Corps League Inc	Campaign Center Inc (The)	2	Interim	\$12,785.00	\$1,917.75	\$0.00	15.00%
East Hampton Town Police Benevolent Association	Tan Productions Inc	2	Closing	\$28,980.00	\$14,490.00	\$0.00	50.00%
Eastchester Police Benevolent Association	Division 1 Calling Center Inc	3	Interim	\$20,175.00	\$7,061.25	\$0.00	35.00%
Eastchester Professional Firefighters Local 916	S & M Enterprises Inc	3	Interim	\$27,820.00	\$9,737.00	\$1,100.00	35.00%
Easter Seals Inc	InfoCision Inc	8	Closing	\$1,900,573.39	\$262,203.77	\$0.00	13.80%
Electric City Detachment Marine Corps League	Capital District Callers Inc	4	Interim	\$14,697.00	\$7,348.50	\$0.00	50.00%
Elmira Heights Police Benevolent Association Inc	Community Advertising Inc	6	Interim	\$39,015.00	\$15,606.00	\$0.00	40.00%
Empire State Association of the Deaf Inc	Heritage Company Inc (The)	6	Interim	\$19,975.95	\$6,500.00	\$10,368.05	32.54%

TABLE 1: CHARITABLE ORGANIZATIONS - ALPHABETICAL ORDER

CHARITABLE ORGANIZATION	PROFESSIONAL FUND RAISER	GEO.		GROSS RECEIPTS	NET TO CHARITY	UNCOL- LECTED PLEDGES	% TO CHAR- ITY
Empire State College Foundation Inc	Lester Inc	4	Closing	\$101,357.00	\$50,169.00	\$42,094.00	49.50%
Endicott Police Benevolent Association Inc	Community Advertising Inc	5	Interim	\$35,030.00	\$13,311.40	\$0.00	38.00%
Enlisted Association of the New York National Guard	Heritage Company Inc (The)	4	Interim	\$29,438.00	\$13,977.22	\$0.00	47.48%
Environment America Inc	Gordon and Schwenkmeyer Inc	8	Closing	\$5,780.00	\$725.73	\$4,770.00	12.56%
Environmental Defense Fund Inc	Integral Resources Inc	1	Interim	\$514,597.90	\$76,044.40	\$393,641.50	14.78%
Environmental Defense Fund Inc	Public Interest Communications Inc	1	Closing	\$533,642.00	\$314,880.00	\$0.00	59.01%
Epilepsy Foundation of America	Donor Care Center Inc	8	Closing	\$39,962.00	-\$1,025.00	\$25,552.00	-2.56%
Equal Justice USA Inc	Hudson Bay Company of Illinois Inc	1	Interim	\$3,955.00	-\$3,885.00	\$0.00	-98.23%
Erie County Association of Chiefs of Police Inc	Civic Partners Inc	7	Interim	\$40,756.00	\$15,000.00	\$0.00	36.80%
Erie Mounted Division Inc	Campaign Headquarters Inc	7	Closing	\$19,364.00	\$3,485.52	\$0.00	18.00%
Erie Mounted Division Inc	Campaign Headquarters Inc	7	Closing	\$83,441.00	\$20,860.25	\$0.00	25.00%
Faith and Freedom Coalition Inc	InfoCision Inc	8	Closing	\$1,479,896.08	\$51,349.46	\$0.00	3.47%
Family Research Council Action	InfoCision Inc	8	Closing	\$136,228.97	\$0.00	\$0.00	0.00%
Family Research Council Action	MDS Communications Corporation	8	Interim	\$76,893.00	\$0.00	\$33,731.00	0.00%
Family Research Council Action	MDS Communications Corporation	8	Closing	\$19,795.00	\$0.00	\$5,700.00	0.00%
Family Research Council Inc	MDS Communications Corporation	8	Interim	\$423,250.00	\$14,299.00	\$284,246.00	3.38%
Farm Sanctuary Inc	Public Interest Communications Inc	6	Closing	\$57,494.83	\$8,055.91	\$21,781.67	14.01%
Feed the Children Inc	2Listen LLC	8	Interim	\$338,415.21	-\$266,595.44	\$775,372.09	-78.78%

TABLE 1: CHARITABLE ORGANIZATIONS - ALPHABETICAL ORDER

CHARITABLE ORGANIZATION	PROFESSIONAL FUND RAISER	GEO. AREA		GROSS RECEIPTS	NET TO CHARITY	UNCOL- LECTED PLEDGES	% TO CHAR- ITY
Feeding America	MDS Communications Corporation	8	Interim	\$70,953.00	\$43,120.00	\$33,175.00	60.77%
Feeding America	Strategic Direct Marketing	8	Interim	\$262,682.00	\$141,106.00	\$102,064.00	53.72%
FINCA International Inc	Public Interest Communications Inc	8	Closing	\$17,515.92	-\$12,315.80	\$0.00	-70.31%
Firefighters Burn Fund Inc	Menacola Marketing Inc	8	Interim	\$83,412.50	\$12,511.88	\$10,199.50	15.00%
Firefighters Burn Fund Inc	Safety Publications Inc	8	Interim	\$305,714.78	\$45,857.22	\$117,582.61	15.00%
Firefighters Burn Fund Inc	Safety Publications Inc	8	Closing	\$34,719.50	\$5,207.93	\$13,353.65	15.00%
Firefighters Charitable Foundation Inc	Community Strategies Inc	2	Closing	\$675.00	\$121.50	\$0.00	18.00%
Firefighters Charitable Foundation Inc	Menacola Marketing Inc	2	Interim	\$223,531.20	\$44,706.24	\$23,210.50	20.00%
Firefighters Charitable Foundation Inc	Midwest Publishing-DN Inc	2	Interim	\$812,349.00	\$105,605.00	\$0.00	13.00%
Firefighters Support Foundation Inc	Menacola Marketing Inc	8	Interim	\$131,666.60	\$19,749.99	\$23,639.41	15.00%
Firefighters Support Services Inc	Associated Community Services Inc	8	Interim	\$1,914,654.17	\$861,594.33	\$0.00	45.00%
Food and Water Watch	Hudson Bay Company of Illinois Inc	8	Interim	\$13,793.32	\$3,236.13	\$2,495.00	23.46%
Food Bank for New York City	Harris Direct	1	Interim	\$12,944.00	-\$2,375.28	\$12,838.00	-18.35%
Food for the Hungry Inc	Strategic Direct Marketing	8	Interim	\$215,538.68	\$53,527.48	\$173,087.30	24.83%
Food for the Poor Inc	Strategic Direct Marketing	8	Interim	\$58,924.00	\$0.00	\$67,539.00	0.00%
Food Pantries for the Capital District Inc	Capital District Callers Inc	4	Interim	\$333,838.00	\$200,302.80	\$0.00	60.00%
Foundation Fighting Blindness Inc	Directline Technologies Inc	8	Closing	\$40,848.00	\$3,498.00	\$15,205.00	8.56%
Foundation Fighting Blindness Inc	Donor Services Group LLC	8	Closing	\$29,952.00	-\$2,010.92	\$21,153.00	-6.71%

TABLE 1: CHARITABLE ORGANIZATIONS - ALPHABETICAL ORDER

CHARITABLE ORGANIZATION	PROFESSIONAL FUND RAISER	GEO. POF		NET TO CHARITY	UNCOL- LECTED PLEDGES	% TO CHAR- ITY
Foundation for a Christian Civilization Inc	Donor Care Center Inc	8 Closi		-\$45,312.31	\$86,710.00	-32.80%
Foundation for AIDS Research	Public Interest Communications Inc	1 Closi	ng \$39,499.00	-\$14,162.11	\$24,453.00	-35.85%
Foundation for AIDS Research	Telefund Inc	1 Closi	ng \$126,918.00	\$51,877.43	\$43,082.00	40.87%
Foundation for American Veterans Inc	Associated Community Services Inc	8 Interi	m \$7,015,231.34	\$3,156,853.96	\$0.00	45.00%
Foundation for National Progress	Telefund Inc	8 Closi	ng \$100,700.00	\$12,962.00	\$65,981.00	12.87%
Fraternal Order of Police Empire State Lodge Inc	Corporations for Character LC	2 Interi	m \$257,176.47	\$69,437.65	\$1,663,405.26	27.00%
FreedomWorks Inc	Donor Care Center Inc	8 Closi	ng \$42,183.36	\$27,462.83	\$39,708.20	65.10%
Friends of the High Line Inc	DCM Inc	1 Closi	ng \$18,195.00	\$13,695.00	\$0.00	75.27%
Fulton Police Benevolent Association	Sound Exchange (The) (Hurd, James H)	5 Closi	ng \$15,667.00	\$5,796.79	\$0.00	37.00%
Fund for the Aged Inc	Siegel Marketing Group Inc	1 Closi	ng \$938.00	-\$1,686.95	\$605.00	-179.85%
Galapagos Conservancy	Telefund Inc	8 Closi	ng \$60,435.00	\$31,054.00	\$7,404.00	51.38%
Gay & Lesbian Alliance Against Defamation Inc	Aria Communications Corporation	8 Closi	ng \$12,048.00	\$4,500.00	\$7,362.00	37.35%
Gay & Lesbian Alliance Against Defamation Inc	SD&A Teleservices Inc	8 Closi	ng \$101,883.00	\$46,647.00	\$0.00	45.78%
Glen Cove City Police Benevolent Association Inc	Tan Productions Inc	2 Closi	ng \$39,940.00	\$19,970.00	\$0.00	50.00%
Glens Falls Police Benevolent Association	Civic Partners Inc	4 Interi	m \$24,375.00	\$6,500.00	\$0.00	26.67%
GLSEN Inc	Telefund Inc	1 Closi	ng \$40,901.04	\$13,454.35	\$14,633.96	32.89%
Government Accountability Project Inc	Hudson Bay Company of Illinois Inc	8 Interi	m \$82,101.00	\$27,302.40	\$0.00	33.25%
Greece Police Gold Badge Club	Stage Door Music Productions Inc	6 Interi	m \$26,371.50	\$6,592.87	\$0.00	25.00%

TABLE 1: CHARITABLE ORGANIZATIONS - ALPHABETICAL ORDER

CHARITABLE ORGANIZATION	PROFESSIONAL FUND RAISER	GEO. AREA	RE- PORT TYPE	GROSS RECEIPTS	NET TO CHARITY	UNCOL- LECTED PLEDGES	% TO CHAR- ITY
Greece Police Gold Badge Club	Stage Door Music Productions Inc	6	Closing	\$6,937.00	\$2,029.25	\$0.00	29.25%
Green America	Donor Services Group LLC	8	Closing	\$99,197.00	\$23,313.10	\$1,649.00	23.50%
Greenburgh Uniformed Firefighters Association Inc	S & M Enterprises Inc	3	Interim	\$38,250.00	\$11,857.50	\$2,100.00	31.00%
Greenpeace Inc	Public Interest Communications Inc	8	Closing	\$153,426.29	\$31,069.00	\$194,938.93	20.25%
Haverstraw Police Athletic League Inc	Stage Door Music Productions Inc	3	Closing	\$35,838.00	\$11,206.52	\$0.00	31.27%
Heart Support of America Inc	Bee LC	8	Interim	\$234,214.00	\$29,593.00	\$110,417.00	12.64%
Heifer Project International Inc	Donor Services Group LLC	8	Closing	\$861,070.00	\$515,339.80	\$141,732.00	59.85%
Heritage Foundation Inc (DC)	GiveRight Inc	8	Closing	\$7,162,060.00	\$5,292,293.08	\$1,335,701.00	73.89%
Historic Hudson Valley	ComNet Marketing Group Inc	3	Interim	\$5,800.00	-\$1,951.05	\$3,322.50	-33.64%
Holt International Children's Services Inc	MDS Communications Corporation	8	Interim	\$56,385.00	\$25,113.00	\$39,362.00	44.54%
HonestReporting.com Inc	Green Point Call Center Services Inc	8	Closing	\$11,625.00	\$8,700.00	\$0.00	74.84%
Horseheads Police Benevolent Association Inc	Community Advertising Inc	6	Interim	\$66,295.00	\$29,832.75	\$0.00	45.00%
Horseheads Police Benevolent Association Inc	Community Advertising Inc	6	Interim	\$66,770.00	\$30,046.50	\$0.00	45.00%
Human Rights Campaign Inc	Donor Services Group LLC	8	Closing	\$700,497.00	\$316,065.88	\$346,889.00	45.12%
Human Rights Campaign Inc	Telefund Inc	8	Closing	\$518,193.13	-\$141,097.38	\$508,547.87	-27.23%
Humane Society of the United States Inc	Donor Services Group LLC	8	Closing	\$1,084,515.00	\$175,765.45	\$2,037,137.00	16.21%
Humane Society of the United States Inc	Public Interest Communications Inc	8	Closing	\$40,025.00	-\$13,716.00	\$0.00	-34.27%
Humane Society of the United States Inc	USA 800 Inc	8	Closing	\$55,812.85	\$36,314.90	\$0.00	65.07%

TABLE 1: CHARITABLE ORGANIZATIONS - ALPHABETICAL ORDER

CHARITABLE ORGANIZATION	PROFESSIONAL FUND RAISER	GEO. AREA	RE- PORT TYPE	GROSS RECEIPTS	NET TO CHARITY	UNCOL- LECTED PLEDGES	% TO CHAR- ITY
Hunger Action Network of New York State	Capital District Callers Inc	4	Interim	\$149,038.00	\$81,970.90	\$0.00	55.00%
Huntington Long Island Detachment Marine Corps League	Campaign Center Inc (The)	2	Interim	\$18,532.00	\$3,706.40	\$0.00	20.00%
International Campaign for Tibet	Public Interest Communications Inc	8	Closing	\$30,302.00	\$11,844.45	\$0.00	39.09%
International Fellowship of Christians and Jews Inc	InfoCision Inc	8	Closing	\$1,151,792.46	\$178,615.07	\$0.00	15.51%
International Rescue Committee Inc	Donor Services Group LLC	1	Closing	\$115,115.00	-\$9,594.38	\$86,518.00	-8.33%
International Rescue Committee Inc	Public Interest Communications Inc	1	Closing	\$6,588.00	-\$10,246.61	\$0.00	-155.53%
International Rescue Committee Inc	Telefund Inc	1	Closing	\$112,003.90	-\$9,365.58	\$78,974.10	-8.36%
Ithaca Police Benevolent Association	Community Advertising Inc	5	Interim	\$45,615.00	\$18,246.00	\$0.00	40.00%
Jane Goodall Institute for Wildlife Research, Education and Conservation	Donor Services Group LLC	8	Closing	\$6,019.00	\$1,831.92	\$9,311.00	30.44%
Jane Goodall Institute for Wildlife Research, Education and Conservation	Gordon and Schwenkmeyer Inc	8	Closing	\$24,065.00	\$2,361.06	\$30,890.00	9.81%
Jane Goodall Institute for Wildlife Research, Education and Conservation	Public Interest Communications Inc	8	Closing	\$113,131.50	\$46,486.26	\$66,445.00	41.09%
Jane Goodall Institute for Wildlife Research, Education and Conservation	Your Voice Media Inc	8	Interim	\$136,375.00	\$65,579.00	\$0.00	48.09%
Jazz at Lincoln Center Inc	DCM Inc	1	Closing	\$45,130.00	\$13,555.92	\$0.00	30.04%
Jazz at Lincoln Center Inc	DCM Inc	1	Closing	\$189,955.90	\$105,704.04	\$0.00	55.65%
Jewish National Fund (Keren Kayemeth LeIsrael) Inc	Green Point Call Center Services Inc	1	Closing	\$476,108.00	\$373,730.00	\$0.00	78.50%
Judicial Watch Inc	MDS Communications Corporation	8	Interim	\$280,116.00	\$125.00	\$206,748.00	0.04%
Kappa Alpha Theta Foundation	Aria Communications Corporation	8	Closing	\$245,598.30	\$134,111.02	\$42,166.48	54.61%
Kappa Kappa Gamma Foundation	Aria Communications Corporation	8	Closing	\$50,366.00	\$32,512.18	\$0.00	64.55%

TABLE 1: CHARITABLE ORGANIZATIONS - ALPHABETICAL ORDER

		GEO. RE-		NET TO	UNCOL- LECTED	% TO CHAR-
CHARITABLE ORGANIZATION	PROFESSIONAL FUND RAISER	AREA TYPE	GROSS RECEIPTS	CHARITY	PLEDGES	ITY
Kappa Kappa Gamma Foundation	Aria Communications Corporation	8 Closing	\$34,946.00	\$17,378.31	\$2,915.00	49.73%
Kids Wish Network Inc	JAK Productions Inc	8 Interim	\$1,894,144.08	\$223,301.32	\$0.00	11.79%
Lake City Police Club	Sound Exchange (The) (Hurd, James H)	5 Closing	\$28,850.00	\$10,674.50	\$0.00	37.00%
Lake Mohegan Professional Fire Fighters Association Inc	S & M Enterprises Inc	3 Closing	\$23,750.00	\$8,222.50	\$1,120.00	34.62%
Lambda Legal Defense & Education Fund Inc	Public Interest Communications Inc	1 Interim	\$29,641.34	\$8,380.44	\$58,082.12	28.27%
Law Enforcement Education Program	Associated Community Services Inc	8 Interim	\$1,508,898.38	\$679,004.22	\$0.00	45.00%
League of Conservation Voters Inc	Gordon and Schwenkmeyer Inc	8 Interim	\$88,796.00	\$9,462.41	\$37,379.50	10.66%
League of Conservation Voters Inc	Integral Resources Inc	8 Interim	\$586,707.79	\$0.00	\$465,353.17	0.00%
League of Conservation Voters Inc	Public Interest Communications Inc	8 Closing	\$52,244.11	\$4,476.21	\$0.00	8.57%
League of Conservation Voters Inc	SD&A Teleservices Inc	8 Closing	\$74,674.00	\$28,272.55	\$0.00	37.86%
League of Conservation Voters Inc	Telefund Inc	8 Closing	\$77,585.25	-\$8,785.53	\$0.00	-11.32%
League of Conservation Voters Inc	Your Voice Media Inc	8 Interim	\$34,486.00	\$21,158.00	\$0.00	61.35%
League of Conservation Voters Inc	Your Voice Media Inc	8 Closing	\$30,823.00	\$11,017.50	\$0.00	35.74%
League of Women Voters of the United States	Donor Services Group LLC	8 Closing	\$114,397.00	\$61,715.82	\$27,927.00	53.95%
League of Women Voters of the United States	Gordon and Schwenkmeyer Inc	8 Interim	\$70,638.00	\$26,607.46	\$25,554.00	37.67%
League of Women Voters of the United States	Public Interest Communications Inc	8 Closing	\$60,636.00	\$4,369.63	\$0.00	7.21%
Leukemia and Lymphoma Society Inc	Haines & Company Inc	3 Closing	\$809,948.00	\$393,315.00	\$0.00	48.56%
Leukemia and Lymphoma Society Inc	InfoCision Inc	3 Interim	\$795,511.09	\$358,881.15	\$0.00	45.11%

TABLE 1: CHARITABLE ORGANIZATIONS - ALPHABETICAL ORDER

CHARITABLE ORGANIZATION	PROFESSIONAL FUND RAISER	GEO. AREA	RE- PORT TYPE	GROSS RECEIPTS	NET TO CHARITY	UNCOL- LECTED PLEDGES	% TO CHAR- ITY
Leukemia and Lymphoma Society Inc	InfoCision Inc	3	Closing	\$507,898.60	\$443,325.04	\$0.00	87.29%
Life Issues Institute Inc	MDS Communications Corporation	8	Interim	\$36,927.00	\$19,804.00	\$8,820.00	53.63%
Lincoln Center for the Performing Arts Inc	SD&A Teleservices Inc	1	Closing	\$1,428.50	\$971.38	\$0.00	68.00%
Little Shelter Animal Adoption Center Inc	Public Interest Communications Inc	2	Closing	\$12,830.00	\$1,614.25	\$0.00	12.58%
Long Island Coalition for Life Educational Trust Fund	Confluent Impact Communications LLC	2	Closing	\$12,816.00	\$8,626.00	\$3,223.00	67.31%
Long Island Pythian Council	Leal Associates Inc	2	Closing	\$43,226.00	\$19,363.00	\$0.00	44.79%
Long Island Responds	Mure Associates Inc	2	Interim	\$162,024.42	\$32,404.89	\$0.00	20.00%
Long Island State Park Police Benevolent Association Inc	Campaign Center Inc (The)	2	Interim	\$136,540.08	\$27,308.02	\$0.00	20.00%
Longwood Gardens Inc	ComNet Marketing Group Inc	8	Interim	\$141,740.00	\$87,744.07	\$0.00	61.90%
Lynbrook Police Benevolent Association Inc	Island Marketing Consultants Inc	2	Closing	\$24,911.00	\$7,473.30	\$0.00	30.00%
Make It Right Foundation	Harris Connect LLC	8	Closing	\$55,373.50	-\$140,562.98	\$0.00	-253.85%
Manor Park Seniors Ltd	Campaign Center Inc (The)	2	Interim	\$18,335.00	\$3,667.00	\$0.00	20.00%
March of Dimes Foundation	Haines & Company Inc	3	Closing	\$694,535.00	\$392,707.00	\$0.00	56.54%
March of Dimes Foundation	InfoCision Inc	3	Closing	\$1,682,035.49	\$420,369.39	\$0.00	24.99%
Maritime Aquarium of Norwalk Inc	ComNet Marketing Group Inc	8	Closing	\$24,290.00	\$7,844.30	\$0.00	32.29%
Medecins Sans Frontieres USA Inc	Donor Services Group LLC	1	Closing	\$316,308.00	\$184,155.44	\$221,575.00	58.22%
Medecins Sans Frontieres USA Inc	Harris Direct	1	Interim	\$1,559,070.00	\$745,110.25	\$55,581.00	47.79%
Media Research Center Inc	GiveRight Inc	8	Closing	\$9,214.00	-\$1,757.33	\$13,737.00	-19.07%

TABLE 1: CHARITABLE ORGANIZATIONS - ALPHABETICAL ORDER

CHARITABLE ORGANIZATION	PROFESSIONAL FUND RAISER	GEO. AREA	RE- PORT TYPE	GROSS RECEIPTS	NET TO CHARITY	UNCOL- LECTED PLEDGES	% TO CHAR- ITY
Media Shrine Temple	George Carden Circus International Inc	5	Closing	\$70,097.30	\$6,500.00	\$2,640.00	9.27%
MedicAlert Foundation United States Inc	Directline Technologies Inc	8	Closing	\$166,551.00	\$67,732.00	\$36,963.00	40.67%
MedicAlert Foundation United States Inc	Directline Technologies Inc	8	Closing	\$244,070.00	\$121,670.00	\$34,763.00	49.85%
Memorial Sloan-Kettering Cancer Center	Donor Services Group LLC	1	Closing	\$721,706.00	\$300,237.30	\$173,809.00	41.60%
Mercy Corps	Donor Services Group LLC	8	Closing	\$493,179.00	\$198,579.92	\$225,881.00	40.27%
Mercy Corps	MDS Communications Corporation	8	Interim	\$432,240.00	\$246,877.00	\$161,844.00	57.12%
Middletown NY Police Benevolent Association	National Benefit Company	3	Interim	\$44,571.00	\$15,006.00	\$0.00	33.67%
Miracle Flights for Kids	Tele-Response Center Inc	8	Closing	\$452,329.62	\$261,350.33	\$0.00	57.78%
Monticello Policemen's Benevolent Association Inc	National Benefit Company	3	Closing	\$35,721.00	\$10,716.30	\$0.00	30.00%
Mothers Against Drunk Driving	DialAmerica Marketing Inc	8	Interim	\$640,954.96	\$148,251.44	\$414,286.04	23.13%
Mothers Against Drunk Driving	Heritage Company Inc (The)	8	Interim	\$2,528,785.54	\$894,755.18	\$1,292,127.48	35.38%
Mothers Against Drunk Driving	Heritage Company Inc (The)	8	Interim	\$363,390.50	\$101,049.25	\$134,630.50	27.81%
Mountain Lake Public Telecommunications Council Inc	ComNet Marketing Group Inc	4	Interim	\$24,328.23	\$21,172.11	\$0.00	87.03%
Multiple Sclerosis Association of America Inc	Heritage Company Inc (The)	8	Interim	\$1,894,500.00	\$1,187,502.27	\$0.00	62.68%
Multiple Sclerosis Association of America Inc	Strategic Direct Marketing	8	Closing	\$388,273.00	\$128,109.00	\$127,653.00	32.99%
Museum of Science	ComNet Marketing Group Inc	8	Interim	\$26,146.00	\$8,755.81	\$0.00	33.49%
NARAL Pro-Choice America	Donor Services Group LLC	8	Closing	\$214,501.00	\$119,309.73	\$41,624.00	55.62%
NARAL Pro-Choice America	Gordon and Schwenkmeyer Inc	8	Closing	\$191,578.00	\$22,855.78	\$86,077.00	11.93%

TABLE 1: CHARITABLE ORGANIZATIONS - ALPHABETICAL ORDER

CHARITABLE ORGANIZATION	PROFESSIONAL FUND RAISER	GEO.		GROSS RECEIPTS	NET TO CHARITY	UNCOL- LECTED PLEDGES	% TO CHAR- ITY
NARAL Pro-Choice America	Harris Direct	8	Interim	\$237,193.00	\$52,111.10	\$95,337.00	21.97%
NARAL Pro-Choice America	PDR II Inc	8	Closing	\$104,348.00	\$69,518.00	\$0.00	66.62%
NARAL Pro-Choice America	Public Interest Communications Inc	8	Closing	\$271,082.00	\$84,446.01	\$141,868.50	31.15%
NARAL Pro-Choice America	SD&A Teleservices Inc	8	Closing	\$32,112.00	-\$517.65	\$0.00	-1.61%
NARAL Pro-Choice America	Telefund Inc	8	Closing	\$171,454.15	\$72,156.75	\$73,442.85	42.09%
NARAL Pro-Choice America	Your Voice Media Inc	8	Interim	\$96,115.00	\$39,395.50	\$0.00	40.99%
Nassau County Council Veterans of Foreign Wars of the United States Inc	Campaign Center Inc (The)	2	Interim	\$124,631.00	\$24,926.20	\$0.00	20.00%
Nassau County Deputy Sheriffs Benevolent Association Inc	Tan Productions Inc	2	Interim	\$20,870.00	\$6,261.00	\$0.00	30.00%
Nassau County Detectives Law Enforcement Night Committee	Island Marketing Consultants Inc	2	Closing	\$145,857.00	\$36,464.25	\$0.00	25.00%
Nassau Police Conference Inc	Island Marketing Consultants Inc	2	Closing	\$331,222.00	\$90,000.00	\$0.00	27.17%
National Arbor Day Foundation	Hudson Bay Company of Illinois Inc	8	Closing	\$205.00	-\$645.24	\$0.00	-314.75%
National Association for the Advancement of Colored People	Aria Communications Corporation	8	Closing	\$6,849.00	\$3,000.49	\$0.00	43.81%
National Association for the Advancement of Colored People	Telefund Inc	8	Closing	\$262,072.00	\$46,372.85	\$207,462.00	17.69%
National Audubon Society Inc	Donor Services Group LLC	1	Closing	\$165,402.00	\$4,191.46	\$65,626.00	2.53%
National Breast Cancer Coalition	Telefund Inc	8	Closing	\$25,037.00	\$3,975.04	\$9,355.04	15.88%
National Cancer Coalition Inc	Bee LC	8	Interim	\$164,777.00	\$60,290.00	\$51,482.00	36.59%
National Caregiving Foundation	Heritage Company Inc (The)	8	Interim	\$534,776.37	\$106,955.27	\$368,019.96	20.00%
National Children Leukemia Foundation Inc	Associated Community Services Inc	1	Interim	\$976,961.00	\$488,480.47	\$0.00	50.00%

TABLE 1: CHARITABLE ORGANIZATIONS - ALPHABETICAL ORDER

CHARITABLE ORGANIZATION	PROFESSIONAL FUND RAISER	GEO.		GROSS RECEIPTS	NET TO CHARITY	UNCOL- LECTED PLEDGES	% TO CHAR- ITY
National Children Leukemia Foundation Inc	Insight Teleservices Inc	1	Interim	\$1,583,223.79	\$237,483.57	\$326,842.92	15.00%
National Children's Cancer Society Inc	Heritage Company Inc (The)	8	Interim	\$2,643,834.17	\$1,096,201.76	\$1,268,235.00	41.46%
National Federation of the Blind of New York State Inc	Capital District Callers Inc	1	Interim	\$121,735.00	\$38,955.20	\$0.00	32.00%
National Foundation for Cancer Research Inc	InfoCision Inc	8	Closing	\$80,206.39	\$26,742.26	\$0.00	33.34%
National Multiple Sclerosis Society	InfoCision Inc	1	Closing	\$259,040.00	\$150,425.75	\$0.00	58.07%
National Museum of Women in the Arts Inc	PDR II Inc	8	Closing	\$48,149.00	\$23,319.00	\$0.00	48.43%
National Narcotic Officers' Associations Coalition	Midwest Publishing-DN Inc	8	Closing	\$260,899.00	\$39,135.00	\$0.00	15.00%
National Organization for Women Inc	Telefund Inc	8	Closing	\$383,583.38	\$126,777.35	\$141,262.62	33.05%
National Organization for Women-New York State Inc	Gordon and Schwenkmeyer Inc	4	Interim	\$134,362.00	\$65,372.30	\$31,538.00	48.65%
National Parks Conservation Association	Donor Services Group LLC	8	Closing	\$415,990.00	-\$69,579.26	\$300,181.00	-16.73%
National Parks Conservation Association	Public Interest Communications Inc	8	Closing	\$1,925.00	-\$5,410.71	\$0.00	-281.08%
National Police Defense Foundation Inc	Menacola Marketing Inc	8	Closing	\$398,844.00	\$59,826.60	\$0.00	15.00%
National Psoriasis Foundation	Harris Connect LLC	8	Closing	\$56,470.00	\$34,161.16	\$55,990.00	60.49%
National Rifle Association of America	InfoCision Inc	8	Closing	\$17,988,751.73	\$7,532,056.89	\$0.00	41.87%
National Right to Life Committee Inc	MDS Communications Corporation	8	Interim	\$619,071.00	\$273,384.00	\$287,163.00	44.16%
National Trust for Historic Preservation in the United States	Donor Services Group LLC	8	Closing	\$164,194.00	\$51,145.79	\$102,775.00	31.15%
National Veterans Services Fund Inc	Bee LC	8	Interim	\$330,527.00	\$35,132.00	\$62,176.00	10.63%
National Vietnam Veterans Foundation Inc	Menacola Marketing Inc	8	Interim	\$58,122.00	\$11,624.40	\$20,123.00	20.00%

TABLE 1: CHARITABLE ORGANIZATIONS - ALPHABETICAL ORDER

CHARITABLE ORGANIZATION	PROFESSIONAL FUND RAISER	GEO. AREA	RE- PORT TYPE	GROSS RECEIPTS	NET TO CHARITY	UNCOL- LECTED PLEDGES	% TO CHAR- ITY
National Vietnam Veterans Foundation Inc	Midwest Publishing-DN Inc	8	Interim	\$910,831.00	\$100,191.00	\$0.00	11.00%
National Wildlife Federation	Donor Services Group LLC	8	Closing	\$185,356.09	-\$329,746.69	\$478,874.91	-177.90%
National World War II Museum Inc	ComNet Marketing Group Inc	8	Closing	\$5,403.00	\$441.56	\$0.00	8.17%
Natural Resources Defense Council Inc	Donor Services Group LLC	1	Closing	\$350,047.20	\$68,989.42	\$167,233.00	19.71%
Natural Resources Defense Council Inc	Telefund Inc	1	Closing	\$667,035.00	-\$149,791.32	\$465,023.00	-22.46%
Nature Conservancy Inc	Donor Services Group LLC	8	Interim	\$1,497,253.14	\$91,833.60	\$761,358.86	6.13%
Navy League of the United States	Harris Connect LLC	8	Closing	\$26,062.97	-\$7,912.89	\$85,133.97	-30.36%
New York AMVETS Inc	Xentel Inc	2	Interim	\$777,162.11	\$77,716.21	\$0.00	10.00%
New York and Presbyterian Hospital	Telecomp Inc	1	Closing	\$646,454.00	\$279,274.37	\$148,572.00	43.20%
New York Botanical Garden	ComNet Marketing Group Inc	1	Interim	\$74,833.00	\$53,684.08	\$0.00	71.74%
New York Cares Inc	Gordon and Schwenkmeyer Inc	1	Interim	\$98,585.00	\$71,453.22	\$2,316.00	72.48%
New York Cares Inc	Gordon and Schwenkmeyer Inc	1	Closing	\$49,015.00	\$35,312.19	\$6,320.00	72.04%
New York City Ballet Inc	SD&A Teleservices Inc	1	Closing	\$609,777.00	\$363,771.35	\$0.00	59.66%
New York City Opera Inc	Artsmarketing Services Inc	1	Closing	\$40,405.00	\$1,980.00	\$0.00	4.90%
New York Finger Lakes Region Police Officers Local #195 of the AFSCME AFL-CIO	Community Advertising Inc	5	Interim	\$62,370.00	\$26,819.10	\$0.00	43.00%
New York Finger Lakes Region Police Officers Local #195 of the AFSCME AFL-CIO	Community Advertising Inc	5	Closing	\$62,710.00	\$26,965.30	\$0.00	43.00%
New York Public Radio	Aria Communications Corporation	1	Interim	\$202,971.24	\$76,402.65	\$112,728.95	37.64%
New York Shakespeare Festival	SD&A Teleservices Inc	1	Closing	\$244,930.00	\$156,621.00	\$19,310.00	63.95%

TABLE 1: CHARITABLE ORGANIZATIONS - ALPHABETICAL ORDER

CHARITABLE ORGANIZATION	PROFESSIONAL FUND RAISER	GEO. AREA	RE- PORT TYPE	GROSS RECEIPTS	NET TO CHARITY	UNCOL- LECTED PLEDGES	% TO CHAR- ITY
New York State Association of Chiefs of Police Inc	Campaign Center Inc (The)	4	Interim	\$69,608.00	\$16,009.84	\$0.00	23.00%
New York State Association of Chiefs of Police Inc	Civic Partners Inc	4	Interim	\$293,922.00	\$102,872.00	\$0.00	35.00%
New York State Association of Chiefs of Police Inc	Xentel Inc	4	Closing	\$395,451.00	\$79,090.20	\$427,747.00	20.00%
New York State Association of PBA's Inc	Mac Communications (MacDonald, John T)	2	Interim	\$57,106.70	\$15,718.75	\$0.00	27.53%
New York State Association of PBA's Inc	Midwest Publishing-DN Inc	2	Interim	\$276,936.00	\$41,540.00	\$0.00	15.00%
New York State Association of PBA's Inc	Residential Programs Inc	2	Interim	\$40,268.50	\$5,033.56	\$86,177.50	12.50%
New York State Court Clerks Association	Luxcore Ltd	1	Closing	\$32,115.00	\$20,874.75	\$0.00	65.00%
New York State Deputies Association Inc	National Benefit Company	6	Closing	\$16,597.00	\$4,149.25	\$0.00	25.00%
New York State Right to Life Committee Inc	Capitol Resources Inc	4	Closing	\$35,935.50	\$16,750.50	\$17,605.00	46.61%
New York State Right to Life Committee Inc	MDS Communications Corporation	4	Closing	\$30,363.00	\$10,694.00	\$12,679.00	35.22%
New York State Tenants & Neighbors Coalition Inc	Gordon and Schwenkmeyer Inc	1	Interim	\$44,741.00	\$28,365.11	\$5,742.00	63.40%
New York State Tenants & Neighbors Information Service Inc	Gordon and Schwenkmeyer Inc	1	Interim	\$14,538.00	\$8,618.05	\$2,615.00	59.28%
New York State Union of Police Associations Inc	Xentel Inc	3	Interim	\$56,031.18	\$8,404.68	\$25,857.00	15.00%
New York Veteran Police Association Inc	Division 1 Calling Center Inc	2	Closing	\$5,720.00	\$1,315.60	\$0.00	23.00%
New York Vietnam Veterans Foundation Inc	Associated Community Services Inc	3	Interim	\$244,794.18	\$48,958.84	\$0.00	20.00%
Nora Lam Chinese Ministries International	InfoCision Inc	8	Closing	\$226,544.93	\$0.00	\$0.00	0.00%
North Shore Animal League America Inc	InfoCision Inc	2	Closing	\$930,278.16	\$494,945.22	\$0.00	53.20%
North Tonawanda Professional Firefighters Benevolent Association	Stage Door Music Productions Inc	7	Closing	\$21,584.00	\$4,146.06	\$0.00	19.21%

TABLE 1: CHARITABLE ORGANIZATIONS - ALPHABETICAL ORDER

CHARITABLE ORGANIZATION	PROFESSIONAL FUND RAISER	GEO. AREA	RE- PORT TYPE	GROSS RECEIPTS	NET TO CHARITY	UNCOL- LECTED PLEDGES	% TO CHAR- ITY
Northeast Mobile Search & Rescue Inc	Capital District Callers Inc	4	Interim	\$65,070.00	\$32,535.00	\$0.00	50.00%
Northport Police Benevolent Association Inc	Tan Productions Inc	2	Closing	\$21,159.00	\$10,579.50	\$0.00	50.00%
Northwestern University	RuffaloCODY LLC	8	Interim	\$185,217.00	\$145,776.25	\$0.00	78.71%
NYS Park Police PBA Inc	Midwest Publishing-DN Inc	2	Interim	\$322,355.00	\$48,353.00	\$0.00	15.00%
NYS Troopers PBA Signal 30 Fund Inc	Tan Productions Inc	4	Interim	\$67,420.00	\$39,799.00	\$0.00	59.03%
NYS Troopers PBA Signal 30 Fund Inc	Tan Productions Inc	4	Closing	\$24,560.00	\$12,280.00	\$0.00	50.00%
NYST Benefit Fund Inc	Trooper Publishing Inc	4	Interim	\$409,812.75	\$109,023.91	\$0.00	26.60%
Ocean Conservancy Inc	Donor Services Group LLC	8	Closing	\$134,097.00	\$3,516.31	\$82,387.00	2.62%
Ohel Childrens Home and Family Services Inc	Siegel Marketing Group Inc	1	Closing	\$7,203.00	\$1,293.57	\$5,299.00	17.96%
Oneida County Police Benevolent Association Inc	Stage Door Music Productions Inc	5	Closing	\$26,380.00	\$8,019.00	\$0.00	30.40%
Oneonta Police Benevolent Association	Community Advertising Inc	5	Interim	\$53,095.00	\$20,176.01	\$0.00	38.00%
Onondaga County Volunteer Firemen's Association Inc	Stage Door Music Productions Inc	5	Closing	\$36,576.50	\$10,146.56	\$0.00	27.74%
Operation Lookout National Center for Missing Youth	Contract Communications Inc	8	Closing	\$60,490.00	\$9,074.00	\$6,500.00	15.00%
Operation Lookout National Center for Missing Youth	Corporations for Character LC	8	Interim	\$65,829.04	\$9,874.36	\$22,958.00	15.00%
Operation Lookout National Center for Missing Youth	Crown Management Systems LLC	8	Interim	\$32,230.00	\$5,156.80	\$0.00	16.00%
Operation Lookout National Center for Missing Youth	Insight Teleservices Inc	8	Interim	\$398,756.07	\$39,875.61	\$430,214.00	10.00%
Operation Lookout National Center for Missing Youth	Midwest Publishing-DN Inc	8	Closing	\$281,324.00	\$42,198.00	\$0.00	15.00%
Operation Smile Inc	Strategic Direct Marketing	8	Closing	\$1,479,027.00	\$717,844.00	\$617,612.00	48.53%

TABLE 1: CHARITABLE ORGANIZATIONS - ALPHABETICAL ORDER

CHARITABLE ORGANIZATION	PROFESSIONAL FUND RAISER	GEO. AREA	RE- PORT TYPE	GROSS RECEIPTS	NET TO CHARITY	UNCOL- LECTED PLEDGES	% TO CHAR- ITY
Optimal Medical Foundation Inc	Bee LC	8	Closing	\$1,254.00	\$0.00	\$0.00	0.00%
Orange County Deputy Sheriffs' Police Benevolent	Bee LC	8	Closing	\$1,234.00	\$0.00	φ0.00	0.0070
Association Inc	National Benefit Company	3	Closing	\$51,580.00	\$15,474.00	\$0.00	30.00%
Organic Consumers Association	Hudson Bay Company of Illinois Inc	8	Interim	\$327,712.00	\$150,337.55	\$100,017.00	45.87%
Oriental Temple A A O N M S	Civic Partners Inc	4	Closing	\$120,000.00	\$30,000.00	\$0.00	25.00%
Ossining Police Athletic League	Spotlight Music Productions Inc	3	Interim	\$29,703.00	\$8,914.00	\$0.00	30.01%
Ossining Police Athletic League	Spotlight Music Productions Inc	3	Closing	\$41,779.00	\$12,537.00	\$0.00	30.01%
Oswego County Lodge-NYS Lodge #1 of the Fraternal							
Order of Police	Spotlight Music Productions Inc	5	Closing	\$24,835.00	\$7,453.00	\$0.00	30.01%
Otsego County Deputy Sheriffs Police Benevolent Association	Community Advertising Inc	5	Interim	\$52,285.00	\$18,299.75	\$0.00	35.00%
Overlake School	Harris Connect LLC	8	Closing	\$12,093.65	-\$41,764.89	\$29,801.35	-345.35%
Owego Police Benevolent Association	Community Advertising Inc	5	Closing	\$36,575.00	\$12,801.25	\$0.00	35.00%
Oxfam America Inc	Donor Services Group LLC	8	Closing	\$698,388.07	\$366,570.36	\$177,103.93	52.49%
Oxfam America Inc	PDR II Inc	8	Closing	\$78,147.00	\$72,853.00	\$0.00	93.23%
Oxfam America Inc	Telefund Inc	8	Closing	\$335,140.81	\$126,602.75	\$150,041.19	37.78%
Parents, Families and Friends of Lesbians and Gays Inc	Donor Services Group LLC	8	Closing	\$68,655.00	\$28,299.50	\$16,576.00	41.22%
Patrolmen's Benevolent Association of Long Beach New York Inc	Tan Productions Inc	2	Closing	\$30,300.00	\$15,150.00	\$0.00	50.00%
Peekskill Police Association Inc	Starlet Music Productions (Corbett, Herbert J)	3	Closing	\$76,335.00	\$22,900.50	\$0.00	30.00%
People for the American Way	ComNet Marketing Group Inc	8	Interim	\$144,268.50	\$44,800.00	\$0.00	31.05%
People for the American Way	DCM Inc	8	Interim	\$1,450.00	\$915.85	\$0.00	63.16%

TABLE 1: CHARITABLE ORGANIZATIONS - ALPHABETICAL ORDER

CHARITABLE ORGANIZATION	PROFESSIONAL FUND RAISER	GEO. AREA		GROSS RECEIPTS	NET TO CHARITY	UNCOL- LECTED PLEDGES	% TO CHAR- ITY
People for the American Way	DCM Inc	8	Closing	\$11,250.00	\$9,305.55	\$0.00	82.72%
People for the American Way	Gordon and Schwenkmeyer Inc	8	Interim	\$25,367.11	-\$9,420.83	\$12,892.89	-37.14%
People for the American Way	Gordon and Schwenkmeyer Inc	8	Closing	\$2,604.00	-\$2,387.84	\$12,892.89	-91.70%
People for the American Way	Harris Direct	8	Interim	\$99,053.76	\$19,782.76	\$36,258.74	19.97%
People for the American Way	Harris Direct	8	Closing	\$4,347.00	-\$3,511.25	\$3,565.00	-80.77%
People for the American Way	Telefund Inc	8	Closing	\$37,121.00	-\$4,594.22	\$11,612.00	-12.38%
People for the American Way	Your Voice Media Inc	8	Interim	\$255,580.50	\$129,413.00	\$0.00	50.63%
People for the Ethical Treatment of Animals Inc	Donor Services Group LLC	8	Closing	\$628,269.00	\$87,463.68	\$622,658.00	13.92%
Philharmonic-Symphony Society of New York Inc	DCM Inc	1	Interim	\$2,027,213.25	\$1,440,721.45	\$0.00	71.07%
Physicians Committee for Responsible Medicine Inc	Donor Services Group LLC	8	Closing	\$98,383.00	\$5,104.92	\$72,931.00	5.19%
Physicians for Social Responsibility Inc	Public Interest Communications Inc	8	Closing	\$14,569.00	\$1,125.20	\$0.00	7.72%
Plan International USA Inc	Public Interest Communications Inc	8	Closing	\$129,541.00	\$83,735.39	\$0.00	64.64%
Planetary Society	Harris Direct	8	Closing	\$36,501.00	\$3,597.60	\$38,215.00	9.86%
Planned Parenthood Action Fund Inc	Aria Communications Corporation	1	Interim	\$4,615.00	\$1,617.70	\$73.00	35.05%
Planned Parenthood Action Fund Inc	Donor Services Group LLC	1	Interim	\$15,575.00	\$13,148.58	\$5,550.00	84.42%
Planned Parenthood Action Fund Inc	Integral Resources Inc	1	Closing	\$92,496.97	\$3,538.81	\$85,485.25	3.83%
Planned Parenthood Action Fund Inc	Telefund Inc	1	Closing	\$275,106.00	\$162,420.60	\$12,102.00	59.04%
Planned Parenthood Federation of America Inc	Aria Communications Corporation	1	Interim	\$29,444.90	-\$5,121.90	\$15,318.50	-17.39%

TABLE 1: CHARITABLE ORGANIZATIONS - ALPHABETICAL ORDER

CHARITABLE ORGANIZATION	PROFESSIONAL FUND RAISER	GEO. AREA	RE- PORT TYPE	GROSS RECEIPTS	NET TO CHARITY	UNCOL- LECTED PLEDGES	% TO CHAR- ITY
Planned Parenthood Federation of America Inc	Donor Services Group LLC	1	Interim	\$582,622.88	\$265,974.56	\$799,917.12	45.65%
Planned Parenthood Federation of America Inc	Gordon and Schwenkmeyer Inc	1	Closing	\$495,700.00	\$81,682.54	\$227,426.00	16.48%
Planned Parenthood Federation of America Inc	Harris Direct	1	Interim	\$79,590.00	-\$4,897.35	\$26,671.00	-6.15%
Planned Parenthood Federation of America Inc	Harris Direct	1	Closing	\$181,276.61	\$80,808.41	\$41,112.39	44.58%
Planned Parenthood Federation of America Inc	Integral Resources Inc	1	Interim	\$396,102.53	-\$28,405.67	\$431,525.00	-7.17%
Planned Parenthood Federation of America Inc	Integral Resources Inc	1	Closing	\$1,404,308.68	\$305,373.39	\$786,410.04	21.75%
Planned Parenthood Federation of America Inc	SD&A Teleservices Inc	1	Closing	\$291,555.00	\$181,250.40	\$0.00	62.17%
Planned Parenthood Federation of America Inc	Telefund Inc	1	Closing	\$586,897.27	\$337,457.32	\$191,117.73	57.50%
Police Association of the City of Yonkers Inc	Division 1 Calling Center Inc	3	Interim	\$92,334.00	\$32,316.90	\$0.00	35.00%
Police Athletic League of Yonkers Foundation Inc	Division 1 Calling Center Inc	3	Interim	\$72,635.00	\$25,422.25	\$0.00	35.00%
Police Benevolent Association of Binghamton New York Inc	Northeastern Advertising (Morgan, William J)	5	Closing	\$31,317.50	\$12,527.00	\$0.00	40.00%
Police Benevolent Association of Elmira New York Inc	Northeastern Advertising (Morgan, William J)	6	Closing	\$42,510.00	\$30,000.00	\$0.00	70.57%
Police Benevolent Association of Pleasantville New York Inc	S & M Enterprises Inc	3	Interim	\$26,315.00	\$8,157.65	\$1,450.00	31.00%
Police Benevolent Association of the City of White Plains Inc	Division 1 Calling Center Inc	3	Interim	\$71,430.00	\$28,572.00	\$0.00	40.00%
Police Benevolent Association of Watkins Glen Inc	Northeastern Advertising (Morgan, William J)	6	Closing	\$21,957.50	\$9,880.88	\$0.00	45.00%
Police Captains & Lieutenants Association of Erie County Inc	Civic Partners Inc	7	Interim	\$36,376.00	\$19,000.00	\$0.00	52.23%
Police Conference of New York Inc	Crown Management Systems LLC	4	Closing	\$14,330.00	\$2,364.45	\$0.00	16.50%
Police Conference of New York Inc	Townsell Telecom Inc	4	Interim	\$212,164.00	\$63,649.20	\$0.00	30.00%

TABLE 1: CHARITABLE ORGANIZATIONS - ALPHABETICAL ORDER

CHARITABLE ORGANIZATION	PROFESSIONAL FUND RAISER	GEO. AREA		GROSS RECEIPTS	NET TO CHARITY	UNCOL- LECTED PLEDGES	% TO CHAR- ITY
Police Conference of New York Inc	Xentel Inc	4	Interim	\$333,024.94	\$49,953.74	\$195,770.74	15.00%
Police Fresh Air Fund of Westchester County Inc	Division 1 Calling Center Inc	3	Interim	\$12,014.00	\$3,604.20	\$0.00	30.00%
Police Officer Defense Fund of New York State Inc	Xentel Inc	3	Interim	\$10,836.00	\$1,625.40	\$4,490.00	15.00%
Policemen's Benevolent Association of Westchester County Inc	S & M Enterprises Inc	3	Closing	\$59,110.00	\$19,506.30	\$2,120.00	33.00%
Population Connection	PDR II Inc	8	Closing	\$13,960.00	\$642.00	\$0.00	4.60%
Port Washington Police Athletic League Inc	Tan Productions Inc	2	Interim	\$17,775.00	\$8,887.50	\$0.00	50.00%
Principia Corporation	Harris Connect LLC	8	Interim	\$6,182.50	-\$102,673.46	\$44,195.28	-1660.71%
Project Cure Inc	Bee LC	8	Interim	\$1,242,563.00	\$110,385.00	\$193,943.00	8.88%
Project Hope-The People-to-People Health Foundation Inc	ComNet Marketing Group Inc	8	Closing	\$2,590.00	-\$1,590.00	\$0.00	-61.39%
Project Hope-The People-to-People Health Foundation Inc	Donor Care Center Inc	8	Closing	\$41,378.85	-\$16,879.09	\$4,429.00	-40.79%
Project Hope-The People-to-People Health Foundation Inc	Donor Services Group LLC	8	Closing	\$61,526.00	\$11,439.86	\$71,366.00	18.59%
Promenade Nationale Corporation	Heritage Company Inc (The)	8	Interim	\$118,402.00	\$30,958.81	\$47,939.00	26.15%
Public Citizen Foundation Inc	Public Interest Communications Inc	8	Closing	\$29,636.00	-\$35,770.00	\$0.00	-120.70%
Public Citizen Inc	Public Interest Communications Inc	8	Closing	\$49,935.00	\$28,101.00	\$0.00	56.28%
Putnam County Sheriff's Department Police Benevolent Association	Community Services Inc	3	Closing	\$47,554.00	\$20,923.76	\$0.00	44.00%
Putnam County Volunteer Fireman's Association Inc	Community Services Inc	3	Interim	\$64,080.00	\$23,709.60	\$0.00	37.00%
Reserve Police Officers Association	Residential Programs Inc	3	Interim	\$821.00	\$123.15	\$18,979.00	15.00%
Rochester Philharmonic Orchestra Inc	Bennett Direct Inc	6	Closing	\$363,961.00	\$251,012.00	\$51,373.00	68.97%

TABLE 1: CHARITABLE ORGANIZATIONS - ALPHABETICAL ORDER

CHARITABLE ORGANIZATION	PROFESSIONAL FUND RAISER	GEO. AREA	RE- PORT TYPE	GROSS RECEIPTS	NET TO CHARITY	UNCOL- LECTED PLEDGES	% TO CHAR- ITY
Rochester Philharmonic Orchestra Inc	DCM Inc	6	Closing	\$125,909.10	\$73,640.46	\$0.00	58.49%
Rockland County Sheriffs Deputies Association Inc	National Benefit Company	3	Interim	\$94,515.00	\$33,080.25	\$0.00	35.00%
Rockland County Society for the Prevention of Cruelty to Children	National Benefit Company	3	Closing	\$21,605.00	\$5,401.25	\$0.00	25.00%
Roger Wyburn-Mason & Jack M Blount Foundation for Eradication of Rheumatoid Disease Inc	Bee LC	8	Closing	\$49,997.00	\$9,545.00	\$41,420.00	19.09%
Ronald Reagan Presidential Foundation	Strategic Direct Marketing	8	Interim	\$144,945.00	-\$61,535.00	\$134,194.00	-42.45%
Rye Country Day School	Lester Inc	3	Closing	\$65,242.00	\$55,710.00	\$7,710.00	85.39%
SADD Inc	Tele-Response Center Inc	8	Closing	\$481,385.39	\$178,472.50	\$0.00	37.07%
San Francisco Opera Association	DCM Inc	8	Closing	\$1,831,484.00	\$1,358,807.54	\$0.00	74.19%
Saratoga County Deputy Sheriff's PBA	Nordel Publishing Inc	4	Interim	\$37,030.00	\$16,663.50	\$0.00	45.00%
Save the Children Federation Inc	Donor Care Center Inc	8	Closing	\$190,918.50	-\$42,731.21	\$76,209.00	-22.38%
Scarsdale Police Benevolent Association Inc	Townsell Telecom Inc	3	Closing	\$274,836.00	\$100,942.60	\$0.00	36.73%
Schenectady County Sheriffs Benevolent Association	Civic Partners Inc	4	Closing	\$22,755.00	\$6,826.50	\$0.00	30.00%
Schenectady Patrolmen's Benevolent Association	Stage Door Music Productions Inc	4	Interim	\$29,256.50	\$7,314.12	\$0.00	25.00%
Schenectady Patrolmen's Benevolent Association	Stage Door Music Productions Inc	4	Closing	\$2,566.00	\$933.50	\$0.00	36.38%
Sea Research Foundation Inc	Harris Connect LLC	8	Closing	\$32,714.50	-\$274,487.60	\$51,285.50	-839.04%
Sheriff's Silver Star Association Inc	Stage Door Music Productions Inc with Sound Exchange (The) (Hurd, James H)	5	Closing	\$43,027.00	\$8,605.40	\$0.00	20.00%
Shiloh International Ministries	Gelmar Ltd	8	Closing	\$10,483.00	\$2,096.60	\$0.00	20.00%
Shiloh International Ministries	Gelmar Ltd	8	Closing	\$38,900.00	\$7,780.00	\$0.00	20.00%

TABLE 1: CHARITABLE ORGANIZATIONS - ALPHABETICAL ORDER

CHARITABLE ORGANIZATION	PROFESSIONAL FUND RAISER	GEO.		GROSS RECEIPTS	NET TO CHARITY	UNCOL- LECTED PLEDGES	% TO CHAR- ITY
Shomrai Tzedek Society Inc	Tan Productions Inc	1	Interim	\$5,551.00	\$1,665.30	\$0.00	30.00%
Sierra Club	Donor Services Group LLC	8	Closing	\$800,647.31	\$572,695.99	\$0.00	71.53%
Sierra Club	Donor Services Group LLC	8	Closing	\$520,278.13	\$284,102.48	\$0.00	54.61%
Sierra Club	Harris Direct	8	Closing	\$26,615.00	\$13,327.00	\$0.00	50.07%
Sierra Club	PDR II Inc	8	Closing	\$717,582.00	\$213,276.00	\$0.00	29.72%
Sierra Club	SD&A Teleservices Inc	8	Closing	\$566,901.20	\$482,432.41	\$0.00	85.10%
Sierra Club	Telefund Inc	8	Closing	\$1,206,175.00	\$840,445.12	\$0.00	69.68%
Smile Train Inc	InfoCision Inc	1	Closing	\$882,825.67	\$317,361.56	\$0.00	35.95%
SOS Childrens Villages USA Inc	Donor Care Center Inc	8	Closing	\$4,782.00	-\$9,395.90	\$4,860.15	-196.48%
South Lockport Fire Company Inc	Spotlight Music Productions Inc	7	Closing	\$46,787.00	\$11,697.00	\$0.00	25.00%
Southern Poverty Law Center Inc	Donor Services Group LLC	8	Interim	\$73,871.00	\$22,325.12	\$50,475.00	30.22%
Southern Poverty Law Center Inc	Donor Services Group LLC	8	Closing	\$20,502.00	\$6,237.34	\$17,033.00	30.42%
Southern Poverty Law Center Inc	Harris Direct	8	Closing	\$304,890.00	\$185,014.24	\$0.00	60.68%
Southern Poverty Law Center Inc	Telefund Inc	8	Closing	\$676,794.60	\$281,261.53	\$557,535.40	41.56%
Southern Tier Canine Association Inc	Northeastern Advertising (Morgan, William J)	5	Closing	\$16,555.00	\$6,622.00	\$0.00	40.00%
Southside Cyclones Football Club Inc	Guaranteed Integrity Inc	6	Closing	\$45,338.00	\$13,601.40	\$0.00	30.00%
Southwestern Association Volunteer Firemen of New York Inc	Guaranteed Integrity Inc	7	Interim	\$61,036.00	\$15,259.00	\$0.00	25.00%
Special Olympics New York Inc	Heritage Company Inc (The)	4	Closing	\$666,539.31	\$443,468.49	\$173,649.54	66.53%

TABLE 1: CHARITABLE ORGANIZATIONS - ALPHABETICAL ORDER

CHARITABLE ORGANIZATION	PROFESSIONAL FUND RAISER	GEO. AREA		GROSS RECEIPTS	NET TO CHARITY	UNCOL- LECTED PLEDGES	% TO CHAR- ITY
Spring Valley Policemens Benevolent Association	National Benefit Company	3	Interim	\$26,383.00	\$9,234.05	\$0.00	35.00%
Stop the Violence Inc	Capital District Callers Inc	4	Interim	\$92,920.00	\$46,460.00	\$0.00	50.00%
Students for Life of America Inc	MDS Communications Corporation	8	Interim	\$165,912.00	\$22,737.00	\$22,737.00	13.70%
Suffolk County Council Veterans of Foreign Wars of the United States Inc	Campaign Center Inc (The)	2	Interim	\$153,103.72	\$22,965.55	\$0.00	15.00%
Suffolk County Detachment Marine Corps League	Campaign Center Inc (The)	2	Interim	\$107,796.56	\$16,639.60	\$0.00	15.44%
Suffolk County Detective Investigators Police Benevolent Association	D & D Telemarketing Inc	2	Interim	\$85,741.00	\$30,009.35	\$0.00	35.00%
Suffolk County Police Athletic League Inc	Campaign Center Inc (The)	2	Interim	\$112,612.00	\$28,153.00	\$0.00	25.00%
Suffolk County Police Athletic League Inc	D & D Telemarketing Inc	2	Closing	\$108,636.00	\$43,454.40	\$0.00	40.00%
Suffolk County Police Conference Inc	Tan Productions Inc	2	Closing	\$35,769.00	\$12,519.15	\$0.00	35.00%
Suffolk County Police Memorial Fund Inc	D & D Telemarketing Inc	2	Closing	\$130,560.00	\$52,224.00	\$0.00	40.00%
Sullivan County Patrolmens Benevolent Association	Mako Enterprises (Grimm, Robert)	3	Closing	\$22,478.00	\$6,748.00	\$0.00	30.02%
SUNY New Paltz Foundation Inc	Lester Inc	3	Closing	\$85,422.78	-\$7,292.22	\$0.00	-8.54%
Tea Party Patriots Inc	MDS Communications Corporation	8	Interim	\$1,197,675.00	\$53,795.00	\$849,934.00	4.49%
TelecomPioneers Charitable Foundation	InfoCision Inc	8	Closing	\$19,638.00	\$12,275.42	\$0.00	62.51%
Ten Lives Club Inc	Directele Inc	7	Closing	\$92,864.10	\$31,573.79	\$0.00	34.00%
Tompkins County Deputy Sheriffs' Association Inc	Community Advertising Inc	5	Interim	\$56,055.00	\$28,027.50	\$0.00	50.00%
Town Police Fraternity Inc	Starlet Music Productions (Corbett, Herbert J)	3	Closing	\$51,260.00	\$15,378.00	\$0.00	30.00%
Troy Detachment Marine Corps League Inc	Capital District Callers Inc	4	Interim	\$20,644.00	\$10,322.00	\$0.00	50.00%

TABLE 1: CHARITABLE ORGANIZATIONS - ALPHABETICAL ORDER

CHARITABLE ORGANIZATION	PROFESSIONAL FUND RAISER	GEO. AREA	RE- PORT TYPE	GROSS RECEIPTS	NET TO CHARITY	UNCOL- LECTED PLEDGES	% TO CHAR- ITY
Trustees of the Corcoran Gallery of Art	ComNet Marketing Group Inc	8	Interim	\$9,222.27	\$2,304.01	\$0.00	24.98%
U S Citizens Association	Donor Care Center Inc	8	Closing	\$5,867.50	-\$900.62	\$12,350.00	-15.35%
U S Citizens Association	InfoCision Inc	8	Closing	\$5,509.00	\$0.00	\$0.00	0.00%
U S English Inc	InfoCision Inc	8	Closing	\$330,963.21	\$124,033.45	\$0.00	37.48%
Uniformed Court Officers Association of Suffolk County Inc	Tan Productions Inc	2	Closing	\$66,238.00	\$19,871.40	\$0.00	30.00%
Uniformed Fire Fighters Association of the City of New Rochelle Inc	S & M Enterprises Inc	3	Interim	\$44,640.00	\$13,834.40	\$4,400.00	30.99%
Uniformed Firefighters Association of the City of Mount Vernon NY Inc	Division 1 Calling Center Inc	3	Interim	\$49,897.50	\$17,464.13	\$0.00	35.00%
Union of Concerned Scientists Inc	Donor Services Group LLC	8	Closing	\$90,041.00	\$28,935.74	\$31,464.00	32.14%
United Breast Cancer Foundation	Capital District Callers Inc	2	Interim	\$158,821.00	\$79,410.50	\$0.00	50.00%
United Breast Cancer Foundation	Heritage Company Inc (The)	2	Interim	\$832,903.88	\$249,871.17	\$733,475.62	30.00%
United Farm Workers of America	Gordon and Schwenkmeyer Inc	8	Interim	\$263,305.06	\$123,365.55	\$157,647.94	46.85%
United States Association for United Nations High Commissioner for Refugees	Donor Services Group LLC	8	Closing	\$171,452.00	\$105,878.58	\$0.00	61.75%
United States Association for United Nations High Commissioner for Refugees	Donor Services Group LLC	8	Closing	\$57,672.00	\$25,827.41	\$45,464.00	44.78%
United States Coast Guard Academy Alumni Association Inc	Harris Connect LLC	8	Closing	\$327,658.00	\$267,339.12	\$18,084.30	81.59%
United States Equestrian Team Foundation Inc	Harris Connect LLC	8	Closing	\$80,719.12	-\$21,762.10	\$42,115.88	-26.96%
United States Olympic Committee	Donor Services Group LLC	8	Interim	\$273,099.00	\$62,058.00	\$391,604.00	22.72%
United States Olympic Committee	Strategic Direct Marketing	8	Interim	\$1,149,712.00	\$583,546.00	\$697,946.00	50.76%
United States Police Canine Association/Region #7	Stage Door Music Productions Inc	2	Closing	\$23,896.75	\$6,202.01	\$0.00	25.95%

TABLE 1: CHARITABLE ORGANIZATIONS - ALPHABETICAL ORDER

CHARITABLE ORGANIZATION	PROFESSIONAL FUND RAISER	GEO.		GROSS RECEIPTS	NET TO CHARITY	UNCOL- LECTED PLEDGES	% TO CHAR- ITY
University of Colorado Foundation Inc	RuffaloCODY LLC	8	Interim	\$1,124,366.13	\$348,302.70	\$0.00	30.98%
University of Connecticut Foundation Inc	RuffaloCODY LLC	8	Interim	\$608,239.89	\$141,165.89	\$0.00	23.21%
University of Connecticut Law School Foundation Inc	RuffaloCODY LLC	8	Interim	\$54,302.00	\$44,579.14	\$4,500.00	82.09%
University of Texas M.D. Anderson Cancer Center	Harris Connect LLC	8	Closing	\$151,591.00	\$8,348.89	\$548,045.00	5.51%
USA Shooting Inc	Donor Care Center Inc	8	Closing	\$9,625.00	-\$2,653.35	\$6,208.50	-27.57%
USAFA Endowment Inc	RuffaloCODY LLC	8	Interim	\$804,408.61	\$742,393.99	\$0.00	92.29%
USAFA Endowment Inc	RuffaloCODY LLC	8	Closing	\$64,516.67	\$34,367.82	\$133,566.37	53.27%
Vermont ETV Inc	ComNet Marketing Group Inc	8	Interim	\$43,852.00	\$23,937.60	\$0.00	54.59%
Vestal Police Benevolent Association Inc	Community Advertising Inc	5	Interim	\$64,590.00	\$24,544.20	\$0.00	38.00%
Veterans of Foreign Wars of the United States	MDS Communications Corporation	8	Closing	\$1,279,635.00	\$318,615.00	\$725,632.00	24.90%
Veterans Support Foundation	Associated Community Services Inc	8	Interim	\$1,329,169.83	\$598,126.40	\$0.00	45.00%
Vietnam Veterans of America Chapter 803	Northeastern Advertising (Morgan, William J)	6	Closing	\$12,458.00	\$4,360.70	\$0.00	35.00%
Vietnam Veterans of Central New York Foundation	Guaranteed Integrity Inc	5	Interim	\$121,848.35	\$23,777.25	\$0.00	19.51%
VietNow National Headquarters Inc	Crown Management Systems LLC	8	Interim	\$85,836.18	\$12,875.43	\$0.00	15.00%
VietNow National Headquarters Inc	Menacola Marketing Inc	8	Interim	\$153,011.35	\$24,481.82	\$31,272.70	16.00%
Village of Ossining Policemans Benevolent Association Inc	National Benefit Company	3	Interim	\$30,558.00	\$10,695.30	\$0.00	35.00%
Waterford Emergency Team Inc	Capital District Callers Inc	4	Interim	\$46,484.00	\$23,242.00	\$0.00	50.00%
Waterkeeper Alliance Inc	Public Interest Communications Inc	1	Closing	\$4,862.00	-\$7,223.34	\$0.00	-148.57%

TABLE 1: CHARITABLE ORGANIZATIONS - ALPHABETICAL ORDER

CHARITABLE ORGANIZATION	PROFESSIONAL FUND RAISER	GEO. AREA	RE- PORT TYPE	GROSS RECEIPTS	NET TO CHARITY	UNCOL- LECTED PLEDGES	% TO CHAR- ITY
Waverly Police Benevolent Association	VanHouten, Richard Todd	5	Interim	\$26,910.00	\$12,109.50	\$0.00	45.00%
Western New York Public Broadcasting Association	Phone Bank Systems Inc	7	Interim	\$119,771.21	\$53,567.21	\$14,363.17	44.72%
Western NY Volunteer Firemens Association	Guaranteed Integrity Inc	7	Closing	\$74,414.00	\$18,603.50	\$0.00	25.00%
Western Pennsylvania Conservancy	Donor Services Group LLC	8	Closing	\$34,538.00	-\$15,290.67	\$20,133.00	-44.27%
Wilderness Society	ComNet Marketing Group Inc	8	Interim	\$170,536.00	\$94,687.11	\$0.00	55.52%
Wilderness Society	Donor Services Group LLC	8	Closing	\$15,835.00	\$10,080.76	\$6,735.00	63.66%
Wilderness Society	Gordon and Schwenkmeyer Inc	8	Closing	\$45,033.00	-\$5,379.00	\$27,438.00	-11.94%
Wilderness Society	Outreach Associates Inc	8	Closing	\$155,608.00	\$37,387.00	\$0.00	24.03%
Wilderness Society	Telefund Inc	8	Closing	\$39,595.00	-\$11,942.59	\$33,284.00	-30.16%
Wishing Well Foundation USA Inc	Contract Communications Inc	8	Interim	\$395,283.00	\$51,387.00	\$22,510.00	13.00%
WMHT Educational Telecommunications Inc	Aria Communications Corporation	4	Closing	\$102,435.50	\$68,303.10	\$22,101.50	66.68%
Woman to Woman Breast Cancer Foundation Inc	Directele Inc	8	Interim	\$78,600.03	\$27,510.01	\$0.00	35.00%
Woman to Woman Breast Cancer Foundation Inc	Menacola Marketing Inc	8	Interim	\$180,697.44	\$23,490.67	\$23,292.56	13.00%
Woman to Woman Breast Cancer Foundation Inc	Midwest Publishing-DN Inc	8	Interim	\$1,543,602.00	\$154,360.00	\$0.00	10.00%
Woman to Woman Breast Cancer Foundation Inc	Safety Publications Inc	8	Closing	\$109,690.61	\$19,744.31	\$25,313.00	18.00%
Women's Campaign Forum	Gordon and Schwenkmeyer Inc	8	Closing	\$3,601.00	\$2,331.10	\$656.00	64.73%
Woodrow Wilson National Fellowship Foundation	ComNet Marketing Group Inc	8	Closing	\$8,780.59	\$2,838.46	\$0.00	32.33%
World Learning Inc	RuffaloCODY LLC	8	Closing	\$45,062.00	-\$37,634.41	\$0.00	-83.52%

TABLE 1: CHARITABLE ORGANIZATIONS - ALPHABETICAL ORDER

CHARITABLE ORGANIZATION	PROFESSIONAL FUND RAISER	GEO. AREA		GROSS RECEIPTS	NET TO CHARITY	UNCOL- LECTED PLEDGES	% TO CHAR- ITY
World Society for the Protection of Animals	Donor Care Center Inc	8	Closing	\$15,102.00	\$1,007.00	\$7,608.00	6.67%
World Wildlife Fund Inc	Donor Services Group LLC	8	Closing	\$517,964.10	\$148,826.82	\$205,193.90	28.73%
World Wildlife Fund Inc	Fundraising Services Inc	8	Closing	\$53,320.00	\$29,468.00	\$0.00	55.27%
World Wildlife Fund Inc	Harris Direct	8	Closing	\$114,582.00	\$62,260.80	\$27,499.00	54.34%
World Wildlife Fund Inc	Public Interest Communications Inc	8	Closing	\$135,396.00	-\$24,775.06	\$92,264.00	-18.30%
WSKG Public Telecommunications Council	ComNet Marketing Group Inc	5	Interim	\$4,063.22	\$1,928.05	\$0.00	47.45%
WXXI Public Broadcasting Council	Phone Bank Systems Inc	6	Interim	\$142,143.58	\$87,017.74	\$22,003.42	61.22%
Yonkers Police Captains, Lieutenants & Sergeants Benevolent Association	Townsell Telecom Inc	3	Interim	\$110,743.00	\$38,222.90	\$0.00	34.51%
	TOTALS			\$240,555,857.47	\$92,681,171.31	\$46,973,650.14	38.53%

## TABLE 2 Professional Fund RaisersAlphabetical Order 2011 Telemarketing Campaigns

TABLE 2: PROFESSIONAL FUND RAISERS - ALPHABETICAL ORDER

PROFESSIONAL FUND RAISER	CHARITABLE ORGANIZATION	GEO. AREA	RE- PORT TYPE	GROSS RECEIPTS	NET TO CHARITY	UNCOL- LECTED PLEDGES	% TO CHAR- ITY
2Listen LLC	Feed the Children Inc	8	Interim	\$338,415.21	-\$266,595.44	\$775,372.09	-78.78%
	Association of the Graduates of the United States Military			. ,	. ,		
AFRC Inc	Academy	3	Closing	\$1,704,927.61	\$1,445,391.61	\$0.00	84.78%
Aria Communications Corporation	ActionAid U S A	8	Closing	\$3,636.00	-\$7,354.70	\$285.00	-202.27%
Aria Communications Corporation	Gay & Lesbian Alliance Against Defamation Inc	8	Closing	\$12,048.00	\$4,500.00	\$7,362.00	37.35%
Aria Communications Corporation	Kappa Alpha Theta Foundation	8	Closing	\$245,598.30	\$134,111.02	\$42,166.48	54.61%
Aria Communications Corporation	Kappa Kappa Gamma Foundation	8	Closing	\$50,366.00	\$32,512.18	\$0.00	64.55%
Aria Communications Corporation	Kappa Kappa Gamma Foundation	8	Closing	\$34,946.00	\$17,378.31	\$2,915.00	49.73%
Aria Communications Corporation	National Association for the Advancement of Colored People	8	Closing	\$6,849.00	\$3,000.49	\$0.00	43.81%
Aria Communications Corporation	New York Public Radio	1	Interim	\$202,971.24	\$76,402.65	\$112,728.95	37.64%
Aria Communications Corporation	Planned Parenthood Action Fund Inc	1	Interim	\$4,615.00	\$1,617.70	\$73.00	35.05%
Aria Communications Corporation	Planned Parenthood Federation of America Inc	1	Interim	\$29,444.90	-\$5,121.90	\$15,318.50	-17.39%
Aria Communications Corporation	WMHT Educational Telecommunications Inc	4	Closing	\$102,435.50	\$68,303.10	\$22,101.50	66.68%
Artsmarketing Services Inc	New York City Opera Inc	1	Closing	\$40,405.00	\$1,980.00	\$0.00	4.90%
Associated Community Services Inc	Autism Spectrum Disorder Foundation Inc	8	Interim	\$630,427.44	\$302,605.17	\$0.00	48.00%
Associated Community Services Inc	Breast Cancer Charities of America Inc	8	Interim	\$4,543,553.56	\$2,044,598.99	\$0.00	45.00%
Associated Community Services Inc	Breast Cancer Society Inc	8	Interim	\$11,654,924.22	\$5,244,681.67	\$0.00	45.00%
Associated Community Services Inc	Cancer Fund of America Inc	8	Interim	\$2,637,464.18	\$527,492.84	\$0.00	20.00%
Associated Community Services Inc	Children with Hair Loss Inc	8	Interim	\$1,363,889.61	\$238,676.49	\$0.00	17.50%

TABLE 2: PROFESSIONAL FUND RAISERS - ALPHABETICAL ORDER

PROFESSIONAL FUND RAISER	CHARITABLE ORGANIZATION	GEO. AREA		GROSS RECEIPTS	NET TO CHARITY	UNCOL- LECTED PLEDGES	% TO CHAR- ITY
Associated Community Services Inc	Children's Cancer Fund of America	8	Interim	\$4,728,963.54	\$945,792.72	\$0.00	20.00%
Associated Community Services Inc	Children's Cancer Fund of America	8	Closing	\$1,608,669.19	\$319,337.44	\$0.00	19.85%
Associated Community Services Inc	Children's Cancer Recovery Foundation	8	Interim	\$1,347,311.61	\$606,290.14	\$0.00	45.00%
Associated Community Services Inc	Circle of Friends for American Veterans	8	Interim	\$121,980.11	\$54,891.05	\$0.00	45.00%
Associated Community Services Inc	Firefighters Support Services Inc	8	Interim	\$1,914,654.17	\$861,594.33	\$0.00	45.00%
Associated Community Services Inc	Foundation for American Veterans Inc	8	Interim	\$7,015,231.34	\$3,156,853.96	\$0.00	45.00%
Associated Community Services Inc	Law Enforcement Education Program	8	Interim	\$1,508,898.38	\$679,004.22	\$0.00	45.00%
Associated Community Services Inc	National Children Leukemia Foundation Inc	1	Interim	\$976,961.00	\$488,480.47	\$0.00	50.00%
Associated Community Services Inc	New York Vietnam Veterans Foundation Inc	3	Interim	\$244,794.18	\$48,958.84	\$0.00	20.00%
Associated Community Services Inc	Veterans Support Foundation	8	Interim	\$1,329,169.83	\$598,126.40	\$0.00	45.00%
Bee LC	Breast Cancer Relief Foundation	8	Closing	\$45,649.00	\$700.00	\$0.00	1.53%
Bee LC	Cancer Fund of America Inc	8	Closing	\$119,179.00	\$45,705.00	\$57,566.00	38.35%
Bee LC	Heart Support of America Inc	8	Interim	\$234,214.00	\$29,593.00	\$110,417.00	12.64%
Bee LC	National Cancer Coalition Inc	8	Interim	\$164,777.00	\$60,290.00	\$51,482.00	36.59%
Bee LC	National Veterans Services Fund Inc	8	Interim	\$330,527.00	\$35,132.00	\$62,176.00	10.63%
Bee LC	Optimal Medical Foundation Inc	8	Closing	\$1,254.00	\$0.00	\$0.00	0.00%
Bee LC	Project Cure Inc	8	Interim	\$1,242,563.00	\$110,385.00	\$193,943.00	8.88%
Bee LC	Roger Wyburn-Mason & Jack M Blount Foundation for Eradication of Rheumatoid Disease Inc	8	Closing	\$49,997.00	\$9,545.00	\$41,420.00	19.09%

TABLE 2: PROFESSIONAL FUND RAISERS - ALPHABETICAL ORDER

PROFESSIONAL FUND RAISER	CHARITABLE ORGANIZATION	GEO. AREA		GROSS RECEIPTS	NET TO CHARITY	UNCOL- LECTED PLEDGES	% TO CHAR- ITY
Bennett Direct Inc	Buffalo Philharmonic Orchestra Society Inc	7	Closing	\$438,000.00	\$293,500.00	\$0.00	67.01%
Bennett Direct Inc	Rochester Philharmonic Orchestra Inc	6	Closing	\$363,961.00	\$251,012.00	\$51,373.00	68.97%
Campaign Center Inc (The)	American Foundation for Disabled Children Inc	1	Interim	\$29,563.00	\$4,459.95	\$0.00	15.09%
Campaign Center Inc (The)	American Foundation for Disabled Children Inc	1	Closing	\$485.00	\$97.00	\$0.00	20.00%
Campaign Center Inc (The)	Breast Cancer Survivors Foundation Inc	8	Interim	\$34,959.00	\$3,495.90	\$0.00	10.00%
Campaign Center Inc (The)	Coalition Against Breast Cancer Inc	2	Closing	\$96,209.00	\$13,324.00	\$0.00	13.85%
Campaign Center Inc (The)	Defeat Diabetes Foundation Inc	8	Interim	\$114,633.00	\$17,194.95	\$0.00	15.00%
Campaign Center Inc (The)	East End Detachment Marine Corps League Inc	2	Interim	\$12,785.00	\$1,917.75	\$0.00	15.00%
Campaign Center Inc (The)	Huntington Long Island Detachment Marine Corps League	2	Interim	\$18,532.00	\$3,706.40	\$0.00	20.00%
Campaign Center Inc (The)	Long Island State Park Police Benevolent Association Inc	2	Interim	\$136,540.08	\$27,308.02	\$0.00	20.00%
Campaign Center Inc (The)	Manor Park Seniors Ltd	2	Interim	\$18,335.00	\$3,667.00	\$0.00	20.00%
Campaign Center Inc (The)	Nassau County Council Veterans of Foreign Wars of the United States Inc	2	Interim	\$124,631.00	\$24,926.20	\$0.00	20.00%
Campaign Center Inc (The)	New York State Association of Chiefs of Police Inc	4	Interim	\$69,608.00	\$16,009.84	\$0.00	23.00%
Campaign Center Inc (The)	Suffolk County Council Veterans of Foreign Wars of the United States Inc	2	Interim	\$153,103.72	\$22,965.55	\$0.00	15.00%
Campaign Center Inc (The)	Suffolk County Detachment Marine Corps League	2	Interim	\$107,796.56	\$16,639.60	\$0.00	15.44%
Campaign Center Inc (The)	Suffolk County Police Athletic League Inc	2	Interim	\$112,612.00	\$28,153.00	\$0.00	25.00%
Campaign Headquarters Inc	Badge and Shield Club Inc	7	Closing	\$81,833.00	\$22,913.00	\$0.00	28.00%
Campaign Headquarters Inc	Buffalo Police Benevolent Association Inc	7	Closing	\$136,735.50	\$42,388.00	\$0.00	31.00%

TABLE 2: PROFESSIONAL FUND RAISERS - ALPHABETICAL ORDER

PROFESSIONAL FUND RAISER	CHARITABLE ORGANIZATION	GEO. AREA	RE- PORT TYPE	GROSS RECEIPTS	NET TO CHARITY	UNCOL- LECTED PLEDGES	% TO CHAR- ITY
Campaign Headquarters Inc	Buffalo Police Benevolent Association Inc	7	Closing	\$47,881.50	\$9,576.30	\$0.00	20.00%
Campaign Headquarters Inc	Deputy Sheriffs' Association of Niagara County Inc	7	Closing	\$78,390.50	\$15,678.10	\$0.00	20.00%
Campaign Headquarters Inc	Deputy Sheriffs' Association of Niagara County Inc	7	Closing	\$62,655.50	\$15,663.80	\$0.00	25.00%
Campaign Headquarters Inc	Erie Mounted Division Inc	7	Closing	\$19,364.00	\$3,485.52	\$0.00	18.00%
Campaign Headquarters Inc	Erie Mounted Division Inc	7	Closing	\$83,441.00	\$20,860.25	\$0.00	25.00%
Capital District Callers Inc	American Legion-Sergeant Walter Adams Post #1021	4	Closing	\$25,213.00	\$12,606.50	\$0.00	50.00%
Capital District Callers Inc	Captain William Dale O'Brien Detachment Marine Corps League	4	Interim	\$20,644.00	\$10,322.00	\$0.00	50.00%
Capital District Callers Inc	Cornerstone Soup Kitchen & Food Pantry Inc	4	Interim	\$150,715.00	\$75,357.50	\$0.00	50.00%
Capital District Callers Inc	Defeat Diabetes Foundation Inc	8	Interim	\$79,748.00	\$35,886.60	\$0.00	45.00%
Capital District Callers Inc	Electric City Detachment Marine Corps League	4	Interim	\$14,697.00	\$7,348.50	\$0.00	50.00%
Capital District Callers Inc	Food Pantries for the Capital District Inc	4	Interim	\$333,838.00	\$200,302.80	\$0.00	60.00%
Capital District Callers Inc	Hunger Action Network of New York State	4	Interim	\$149,038.00	\$81,970.90	\$0.00	55.00%
Capital District Callers Inc	National Federation of the Blind of New York State Inc	1	Interim	\$121,735.00	\$38,955.20	\$0.00	32.00%
Capital District Callers Inc	Northeast Mobile Search & Rescue Inc	4	Interim	\$65,070.00	\$32,535.00	\$0.00	50.00%
Capital District Callers Inc	Stop the Violence Inc	4	Interim	\$92,920.00	\$46,460.00	\$0.00	50.00%
Capital District Callers Inc	Troy Detachment Marine Corps League Inc	4	Interim	\$20,644.00	\$10,322.00	\$0.00	50.00%
Capital District Callers Inc	United Breast Cancer Foundation	2	Interim	\$158,821.00	\$79,410.50	\$0.00	50.00%
Capital District Callers Inc	Waterford Emergency Team Inc	4	Interim	\$46,484.00	\$23,242.00	\$0.00	50.00%

TABLE 2: PROFESSIONAL FUND RAISERS - ALPHABETICAL ORDER

PROFESSIONAL FUND RAISER	CHARITABLE ORGANIZATION	GEO. AREA	RE- PORT TYPE	GROSS RECEIPTS	NET TO CHARITY	UNCOL- LECTED PLEDGES	% TO CHAR- ITY
Capitol Resources Inc	New York State Right to Life Committee Inc	4	Closing	\$35,935.50	\$16,750.50	\$17,605.00	46.61%
•	Cheektowaga Police Captains and Lieutenants Association						
Civic Partners Inc	Inc	7	Interim	\$47,214.00	\$14,164.20	\$0.00	30.00%
Civic Partners Inc	Cyprus Temple of the A A O N M S of Albany New York	4	Closing	\$14,150.00	\$3,538.00	\$0.00	25.00%
Civic Partners Inc	Erie County Association of Chiefs of Police Inc	7	Interim	\$40,756.00	\$15,000.00	\$0.00	36.80%
Civic Partners Inc	Glens Falls Police Benevolent Association	4	Interim	\$24,375.00	\$6,500.00	\$0.00	26.67%
Civic Partners Inc	New York State Association of Chiefs of Police Inc	4	Interim	\$293,922.00	\$102,872.00	\$0.00	35.00%
Civic Partners Inc	Oriental Temple A A O N M S	4	Closing	\$120,000.00	\$30,000.00	\$0.00	25.00%
Civic Partners Inc	Police Captains & Lieutenants Association of Erie County Inc	7	Interim	\$36,376.00	\$19,000.00	\$0.00	52.23%
Civic Partners Inc	Schenectady County Sheriffs Benevolent Association	4	Closing	\$22,755.00	\$6,826.50	\$0.00	30.00%
Community Advertising Inc	Allegany County Deputy Sheriffs Association Inc	7	Interim	\$53,340.00	\$20,269.20	\$0.00	38.00%
Community Advertising Inc	Bath Police Benevolent Association	6	Interim	\$36,990.00	\$12,946.50	\$0.00	35.00%
Community Advertising Inc	Broome County Humane Society and Relief Association	5	Interim	\$25,430.00	\$7,629.00	\$0.00	30.00%
Community Advertising Inc	Cattaraugus County Sheriff's Employees' Benevolent Association	7	Interim	\$68,355.00	\$23,924.25	\$0.00	35.00%
Community Advertising Inc	Chemung County Deputy Sheriff's Association	6	Interim	\$68,685.00	\$28,847.70	\$0.00	42.00%
Community Advertising Inc	Chenango County Law Enforcement Association	5	Interim	\$45,090.00	\$15,781.50	\$0.00	35.00%
Community Advertising Inc	Crystal City Police Benevolent Association Inc	6	Interim	\$48,390.00	\$18,388.20	\$0.00	38.00%
Community Advertising Inc	Deputies Association of the County of Steuben	6	Interim	\$62,040.00	\$27,918.00	\$0.00	45.00%
Community Advertising Inc	Elmira Heights Police Benevolent Association Inc	6	Interim	\$39,015.00	\$15,606.00	\$0.00	40.00%

TABLE 2: PROFESSIONAL FUND RAISERS - ALPHABETICAL ORDER

PROFESSIONAL FUND RAISER	CHARITABLE ORGANIZATION	GEO. AREA	RE- PORT TYPE	GROSS RECEIPTS	NET TO CHARITY	UNCOL- LECTED PLEDGES	% TO CHAR- ITY
Community Advertising Inc	Endicott Police Benevolent Association Inc	5	Interim	\$35,030.00	\$13,311.40	\$0.00	38.00%
Community Advertising Inc	Horseheads Police Benevolent Association Inc	6	Interim	\$66,295.00	\$29,832.75	\$0.00	45.00%
Community Advertising Inc	Horseheads Police Benevolent Association Inc	6	Interim	\$66,770.00	\$30,046.50	\$0.00	45.00%
Community Advertising Inc	Ithaca Police Benevolent Association	5	Interim	\$45,615.00	\$18,246.00	\$0.00	40.00%
Community Advertising Inc	New York Finger Lakes Region Police Officers Local #195 of the AFSCME AFL-CIO	5	Interim	\$62,370.00	\$26,819.10	\$0.00	43.00%
Community Advertising Inc	New York Finger Lakes Region Police Officers Local #195 of the AFSCME AFL-CIO	5	Closing	\$62,710.00	\$26,965.30	\$0.00	43.00%
Community Advertising Inc	Oneonta Police Benevolent Association	5	Interim	\$53,095.00	\$20,176.01	\$0.00	38.00%
Community Advertising Inc	Otsego County Deputy Sheriffs Police Benevolent Association	5	Interim	\$52,285.00	\$18,299.75	\$0.00	35.00%
Community Advertising Inc	Owego Police Benevolent Association	5	Closing	\$36,575.00	\$12,801.25	\$0.00	35.00%
Community Advertising Inc	Tompkins County Deputy Sheriffs' Association Inc	5	Interim	\$56,055.00	\$28,027.50	\$0.00	50.00%
Community Advertising Inc	Vestal Police Benevolent Association Inc	5	Interim	\$64,590.00	\$24,544.20	\$0.00	38.00%
Community Services Inc	Croton Police Association Inc	3	Closing	\$46,822.00	\$19,665.24	\$0.00	42.00%
Community Services Inc	Putnam County Sheriff's Department Police Benevolent Association	3	Closing	\$47,554.00	\$20,923.76	\$0.00	44.00%
Community Services Inc	Putnam County Volunteer Fireman's Association Inc	3	Interim	\$64,080.00	\$23,709.60	\$0.00	37.00%
Community Strategies Inc	Firefighters Charitable Foundation Inc	2	Closing	\$675.00	\$121.50	\$0.00	18.00%
ComNet Marketing Group Inc	American Association for the Advancement of Science	8	Closing	\$26,722.00	\$5,204.36	\$0.00	19.48%
ComNet Marketing Group Inc	Historic Hudson Valley	3	Interim	\$5,800.00	-\$1,951.05	\$3,322.50	-33.64%
ComNet Marketing Group Inc	Longwood Gardens Inc	8	Interim	\$141,740.00	\$87,744.07	\$0.00	61.90%

TABLE 2: PROFESSIONAL FUND RAISERS - ALPHABETICAL ORDER

PROFESSIONAL FUND RAISER	CHARITABLE ORGANIZATION	GEO. AREA	RE- PORT TYPE	GROSS RECEIPTS	NET TO CHARITY	UNCOL- LECTED PLEDGES	% TO CHAR- ITY
ComNet Marketing Group Inc	Maritime Aquarium of Norwalk Inc	8	Closing	\$24,290.00	\$7,844.30	\$0.00	32.29%
ComNet Marketing Group Inc	Mountain Lake Public Telecommunications Council Inc	4	Interim	\$24,328.23	\$21,172.11	\$0.00	87.03%
ComNet Marketing Group Inc	Museum of Science	8	Interim	\$26,146.00	\$8,755.81	\$0.00	33.49%
ComNet Marketing Group Inc	National World War II Museum Inc	8	Closing	\$5,403.00	\$441.56	\$0.00	8.17%
ComNet Marketing Group Inc	New York Botanical Garden	1	Interim	\$74,833.00	\$53,684.08	\$0.00	71.74%
ComNet Marketing Group Inc	People for the American Way	8	Interim	\$144,268.50	\$44,800.00	\$0.00	31.05%
ComNet Marketing Group Inc	Project Hope-The People-to-People Health Foundation Inc	8	Closing	\$2,590.00	-\$1,590.00	\$0.00	-61.39%
ComNet Marketing Group Inc	Trustees of the Corcoran Gallery of Art	8	Interim	\$9,222.27	\$2,304.01	\$0.00	24.98%
ComNet Marketing Group Inc	Vermont ETV Inc	8	Interim	\$43,852.00	\$23,937.60	\$0.00	54.59%
ComNet Marketing Group Inc	Wilderness Society	8	Interim	\$170,536.00	\$94,687.11	\$0.00	55.52%
ComNet Marketing Group Inc	Woodrow Wilson National Fellowship Foundation	8	Closing	\$8,780.59	\$2,838.46	\$0.00	32.33%
ComNet Marketing Group Inc	WSKG Public Telecommunications Council	5	Interim	\$4,063.22	\$1,928.05	\$0.00	47.45%
Confluent Impact Communications LLC	Long Island Coalition for Life Educational Trust Fund	2	Closing	\$12,816.00	\$8,626.00	\$3,223.00	67.31%
Contract Communications Inc	Children's Cancer Recovery Foundation	8	Interim	\$867,623.00	\$151,834.00	\$64,400.00	17.50%
Contract Communications Inc	Operation Lookout National Center for Missing Youth	8	Closing	\$60,490.00	\$9,074.00	\$6,500.00	15.00%
Contract Communications Inc	Wishing Well Foundation USA Inc	8	Interim	\$395,283.00	\$51,387.00	\$22,510.00	13.00%
Corporations for Character LC	Cancer Fund of America Inc	8	Interim	\$542,225.49	\$92,336.02	\$0.00	17.03%
Corporations for Character LC	Fraternal Order of Police Empire State Lodge Inc	2	Interim	\$257,176.47	\$69,437.65	\$1,663,405.26	27.00%

TABLE 2: PROFESSIONAL FUND RAISERS - ALPHABETICAL ORDER

PROFESSIONAL FUND RAISER	CHARITABLE ORGANIZATION	GEO. AREA	RE- PORT TYPE	GROSS RECEIPTS	NET TO CHARITY	UNCOL- LECTED PLEDGES	% TO CHAR- ITY
Corporations for Character LC	Operation Lookout National Center for Missing Youth	8	Interim	\$65,829.04	\$9,874.36	\$22,958.00	15.00%
Crown Management Systems LLC	American Children's Society Inc	8	Interim	\$42,934.00	\$6,869.44	\$0.00	16.00%
Crown Management Systems LLC	Caring For Our Children Foundation	8	Interim	\$23,576.50	\$3,772.24	\$0.00	16.00%
Crown Management Systems LLC	Coalition Against Breast Cancer Inc	2	Closing	\$23,496.56	\$4,699.31	\$0.00	20.00%
Crown Management Systems LLC	Operation Lookout National Center for Missing Youth	8	Interim	\$32,230.00	\$5,156.80	\$0.00	16.00%
Crown Management Systems LLC	Police Conference of New York Inc	4	Closing	\$14,330.00	\$2,364.45	\$0.00	16.50%
Crown Management Systems LLC	VietNow National Headquarters Inc	8	Interim	\$85,836.18	\$12,875.43	\$0.00	15.00%
D & D Telemarketing Inc	Suffolk County Detective Investigators Police Benevolent Association	2	Interim	\$85,741.00	\$30,009.35	\$0.00	35.00%
D & D Telemarketing Inc	Suffolk County Police Athletic League Inc	2	Closing	\$108,636.00	\$43,454.40	\$0.00	40.00%
D & D Telemarketing Inc	Suffolk County Police Memorial Fund Inc	2	Closing	\$130,560.00	\$52,224.00	\$0.00	40.00%
DCM Inc	Amnesty International of the USA Inc	1	Closing	\$168,720.00	\$135,026.25	\$0.00	80.03%
DCM Inc	Ballet Theatre Foundation Inc	1	Closing	\$767,597.00	\$565,153.11	\$0.00	73.63%
DCM Inc	Boston Ballet Inc	8	Closing	\$489,166.00	\$318,579.80	\$0.00	65.13%
DCM Inc	Boston Ballet Inc	8	Closing	\$177,283.00	\$74,442.47	\$0.00	41.99%
DCM Inc	Boston Ballet Inc	8	Closing	\$504,527.00	\$322,281.95	\$0.00	63.88%
DCM Inc	Brooklyn Institute of Arts and Sciences	1	Closing	\$10,750.00	-\$10,941.52	\$0.00	-101.78%
DCM Inc	Friends of the High Line Inc	1	Closing	\$18,195.00	\$13,695.00	\$0.00	75.27%
DCM Inc	Jazz at Lincoln Center Inc	1	Closing	\$45,130.00	\$13,555.92	\$0.00	30.04%

TABLE 2: PROFESSIONAL FUND RAISERS - ALPHABETICAL ORDER

PROFESSIONAL FUND RAISER	CHARITABLE ORGANIZATION	GEO.		GROSS RECEIPTS	NET TO CHARITY	UNCOL- LECTED PLEDGES	% TO CHAR- ITY
DCM Inc	Jazz at Lincoln Center Inc	1	Closing	\$189,955.90	\$105,704.04	\$0.00	55.65%
DCM Inc	People for the American Way	8	Interim	\$1,450.00	\$915.85	\$0.00	63.16%
DCM Inc	People for the American Way	8	Closing	\$11,250.00	\$9,305.55	\$0.00	82.72%
DCM Inc	Philharmonic-Symphony Society of New York Inc	1	Interim	\$2,027,213.25	\$1,440,721.45	\$0.00	71.07%
DCM Inc	Rochester Philharmonic Orchestra Inc	6	Closing	\$125,909.10	\$73,640.46	\$0.00	58.49%
DCM Inc	San Francisco Opera Association	8	Closing	\$1,831,484.00	\$1,358,807.54	\$0.00	74.19%
DialAmerica Marketing Inc	Mothers Against Drunk Driving	8	Interim	\$640,954.96	\$148,251.44	\$414,286.04	23.13%
Directele Inc	Ten Lives Club Inc	7	Closing	\$92,864.10	\$31,573.79	\$0.00	34.00%
Directele Inc	Woman to Woman Breast Cancer Foundation Inc	8	Interim	\$78,600.03	\$27,510.01	\$0.00	35.00%
Directline Technologies Inc	Foundation Fighting Blindness Inc	8	Closing	\$40,848.00	\$3,498.00	\$15,205.00	8.56%
Directline Technologies Inc	MedicAlert Foundation United States Inc	8	Closing	\$166,551.00	\$67,732.00	\$36,963.00	40.67%
Directline Technologies Inc	MedicAlert Foundation United States Inc	8	Closing	\$244,070.00	\$121,670.00	\$34,763.00	49.85%
Division 1 Calling Center Inc	Eastchester Police Benevolent Association	3	Interim	\$20,175.00	\$7,061.25	\$0.00	35.00%
Division 1 Calling Center Inc	New York Veteran Police Association Inc	2	Closing	\$5,720.00	\$1,315.60	\$0.00	23.00%
Division 1 Calling Center Inc	Police Association of the City of Yonkers Inc	3	Interim	\$92,334.00	\$32,316.90	\$0.00	35.00%
Division 1 Calling Center Inc	Police Athletic League of Yonkers Foundation Inc	3	Interim	\$72,635.00	\$25,422.25	\$0.00	35.00%
Division 1 Calling Center Inc	Police Benevolent Association of the City of White Plains Inc	3	Interim	\$71,430.00	\$28,572.00	\$0.00	40.00%
Division 1 Calling Center Inc	Police Fresh Air Fund of Westchester County Inc	3	Interim	\$12,014.00	\$3,604.20	\$0.00	30.00%

TABLE 2: PROFESSIONAL FUND RAISERS - ALPHABETICAL ORDER

PROFESSIONAL FUND RAISER	CHARITABLE ORGANIZATION	GEO. AREA	RE- PORT TYPE	GROSS RECEIPTS	NET TO CHARITY	UNCOL- LECTED PLEDGES	% TO CHAR- ITY
Division 1 Calling Center Inc	Uniformed Firefighters Association of the City of Mount Vernon NY Inc	3	Interim	\$49,897.50	\$17,464.13	\$0.00	35.00%
Division 1 Canning Center Inc	verion ivi me	3	mem	ψ+2,027.30	Ψ17,404.13	ψ0.00	33.0070
Donor Care Center Inc	American Breast Cancer Foundation Inc	8	Closing	\$65.00	-\$1,912.50	\$80.00	-2942.31%
Donor Care Center Inc	American Indian College Fund	8	Closing	\$62,597.40	\$7,841.10	\$41,374.57	12.53%
Donor Care Center Inc	Appalachia Service Project Inc	8	Closing	\$4,755.00	-\$4,564.94	\$5,605.00	-96.00%
Donor Care Center Inc	Christian Advocates Serving Evangelism Inc	8	Closing	\$886,068.53	\$671,179.99	\$886,813.80	75.75%
Donor Care Center Inc	Concerned Women for America	8	Closing	\$101,537.67	\$12,257.70	\$67,634.00	12.07%
Donor Care Center Inc	Concerned Women for America Legislative Action Committee	8	Closing	\$152,018.80	-\$173,260.62	\$254,645.00	-113.97%
Donor Care Center Inc	Cross International Inc	8	Closing	\$91,786.65	-\$4,292.81	\$55,283.50	-4.68%
Donor Care Center Inc	Ducks Unlimited Inc	8	Closing	\$25,009.49	-\$25,932.02	\$76,675.47	-103.69%
Donor Care Center Inc	Epilepsy Foundation of America	8	Closing	\$39,962.00	-\$1,025.00	\$25,552.00	-2.56%
Donor Care Center Inc	Foundation for a Christian Civilization Inc	8	Closing	\$138,153.02	-\$45,312.31	\$86,710.00	-32.80%
Donor Care Center Inc	FreedomWorks Inc	8	Closing	\$42,183.36	\$27,462.83	\$39,708.20	65.10%
Donor Care Center Inc	Project Hope-The People-to-People Health Foundation Inc	8	Closing	\$41,378.85	-\$16,879.09	\$4,429.00	-40.79%
Donor Care Center Inc	Save the Children Federation Inc	8	Closing	\$190,918.50	-\$42,731.21	\$76,209.00	-22.38%
Donor Care Center Inc	SOS Childrens Villages USA Inc	8	Closing	\$4,782.00	-\$9,395.90	\$4,860.15	-196.48%
Donor Care Center Inc	U S Citizens Association	8	Closing	\$5,867.50	-\$900.62	\$12,350.00	-15.35%
Donor Care Center Inc	USA Shooting Inc	8	Closing	\$9,625.00	-\$2,653.35	\$6,208.50	-27.57%
Donor Care Center Inc	World Society for the Protection of Animals	8	Closing	\$15,102.00	\$1,007.00	\$7,608.00	6.67%

TABLE 2: PROFESSIONAL FUND RAISERS - ALPHABETICAL ORDER

PROFESSIONAL FUND RAISER	CHARITABLE ORGANIZATION	GEO. AREA	RE- PORT TYPE	GROSS RECEIPTS	NET TO CHARITY	UNCOL- LECTED PLEDGES	% TO CHAR- ITY
Donor Services Group LLC	American Civil Liberties Union Foundation Inc	1	Closing	\$275,575.05	\$238,209.84	\$89,044.95	86.44%
Donor Services Group LLC	American Diabetes Association Inc	8	Closing	\$29,343.00	-\$30,265.87	\$35,821.00	-103.15%
Donor Services Group LLC	American Society for the Prevention of Cruelty to Animals	1	Closing	\$2,322,588.35	\$1,262,633.11	\$2,231,159.00	54.36%
Donor Services Group LLC	AmeriCares Foundation Inc	8	Closing	\$2,112,228.03	\$1,856,983.65	\$34,705.00	87.92%
Donor Services Group LLC	Amnesty International of the USA Inc	1	Closing	\$159,005.00	\$79,564.44	\$95,895.00	50.04%
Donor Services Group LLC	Colonial Williamsburg Foundation	8	Interim	\$434,714.00	\$223,446.00	\$228,594.00	51.40%
Donor Services Group LLC	Consumers Union of United States Inc	3	Interim	\$328,155.00	\$170,492.57	\$21,393.00	51.95%
Donor Services Group LLC	Cooperative for Assistance and Relief Everywhere Inc	8	Closing	\$383,468.00	\$72,368.86	\$173,548.00	18.87%
Donor Services Group LLC	Earthjustice	8	Closing	\$85,311.00	\$16,330.52	\$40,485.00	19.14%
Donor Services Group LLC	Foundation Fighting Blindness Inc	8	Closing	\$29,952.00	-\$2,010.92	\$21,153.00	-6.71%
Donor Services Group LLC	Green America	8	Closing	\$99,197.00	\$23,313.10	\$1,649.00	23.50%
Donor Services Group LLC	Heifer Project International Inc	8	Closing	\$861,070.00	\$515,339.80	\$141,732.00	59.85%
Donor Services Group LLC	Human Rights Campaign Inc	8	Closing	\$700,497.00	\$316,065.88	\$346,889.00	45.12%
Donor Services Group LLC	Humane Society of the United States Inc	8	Closing	\$1,084,515.00	\$175,765.45	\$2,037,137.00	16.21%
Donor Services Group LLC	International Rescue Committee Inc	1	Closing	\$115,115.00	-\$9,594.38	\$86,518.00	-8.33%
Donor Services Group LLC	Jane Goodall Institute for Wildlife Research, Education and Conservation	8	Closing	\$6,019.00	\$1,831.92	\$9,311.00	30.44%
Donor Services Group LLC	League of Women Voters of the United States	8	Closing	\$114,397.00	\$61,715.82	\$27,927.00	53.95%
Donor Services Group LLC	Medecins Sans Frontieres USA Inc	1	Closing	\$316,308.00	\$184,155.44	\$221,575.00	58.22%

TABLE 2: PROFESSIONAL FUND RAISERS - ALPHABETICAL ORDER

PROFESSIONAL FUND RAISER	CHARITABLE ORGANIZATION	GEO. AREA	RE- PORT TYPE	GROSS RECEIPTS	NET TO CHARITY	UNCOL- LECTED PLEDGES	% TO CHAR- ITY
Donor Services Group LLC	Memorial Sloan-Kettering Cancer Center	1	Closing	\$721,706.00	\$300,237.30	\$173,809.00	41.60%
Donor Services Group LLC	Mercy Corps	8	Closing	\$493,179.00	\$198,579.92	\$225,881.00	40.27%
Donor Services Group LLC	NARAL Pro-Choice America	8	Closing	\$214,501.00	\$119,309.73	\$41,624.00	55.62%
Donor Services Group LLC	National Audubon Society Inc	1	Closing	\$165,402.00	\$4,191.46	\$65,626.00	2.53%
Donor Services Group LLC	National Parks Conservation Association	8	Closing	\$415,990.00	-\$69,579.26	\$300,181.00	-16.73%
Donor Services Group LLC	National Trust for Historic Preservation in the United States	8	Closing	\$164,194.00	\$51,145.79	\$102,775.00	31.15%
Donor Services Group LLC	National Wildlife Federation	8	Closing	\$185,356.09	-\$329,746.69	\$478,874.91	-177.90%
Donor Services Group LLC	Natural Resources Defense Council Inc	1	Closing	\$350,047.20	\$68,989.42	\$167,233.00	19.71%
Donor Services Group LLC	Nature Conservancy Inc	8	Interim	\$1,497,253.14	\$91,833.60	\$761,358.86	6.13%
Donor Services Group LLC	Ocean Conservancy Inc	8	Closing	\$134,097.00	\$3,516.31	\$82,387.00	2.62%
Donor Services Group LLC	Oxfam America Inc	8	Closing	\$698,388.07	\$366,570.36	\$177,103.93	52.49%
Donor Services Group LLC	Parents, Families and Friends of Lesbians and Gays Inc	8	Closing	\$68,655.00	\$28,299.50	\$16,576.00	41.22%
Donor Services Group LLC	People for the Ethical Treatment of Animals Inc	8	Closing	\$628,269.00	\$87,463.68	\$622,658.00	13.92%
Donor Services Group LLC	Physicians Committee for Responsible Medicine Inc	8	Closing	\$98,383.00	\$5,104.92	\$72,931.00	5.19%
Donor Services Group LLC	Planned Parenthood Action Fund Inc	1	Interim	\$15,575.00	\$13,148.58	\$5,550.00	84.42%
Donor Services Group LLC	Planned Parenthood Federation of America Inc	1	Interim	\$582,622.88	\$265,974.56	\$799,917.12	45.65%
Donor Services Group LLC	Project Hope-The People-to-People Health Foundation Inc	8	Closing	\$61,526.00	\$11,439.86	\$71,366.00	18.59%
Donor Services Group LLC	Sierra Club	8	Closing	\$800,647.31	\$572,695.99	\$0.00	71.53%

TABLE 2: PROFESSIONAL FUND RAISERS - ALPHABETICAL ORDER

PROFESSIONAL FUND RAISER	CHARITABLE ORGANIZATION	GEO. AREA	RE- PORT TYPE	GROSS RECEIPTS	NET TO CHARITY	UNCOL- LECTED PLEDGES	% TO CHAR- ITY
Donor Services Group LLC	Sierra Club	8	Closing	\$520,278.13	\$284,102.48	\$0.00	54.61%
Donor Services Group LLC	Southern Poverty Law Center Inc	8	Interim	\$73,871.00	\$22,325.12	\$50,475.00	30.22%
Donor Services Group LLC	Southern Poverty Law Center Inc	8	Closing	\$20,502.00	\$6,237.34	\$17,033.00	30.42%
Donor Services Group LLC	Union of Concerned Scientists Inc	8	Closing	\$90,041.00	\$28,935.74	\$31,464.00	32.14%
Donor Services Group LLC	United States Association for United Nations High Commissioner for Refugees	8	Closing	\$171,452.00	\$105,878.58	\$0.00	61.75%
Donor Services Group LLC	United States Association for United Nations High Commissioner for Refugees	8	Closing	\$57,672.00	\$25,827.41	\$45,464.00	44.78%
Donor Services Group LLC	United States Olympic Committee	8	Interim	\$273,099.00	\$62,058.00	\$391,604.00	22.72%
Donor Services Group LLC	Western Pennsylvania Conservancy	8	Closing	\$34,538.00	-\$15,290.67	\$20,133.00	-44.27%
Donor Services Group LLC	Wilderness Society	8	Closing	\$15,835.00	\$10,080.76	\$6,735.00	63.66%
Donor Services Group LLC	World Wildlife Fund Inc	8	Closing	\$517,964.10	\$148,826.82	\$205,193.90	28.73%
Fundraising Services Inc	World Wildlife Fund Inc	8	Closing	\$53,320.00	\$29,468.00	\$0.00	55.27%
Gelmar Ltd	Shiloh International Ministries	8	Closing	\$10,483.00	\$2,096.60	\$0.00	20.00%
Gelmar Ltd	Shiloh International Ministries	8	Closing	\$38,900.00	\$7,780.00	\$0.00	20.00%
George Carden Circus International Inc	Media Shrine Temple	5	Closing	\$70,097.30	\$6,500.00	\$2,640.00	9.27%
GiveRight Inc	Heritage Foundation Inc (DC)	8	Closing	\$7,162,060.00	\$5,292,293.08	\$1,335,701.00	73.89%
GiveRight Inc	Media Research Center Inc	8	Closing	\$9,214.00	-\$1,757.33	\$13,737.00	-19.07%
Gordon and Schwenkmeyer Inc	American Association of University Women Inc	8	Interim	\$78,060.00	\$7,887.95	\$51,578.00	10.10%
Gordon and Schwenkmeyer Inc	Amnesty International of the USA Inc	1	Closing	\$102,795.00	-\$41,425.40	\$62,022.00	-40.30%

TABLE 2: PROFESSIONAL FUND RAISERS - ALPHABETICAL ORDER

PROFESSIONAL FUND RAISER	CHARITABLE ORGANIZATION	GEO. AREA	RE- PORT TYPE	GROSS RECEIPTS	NET TO CHARITY	UNCOL- LECTED PLEDGES	% TO CHAR- ITY
Cardan and Calamanhan and Inc	Essimon at America I	0	Clasias	¢5 790 00	\$705.72	64.770.00	12.560/
Gordon and Schwenkmeyer Inc	Environment America Inc  Jane Goodall Institute for Wildlife Research, Education and	8	Closing	\$5,780.00	\$725.73	\$4,770.00	12.56%
Gordon and Schwenkmeyer Inc	Conservation	8	Closing	\$24,065.00	\$2,361.06	\$30,890.00	9.81%
Gordon and Schwenkmeyer Inc	League of Conservation Voters Inc	8	Interim	\$88,796.00	\$9,462.41	\$37,379.50	10.66%
Gordon and Schwenkmeyer Inc	League of Women Voters of the United States	8	Interim	\$70,638.00	\$26,607.46	\$25,554.00	37.67%
Gordon and Schwenkmeyer Inc	NARAL Pro-Choice America	8	Closing	\$191,578.00	\$22,855.78	\$86,077.00	11.93%
Gordon and Schwenkmeyer Inc	National Organization for Women-New York State Inc	4	Interim	\$134,362.00	\$65,372.30	\$31,538.00	48.65%
Gordon and Schwenkmeyer Inc	New York Cares Inc	1	Interim	\$98,585.00	\$71,453.22	\$2,316.00	72.48%
Gordon and Schwenkmeyer Inc	New York Cares Inc	1	Closing	\$49,015.00	\$35,312.19	\$6,320.00	72.04%
Gordon and Schwenkmeyer Inc	New York State Tenants & Neighbors Coalition Inc	1	Interim	\$44,741.00	\$28,365.11	\$5,742.00	63.40%
Gordon and Schwenkmeyer Inc	New York State Tenants & Neighbors Information Service Inc	1	Interim	\$14,538.00	\$8,618.05	\$2,615.00	59.28%
Gordon and Schwenkmeyer Inc	People for the American Way	8	Interim	\$25,367.11	-\$9,420.83	\$12,892.89	-37.14%
Gordon and Schwenkmeyer Inc	People for the American Way	8	Closing	\$2,604.00	-\$2,387.84	\$12,892.89	-91.70%
Gordon and Schwenkmeyer Inc	Planned Parenthood Federation of America Inc	1	Closing	\$495,700.00	\$81,682.54	\$227,426.00	16.48%
Gordon and Schwenkmeyer Inc	United Farm Workers of America	8	Interim	\$263,305.06	\$123,365.55	\$157,647.94	46.85%
Gordon and Schwenkmeyer Inc	Wilderness Society	8	Closing	\$45,033.00	-\$5,379.00	\$27,438.00	-11.94%
Gordon and Schwenkmeyer Inc	Women's Campaign Forum	8	Closing	\$3,601.00	\$2,331.10	\$656.00	64.73%
Green Point Call Center Services Inc	HonestReporting.com Inc	8	Closing	\$11,625.00	\$8,700.00	\$0.00	74.84%
Green Point Call Center Services Inc	Jewish National Fund (Keren Kayemeth LeIsrael) Inc	1	Closing	\$476,108.00	\$373,730.00	\$0.00	78.50%

TABLE 2: PROFESSIONAL FUND RAISERS - ALPHABETICAL ORDER

PROFESSIONAL FUND RAISER	CHARITABLE ORGANIZATION	GEO. AREA	RE- PORT TYPE	GROSS RECEIPTS	NET TO CHARITY	UNCOL- LECTED PLEDGES	% TO CHAR- ITY
Guaranteed Integrity Inc	American's Helping Veterans Corporation	8	Closing	\$141,440.56	\$28,288.11	\$0.00	20.00%
Guaranteed Integrity Inc	Cicero Police Benevolent Association Inc	5	Closing	\$41,164.00	\$11,525.92	\$0.00	28.00%
Guaranteed Integrity Inc	Southside Cyclones Football Club Inc	6	Closing	\$45,338.00	\$13,601.40	\$0.00	30.00%
Guaranteed Integrity Inc	Southwestern Association Volunteer Firemen of New York Inc	7	Interim	\$61,036.00	\$15,259.00	\$0.00	25.00%
Guaranteed Integrity Inc	Vietnam Veterans of Central New York Foundation	5	Interim	\$121,848.35	\$23,777.25	\$0.00	19.51%
Guaranteed Integrity Inc	Western NY Volunteer Firemens Association	7	Closing	\$74,414.00	\$18,603.50	\$0.00	25.00%
Haines & Company Inc	Leukemia and Lymphoma Society Inc	3	Closing	\$809,948.00	\$393,315.00	\$0.00	48.56%
Haines & Company Inc	March of Dimes Foundation	3	Closing	\$694,535.00	\$392,707.00	\$0.00	56.54%
Harris Connect LLC	American College	8	Interim	\$86,776.50	-\$48,437.25	\$137,468.50	-55.82%
Harris Connect LLC	American Medical Association Foundation	8	Closing	\$2,860.00	-\$8,690.00	\$5,937.00	-303.85%
Harris Connect LLC	Association of the Graduates of the United States Military Academy	3	Closing	\$497,450.00	\$325,788.67	\$106,210.50	65.49%
Harris Connect LLC	Beth Israel Deaconess Medical Center Inc	8	Interim	\$10,960.00	-\$46,318.40	\$29,125.00	-422.61%
Harris Connect LLC	Beth Israel Deaconess Medical Center Inc	8	Closing	\$42,882.00	-\$55,652.05	\$0.00	-129.78%
Harris Connect LLC	Make It Right Foundation	8	Closing	\$55,373.50	-\$140,562.98	\$0.00	-253.85%
Harris Connect LLC	National Psoriasis Foundation	8	Closing	\$56,470.00	\$34,161.16	\$55,990.00	60.49%
Harris Connect LLC	Navy League of the United States	8	Closing	\$26,062.97	-\$7,912.89	\$85,133.97	-30.36%
Harris Connect LLC	Overlake School	8	Closing	\$12,093.65	-\$41,764.89	\$29,801.35	-345.35%
Harris Connect LLC	Principia Corporation	8	Interim	\$6,182.50	-\$102,673.46	\$44,195.28	-1660.71%

TABLE 2: PROFESSIONAL FUND RAISERS - ALPHABETICAL ORDER

PROFESSIONAL FUND RAISER	CHARITABLE ORGANIZATION	GEO.		GROSS RECEIPTS	NET TO CHARITY	UNCOL- LECTED PLEDGES	% TO CHAR- ITY
Harris Connect LLC	Sea Research Foundation Inc	8	Closing	\$32,714.50	-\$274,487.60	\$51,285.50	-839.04%
Harris Connect LLC	United States Coast Guard Academy Alumni Association Inc	8	Closing	\$327,658.00	\$267,339.12	\$18,084.30	81.59%
Harris Connect LLC	United States Equestrian Team Foundation Inc	8	Closing	\$80,719.12	-\$21,762.10	\$42,115.88	-26.96%
Harris Connect LLC	University of Texas M.D. Anderson Cancer Center	8	Closing	\$151,591.00	\$8,348.89	\$548,045.00	5.51%
Harris Direct	Amnesty International of the USA Inc	1	Interim	\$183,054.08	\$57,976.23	\$8,904.92	31.67%
Harris Direct	Food Bank for New York City	1	Interim	\$12,944.00	-\$2,375.28	\$12,838.00	-18.35%
Harris Direct	Medecins Sans Frontieres USA Inc	1	Interim	\$1,559,070.00	\$745,110.25	\$55,581.00	47.79%
Harris Direct	NARAL Pro-Choice America	8	Interim	\$237,193.00	\$52,111.10	\$95,337.00	21.97%
Harris Direct	People for the American Way	8	Interim	\$99,053.76	\$19,782.76	\$36,258.74	19.97%
Harris Direct	People for the American Way	8	Closing	\$4,347.00	-\$3,511.25	\$3,565.00	-80.77%
Harris Direct	Planetary Society	8	Closing	\$36,501.00	\$3,597.60	\$38,215.00	9.86%
Harris Direct	Planned Parenthood Federation of America Inc	1	Interim	\$79,590.00	-\$4,897.35	\$26,671.00	-6.15%
Harris Direct	Planned Parenthood Federation of America Inc	1	Closing	\$181,276.61	\$80,808.41	\$41,112.39	44.58%
Harris Direct	Sierra Club	8	Closing	\$26,615.00	\$13,327.00	\$0.00	50.07%
Harris Direct	Southern Poverty Law Center Inc	8	Closing	\$304,890.00	\$185,014.24	\$0.00	60.68%
Harris Direct	World Wildlife Fund Inc	8	Closing	\$114,582.00	\$62,260.80	\$27,499.00	54.34%
Heritage Company Inc (The)	Children's Wish Foundation International Inc	8	Interim	\$5,933,212.55	\$1,963,858.61	\$2,162,569.00	33.10%
Heritage Company Inc (The)	Empire State Association of the Deaf Inc	6	Interim	\$19,975.95	\$6,500.00	\$10,368.05	32.54%

TABLE 2: PROFESSIONAL FUND RAISERS - ALPHABETICAL ORDER

PROFESSIONAL FUND RAISER	CHARITABLE ORGANIZATION	GEO. AREA	RE- PORT TYPE	GROSS RECEIPTS	NET TO CHARITY	UNCOL- LECTED PLEDGES	% TO CHAR- ITY
Heritage Company Inc (The)	Enlisted Association of the New York National Guard	4	Interim	\$29,438.00	\$13,977.22	\$0.00	47.48%
Heritage Company Inc (The)	Mothers Against Drunk Driving	8	Interim	\$2,528,785.54	\$894,755.18	\$1,292,127.48	35.38%
Heritage Company Inc (The)	Mothers Against Drunk Driving	8	Interim	\$363,390.50	\$101,049.25	\$134,630.50	27.81%
Heritage Company Inc (The)	Multiple Sclerosis Association of America Inc	8	Interim	\$1,894,500.00	\$1,187,502.27	\$0.00	62.68%
Heritage Company Inc (The)	National Caregiving Foundation	8	Interim	\$534,776.37	\$106,955.27	\$368,019.96	20.00%
Heritage Company Inc (The)	National Children's Cancer Society Inc	8	Interim	\$2,643,834.17	\$1,096,201.76	\$1,268,235.00	41.46%
Heritage Company Inc (The)	Promenade Nationale Corporation	8	Interim	\$118,402.00	\$30,958.81	\$47,939.00	26.15%
Heritage Company Inc (The)	Special Olympics New York Inc	4	Closing	\$666,539.31	\$443,468.49	\$173,649.54	66.53%
Heritage Company Inc (The)	United Breast Cancer Foundation	2	Interim	\$832,903.88	\$249,871.17	\$733,475.62	30.00%
Hudson Bay Company of Illinois Inc	Equal Justice USA Inc	1	Interim	\$3,955.00	-\$3,885.00	\$0.00	-98.23%
Hudson Bay Company of Illinois Inc	Food and Water Watch	8	Interim	\$13,793.32	\$3,236.13	\$2,495.00	23.46%
Hudson Bay Company of Illinois Inc	Government Accountability Project Inc	8	Interim	\$82,101.00	\$27,302.40	\$0.00	33.25%
Hudson Bay Company of Illinois Inc	National Arbor Day Foundation	8	Closing	\$205.00	-\$645.24	\$0.00	-314.75%
Hudson Bay Company of Illinois Inc	Organic Consumers Association	8	Interim	\$327,712.00	\$150,337.55	\$100,017.00	45.87%
InfoCision Inc	Alzheimers Disease and Related Disorders Association Inc	8	Closing	\$301,843.22	\$118,720.30	\$0.00	39.33%
InfoCision Inc	American Diabetes Association Inc	8	Closing	\$2,604,975.02	\$1,221,857.18	\$0.00	46.90%
InfoCision Inc	American Diabetes Association Inc	8	Closing	\$521,742.10	\$258,338.08	\$0.00	49.51%
InfoCision Inc	American Heart Association Inc	8	Closing	\$1,388,965.62	\$471,550.66	\$0.00	33.95%

TABLE 2: PROFESSIONAL FUND RAISERS - ALPHABETICAL ORDER

PROFESSIONAL FUND RAISER	CHARITABLE ORGANIZATION	GEO. AREA		GROSS RECEIPTS	NET TO CHARITY	UNCOL- LECTED PLEDGES	% TO CHAR- ITY
InfoCision Inc	American Institute for Cancer Research Inc	8	Closing	\$837,249.00	\$179,063.00	\$0.00	21.39%
InfoCision Inc	American Institute for Cancer Research Inc	8	Closing	\$234,126.97	\$192,609.70	\$0.00	82.27%
InfoCision Inc	American Lebanese Syrian Associated Charities Inc	8	Interim	\$2,339,981.21	\$898,370.02	\$0.00	38.39%
InfoCision Inc	American Lung Association Inc	8	Closing	\$561,549.90	\$256,834.07	\$0.00	45.74%
InfoCision Inc	American Society for the Prevention of Cruelty to Animals	1	Closing	\$60,676.40	\$30,780.52	\$0.00	50.73%
InfoCision Inc	ChildFund International USA	8	Closing	\$3,504,661.00	\$3,197,521.63	\$0.00	91.24%
InfoCision Inc	Christian Advocates Serving Evangelism Inc	8	Closing	\$5,340,457.00	\$2,743,421.93	\$0.00	51.37%
InfoCision Inc	Citizens United	8	Closing	\$6,154,784.92	\$758,529.52	\$0.00	12.32%
InfoCision Inc	Citizens United	8	Closing	\$3,588,824.16	\$557,304.00	\$0.00	15.53%
InfoCision Inc	Concerned Women for America	8	Closing	\$1,907,566.00	\$935,619.24	\$0.00	49.05%
InfoCision Inc	Concerned Women for America Legislative Action Committee	8	Closing	\$125,909.76	\$0.00	\$0.00	0.00%
InfoCision Inc	Crohn's & Colitis Foundation of America Inc	1	Closing	\$87,738.00	\$50,987.59	\$0.00	58.11%
InfoCision Inc	Easter Seals Inc	8	Closing	\$1,900,573.39	\$262,203.77	\$0.00	13.80%
InfoCision Inc	Faith and Freedom Coalition Inc	8	Closing	\$1,479,896.08	\$51,349.46	\$0.00	3.47%
InfoCision Inc	Family Research Council Action	8	Closing	\$136,228.97	\$0.00	\$0.00	0.00%
InfoCision Inc	International Fellowship of Christians and Jews Inc	8	Closing	\$1,151,792.46	\$178,615.07	\$0.00	15.51%
InfoCision Inc	Leukemia and Lymphoma Society Inc	3	Interim	\$795,511.09	\$358,881.15	\$0.00	45.11%
InfoCision Inc	Leukemia and Lymphoma Society Inc	3	Closing	\$507,898.60	\$443,325.04	\$0.00	87.29%

TABLE 2: PROFESSIONAL FUND RAISERS - ALPHABETICAL ORDER

PROFESSIONAL FUND RAISER	CHARITABLE ORGANIZATION	GEO. AREA	RE- PORT TYPE	GROSS RECEIPTS	NET TO CHARITY	UNCOL- LECTED PLEDGES	% TO CHAR- ITY
InfoCision Inc	March of Dimes Foundation	3	Closing	\$1,682,035.49	\$420,369.39	\$0.00	24.99%
InfoCision Inc	National Foundation for Cancer Research Inc	8	Closing	\$80,206.39	\$26,742.26	\$0.00	33.34%
InfoCision Inc	National Multiple Sclerosis Society	1	Closing	\$259,040.00	\$150,425.75	\$0.00	58.07%
InfoCision Inc	National Rifle Association of America	8	Closing	\$17,988,751.73	\$7,532,056.89	\$0.00	41.87%
InfoCision Inc	Nora Lam Chinese Ministries International	8	Closing	\$226,544.93	\$0.00	\$0.00	0.00%
InfoCision Inc	North Shore Animal League America Inc	2	Closing	\$930,278.16	\$494,945.22	\$0.00	53.20%
InfoCision Inc	Smile Train Inc	1	Closing	\$882,825.67	\$317,361.56	\$0.00	35.95%
InfoCision Inc	TelecomPioneers Charitable Foundation	8	Closing	\$19,638.00	\$12,275.42	\$0.00	62.51%
InfoCision Inc	U S Citizens Association	8	Closing	\$5,509.00	\$0.00	\$0.00	0.00%
InfoCision Inc	U S English Inc	8	Closing	\$330,963.21	\$124,033.45	\$0.00	37.48%
Insight Teleservices Inc	Cancer Fund of America Inc	8	Closing	\$803,300.95	\$112,462.13	\$1,569,964.00	14.00%
Insight Teleservices Inc	National Children Leukemia Foundation Inc	1	Interim	\$1,583,223.79	\$237,483.57	\$326,842.92	15.00%
Insight Teleservices Inc	Operation Lookout National Center for Missing Youth	8	Interim	\$398,756.07	\$39,875.61	\$430,214.00	10.00%
Integral Resources Inc	American Council of the Blind Inc	8	Interim	\$280,542.41	\$97,743.03	\$124,160.07	34.84%
Integral Resources Inc	Anti-Defamation League	1	Interim	\$116,950.17	\$48,766.48	\$18,575.51	41.70%
Integral Resources Inc	Environmental Defense Fund Inc	1	Interim	\$514,597.90	\$76,044.40	\$393,641.50	14.78%
Integral Resources Inc	League of Conservation Voters Inc	8	Interim	\$586,707.79	\$0.00	\$465,353.17	0.00%
Integral Resources Inc	Planned Parenthood Action Fund Inc	1	Closing	\$92,496.97	\$3,538.81	\$85,485.25	3.83%

TABLE 2: PROFESSIONAL FUND RAISERS - ALPHABETICAL ORDER

PROFESSIONAL FUND RAISER	CHARITABLE ORGANIZATION	GEO. AREA	RE- PORT TYPE	GROSS RECEIPTS	NET TO CHARITY	UNCOL- LECTED PLEDGES	% TO CHAR- ITY
Integral Resources Inc	Planned Parenthood Federation of America Inc	1	Interim	\$396,102.53	-\$28,405.67	\$431,525.00	-7.17%
Integral Resources Inc	Planned Parenthood Federation of America Inc	1	Closing	\$1,404,308.68	\$305,373.39	\$786,410.04	21.75%
Island Marketing Consultants Inc	Lynbrook Police Benevolent Association Inc	2	Closing	\$24,911.00	\$7,473.30	\$0.00	30.00%
Island Marketing Consultants Inc	Nassau County Detectives Law Enforcement Night Committee	2	Closing	\$145,857.00	\$36,464.25	\$0.00	25.00%
Island Marketing Consultants Inc	Nassau Police Conference Inc	2	Closing	\$331,222.00	\$90,000.00	\$0.00	27.17%
JAK Productions Inc	Kids Wish Network Inc	8	Interim	\$1,894,144.08	\$223,301.32	\$0.00	11.79%
Leal Associates Inc	Long Island Pythian Council	2	Closing	\$43,226.00	\$19,363.00	\$0.00	44.79%
Lester Inc	Dutchess Community College Foundation Inc	3	Closing	\$16,403.00	\$6,343.00	\$4,535.00	38.67%
Lester Inc	Empire State College Foundation Inc	4	Closing	\$101,357.00	\$50,169.00	\$42,094.00	49.50%
Lester Inc	Rye Country Day School	3	Closing	\$65,242.00	\$55,710.00	\$7,710.00	85.39%
Lester Inc	SUNY New Paltz Foundation Inc	3	Closing	\$85,422.78	-\$7,292.22	\$0.00	-8.54%
Luxcore Ltd	New York State Court Clerks Association	1	Closing	\$32,115.00	\$20,874.75	\$0.00	65.00%
Mac Communications (MacDonald, John T)	New York State Association of PBA's Inc	2	Interim	\$57,106.70	\$15,718.75	\$0.00	27.53%
Mako Enterprises (Grimm, Robert)	Sullivan County Patrolmens Benevolent Association	3	Closing	\$22,478.00	\$6,748.00	\$0.00	30.02%
MDS Communications Corporation	American Lebanese Syrian Associated Charities Inc	8	Interim	\$2,105,411.00	\$562,555.00	\$1,706,830.00	26.72%
MDS Communications Corporation	American Lung Association Inc	8	Interim	\$205,985.00	\$77,104.00	\$95,084.00	37.43%
MDS Communications Corporation	Americans United for Life	8	Closing	\$308,370.00	\$167,330.00	\$100,875.00	54.26%
MDS Communications Corporation	Arthritis Foundation Inc	8	Interim	\$172,491.00	\$97,077.00	\$115,685.00	56.28%

TABLE 2: PROFESSIONAL FUND RAISERS - ALPHABETICAL ORDER

PROFESSIONAL FUND RAISER	CHARITABLE ORGANIZATION	GEO. AREA	RE- PORT TYPE	GROSS RECEIPTS	NET TO CHARITY	UNCOL- LECTED PLEDGES	% TO CHAR- ITY
MDS Communications Corporation	AUL Action NFP	8	Closing	\$53,507.00	\$0.00	\$36,963.00	0.00%
MDS Communications Corporation	Christian Advocates Serving Evangelism Inc	8	Closing	\$863,522.00	\$25,522.00	\$876,100.00	2.96%
MDS Communications Corporation	Concerned Women for America	8	Interim	\$132,765.00	\$15,156.00	\$83,600.00	11.42%
MDS Communications Corporation	Cooperative for Assistance and Relief Everywhere Inc	8	Closing	\$1,848,809.00	\$987,371.00	\$704,603.00	53.41%
MDS Communications Corporation	Family Research Council Action	8	Interim	\$76,893.00	\$0.00	\$33,731.00	0.00%
MDS Communications Corporation	Family Research Council Action	8	Closing	\$19,795.00	\$0.00	\$5,700.00	0.00%
MDS Communications Corporation	Family Research Council Inc	8	Interim	\$423,250.00	\$14,299.00	\$284,246.00	3.38%
MDS Communications Corporation	Feeding America	8	Interim	\$70,953.00	\$43,120.00	\$33,175.00	60.77%
MDS Communications Corporation	Holt International Children's Services Inc	8	Interim	\$56,385.00	\$25,113.00	\$39,362.00	44.54%
MDS Communications Corporation	Judicial Watch Inc	8	Interim	\$280,116.00	\$125.00	\$206,748.00	0.04%
MDS Communications Corporation	Life Issues Institute Inc	8	Interim	\$36,927.00	\$19,804.00	\$8,820.00	53.63%
MDS Communications Corporation	Mercy Corps	8	Interim	\$432,240.00	\$246,877.00	\$161,844.00	57.12%
MDS Communications Corporation	National Right to Life Committee Inc	8	Interim	\$619,071.00	\$273,384.00	\$287,163.00	44.16%
MDS Communications Corporation	New York State Right to Life Committee Inc	4	Closing	\$30,363.00	\$10,694.00	\$12,679.00	35.22%
MDS Communications Corporation	Students for Life of America Inc	8	Interim	\$165,912.00	\$22,737.00	\$22,737.00	13.70%
MDS Communications Corporation	Tea Party Patriots Inc	8	Interim	\$1,197,675.00	\$53,795.00	\$849,934.00	4.49%
MDS Communications Corporation	Veterans of Foreign Wars of the United States	8	Closing	\$1,279,635.00	\$318,615.00	\$725,632.00	24.90%
Menacola Marketing Inc	Access College Foundation	8	Interim	\$21,750.00	\$2,718.75	\$2,402.00	12.50%

TABLE 2: PROFESSIONAL FUND RAISERS - ALPHABETICAL ORDER

PROFESSIONAL FUND RAISER	CHARITABLE ORGANIZATION	GEO. AREA	RE- PORT TYPE	GROSS RECEIPTS	NET TO CHARITY	UNCOL- LECTED PLEDGES	% TO CHAR- ITY
Menacola Marketing Inc	American Foundation for Disabled Children Inc	1	Interim	\$27,080.00	\$4,062.00	\$3,381.00	15.00%
Menacola Marketing Inc	American Veterans Foundation	8	Interim	\$82,127.50	\$12,319.13	\$4,086.50	15.00%
Menacola Marketing Inc	American Veterans Foundation	8	Closing	\$26,880.70	\$4,032.11	\$0.00	15.00%
Menacola Marketing Inc	Association for Firefighters and Paramedics Inc	8	Interim	\$196,613.80	\$19,661.38	\$28,235.40	10.00%
Menacola Marketing Inc	Association for Police Officers Inc	3	Interim	\$107,200.05	\$16,080.01	\$17,667.20	15.00%
Menacola Marketing Inc	Breast Cancer Survivors Foundation Inc	8	Interim	\$86,326.23	\$8,632.62	\$14,067.77	10.00%
Menacola Marketing Inc	Cancer Fund of America Inc	8	Interim	\$46,952.48	\$4,695.25	\$4,780.52	10.00%
Menacola Marketing Inc	Center For Cancer Research Funding Inc	8	Interim	\$30,638.65	\$3,063.87	\$4,594.35	10.00%
Menacola Marketing Inc	Disabled Police and Sheriffs Foundation Inc	8	Interim	\$31,848.51	\$4,777.28	\$6,036.50	15.00%
Menacola Marketing Inc	Firefighters Burn Fund Inc	8	Interim	\$83,412.50	\$12,511.88	\$10,199.50	15.00%
Menacola Marketing Inc	Firefighters Charitable Foundation Inc	2	Interim	\$223,531.20	\$44,706.24	\$23,210.50	20.00%
Menacola Marketing Inc	Firefighters Support Foundation Inc	8	Interim	\$131,666.60	\$19,749.99	\$23,639.41	15.00%
Menacola Marketing Inc	National Police Defense Foundation Inc	8	Closing	\$398,844.00	\$59,826.60	\$0.00	15.00%
Menacola Marketing Inc	National Vietnam Veterans Foundation Inc	8	Interim	\$58,122.00	\$11,624.40	\$20,123.00	20.00%
Menacola Marketing Inc	VietNow National Headquarters Inc	8	Interim	\$153,011.35	\$24,481.82	\$31,272.70	16.00%
Menacola Marketing Inc	Woman to Woman Breast Cancer Foundation Inc	8	Interim	\$180,697.44	\$23,490.67	\$23,292.56	13.00%
Midwest Publishing-DN Inc	American Federation of Police and Concerned Citizens Inc	8	Interim	\$1,459,143.00	\$145,914.00	\$0.00	10.00%
Midwest Publishing-DN Inc	Cancer Survivors' Fund	8	Interim	\$1,093,608.00	\$109,361.00	\$0.00	10.00%

TABLE 2: PROFESSIONAL FUND RAISERS - ALPHABETICAL ORDER

PROFESSIONAL FUND RAISER	CHARITABLE ORGANIZATION	GEO.	_	GROSS RECEIPTS	NET TO CHARITY	UNCOL- LECTED PLEDGES	% TO CHAR- ITY
Midwest Publishing-DN Inc	Caring For Our Children Foundation	8	Closing	\$436,004.00	\$43,600.00	\$0.00	10.00%
Midwest Publishing-DN Inc	Committee for Missing Children Inc	8	Interim	\$453,520.00	\$61,225.00	\$0.00	13.50%
Midwest Publishing-DN Inc	Firefighters Charitable Foundation Inc	2	Interim	\$812,349.00	\$105,605.00	\$0.00	13.00%
Midwest Publishing-DN Inc	National Narcotic Officers' Associations Coalition	8	Closing	\$260,899.00	\$39,135.00	\$0.00	15.00%
Midwest Publishing-DN Inc	National Vietnam Veterans Foundation Inc	8	Interim	\$910,831.00	\$100,191.00	\$0.00	11.00%
Midwest Publishing-DN Inc	New York State Association of PBA's Inc	2	Interim	\$276,936.00	\$41,540.00	\$0.00	15.00%
Midwest Publishing-DN Inc	NYS Park Police PBA Inc	2	Interim	\$322,355.00	\$48,353.00	\$0.00	15.00%
Midwest Publishing-DN Inc	Operation Lookout National Center for Missing Youth	8	Closing	\$281,324.00	\$42,198.00	\$0.00	15.00%
Midwest Publishing-DN Inc	Woman to Woman Breast Cancer Foundation Inc	8	Interim	\$1,543,602.00	\$154,360.00	\$0.00	10.00%
Mure Associates Inc	Bi-County Helpline for Abuse Against Women and Children Inc	2	Interim	\$87,632.00	\$17,526.40	\$0.00	20.00%
Mure Associates Inc	Breast Cancer Funds for Research Inc	2	Interim	\$72,333.00	\$14,466.60	\$0.00	20.00%
Mure Associates Inc	Long Island Responds	2	Interim	\$162,024.42	\$32,404.89	\$0.00	20.00%
National Benefit Company	Correction Officers Benevolent Association of Rockland County Inc	3	Closing	\$59,624.00	\$20,868.40	\$0.00	35.00%
National Benefit Company	Middletown NY Police Benevolent Association	3	Interim	\$44,571.00	\$15,006.00	\$0.00	33.67%
National Benefit Company	Monticello Policemen's Benevolent Association Inc	3	Closing	\$35,721.00	\$10,716.30	\$0.00	30.00%
National Benefit Company	New York State Deputies Association Inc	6	Closing	\$16,597.00	\$4,149.25	\$0.00	25.00%
National Benefit Company	Orange County Deputy Sheriffs' Police Benevolent Association Inc	3	Closing	\$51,580.00	\$15,474.00	\$0.00	30.00%
National Benefit Company	Rockland County Sheriffs Deputies Association Inc	3	Interim	\$94,515.00	\$33,080.25	\$0.00	35.00%

TABLE 2: PROFESSIONAL FUND RAISERS - ALPHABETICAL ORDER

PROFESSIONAL FUND RAISER	CHARITABLE ORGANIZATION	GEO. AREA	RE- PORT TYPE	GROSS RECEIPTS	NET TO CHARITY	UNCOL- LECTED PLEDGES	% TO CHAR- ITY
National Benefit Company	Rockland County Society for the Prevention of Cruelty to Children	3	Closing	\$21,605.00	\$5,401.25	\$0.00	25.00%
Tradional Benefit Company	Cindici	3	Closing	ψ21,003.00	ψ3,401.23	ψ0.00	23.0070
National Benefit Company	Spring Valley Policemens Benevolent Association	3	Interim	\$26,383.00	\$9,234.05	\$0.00	35.00%
National Benefit Company	Village of Ossining Policemans Benevolent Association Inc	3	Interim	\$30,558.00	\$10,695.30	\$0.00	35.00%
Nordel Publishing Inc	Cohoes Police Officers Union Inc	4	Interim	\$12,210.00	\$6,105.00	\$0.00	50.00%
Nordel Publishing Inc	Colonie Police Benevolent Association Inc	4	Interim	\$149,716.00	\$64,603.40	\$0.00	43.15%
Nordel Publishing Inc	Saratoga County Deputy Sheriff's PBA	4	Interim	\$37,030.00	\$16,663.50	\$0.00	45.00%
Northeastern Advertising (Morgan, William J)	Aeneas McDonald Police Benevolent Association	6	Closing	\$25,775.00	\$10,310.00	\$0.00	40.00%
Northeastern Advertising (Morgan, William J)	Broome County Sheriff's Law Enforcement Officers Association	5	Closing	\$31,997.50	\$15,998.75	\$0.00	50.00%
Northeastern Advertising (Morgan, William J)	Chemung County Corrections Officers Local #3978	6	Closing	\$16,855.00	\$6,742.00	\$0.00	40.00%
Northeastern Advertising (Morgan, William J)	Chemung County Emergency Protective Inc	6	Closing	\$4,220.00	\$1,477.00	\$0.00	35.00%
Northeastern Advertising (Morgan, William J)	Police Benevolent Association of Binghamton New York Inc	5	Closing	\$31,317.50	\$12,527.00	\$0.00	40.00%
Northeastern Advertising (Morgan, William J)	Police Benevolent Association of Elmira New York Inc	6	Closing	\$42,510.00	\$30,000.00	\$0.00	70.57%
Northeastern Advertising (Morgan, William J)	Police Benevolent Association of Watkins Glen Inc	6	Closing	\$21,957.50	\$9,880.88	\$0.00	45.00%
Northeastern Advertising (Morgan, William J)	Southern Tier Canine Association Inc	5	Closing	\$16,555.00	\$6,622.00	\$0.00	40.00%
Northeastern Advertising (Morgan, William J)	Vietnam Veterans of America Chapter 803	6	Closing	\$12,458.00	\$4,360.70	\$0.00	35.00%
Outreach Associates Inc	Wilderness Society	8	Closing	\$155,608.00	\$37,387.00	\$0.00	24.03%
PDR II Inc	Bread for the World Inc	8	Closing	\$150,487.00	-\$18,379.00	\$0.00	-12.21%
PDR II Inc	Center for Victims of Torture	8	Closing	\$16,645.00	\$3,077.00	\$0.00	18.49%

TABLE 2: PROFESSIONAL FUND RAISERS - ALPHABETICAL ORDER

PROFESSIONAL FUND RAISER	CHARITABLE ORGANIZATION	GEO. AREA	RE- PORT TYPE	GROSS RECEIPTS	NET TO CHARITY	UNCOL- LECTED PLEDGES	% TO CHAR- ITY
PDR II Inc	NARAL Pro-Choice America	8	Closing	\$104,348.00	\$69,518.00	\$0.00	66.62%
PDR II Inc	National Museum of Women in the Arts Inc	8	Closing	\$48,149.00	\$23,319.00	\$0.00	48.43%
PDR II Inc	Oxfam America Inc	8	Closing	\$78,147.00	\$72,853.00	\$0.00	93.23%
PDR II Inc	Population Connection	8	Closing	\$13,960.00	\$642.00	\$0.00	4.60%
PDR II Inc	Sierra Club	8	Closing	\$717,582.00	\$213,276.00	\$0.00	29.72%
Phone Bank Systems Inc	Western New York Public Broadcasting Association	7	Interim	\$119,771.21	\$53,567.21	\$14,363.17	44.72%
Phone Bank Systems Inc	WXXI Public Broadcasting Council	6	Interim	\$142,143.58	\$87,017.74	\$22,003.42	61.22%
Public Interest Communications Inc	African Wildlife Foundation	8	Closing	\$21,877.00	\$737.90	\$20,419.00	3.37%
Public Interest Communications Inc	American Civil Liberties Union Inc	1	Closing	\$105,430.00	-\$12,915.18	\$60,339.00	-12.25%
Public Interest Communications Inc	Amnesty International of the USA Inc	1	Closing	\$555,946.34	\$161,331.16	\$291,504.94	29.02%
Public Interest Communications Inc	Brady Campaign to Prevent Gun Violence	8	Closing	\$222,853.49	\$42,665.40	\$150,581.00	19.15%
Public Interest Communications Inc	Center for Reproductive Rights Inc	1	Closing	\$18,472.50	-\$24,573.50	\$11,594.50	-133.03%
Public Interest Communications Inc	Christian Appalachian Project Inc	8	Closing	\$2,638,485.11	\$2,361,900.36	\$0.00	89.52%
Public Interest Communications Inc	Christopher Reeve Foundation, a New Jersey Nonprofit Corporation	8	Closing	\$300.00	-\$3,655.64	\$10.00	-1218.55%
Public Interest Communications Inc	Civil War Preservation Trust	8	Closing	\$35,897.74	\$1,053.09	\$23,131.41	2.93%
Public Interest Communications Inc	Common Cause	8	Closing	\$108,474.00	-\$12,034.00	\$171,078.16	-11.09%
Public Interest Communications Inc	Defenders of Wildlife Inc	8	Closing	\$637,926.50	\$181,204.36	\$0.00	28.41%
Public Interest Communications Inc	Doris Day Animal League	8	Closing	\$51,744.00	\$14,141.19	\$10,301.00	27.33%

TABLE 2: PROFESSIONAL FUND RAISERS - ALPHABETICAL ORDER

PROFESSIONAL FUND RAISER	CHARITABLE ORGANIZATION	GEO. AREA	RE- PORT TYPE	GROSS RECEIPTS	NET TO CHARITY	UNCOL- LECTED PLEDGES	% TO CHAR- ITY
Public Interest Communications Inc	Environmental Defense Fund Inc	1	Closing	\$533,642.00	\$314,880.00	\$0.00	59.01%
Public Interest Communications Inc	Farm Sanctuary Inc	6	Closing	\$57,494.83	\$8,055.91	\$21,781.67	14.01%
Public Interest Communications Inc	FINCA International Inc	8	Closing	\$17,515.92	-\$12,315.80	\$0.00	-70.31%
Public Interest Communications Inc	Foundation for AIDS Research	1	Closing	\$39,499.00	-\$14,162.11	\$24,453.00	-35.85%
Public Interest Communications Inc	Greenpeace Inc	8	Closing	\$153,426.29	\$31,069.00	\$194,938.93	20.25%
Public Interest Communications Inc	Humane Society of the United States Inc	8	Closing	\$40,025.00	-\$13,716.00	\$0.00	-34.27%
Public Interest Communications Inc	International Campaign for Tibet	8	Closing	\$30,302.00	\$11,844.45	\$0.00	39.09%
Public Interest Communications Inc	International Rescue Committee Inc	1	Closing	\$6,588.00	-\$10,246.61	\$0.00	-155.53%
Public Interest Communications Inc	Jane Goodall Institute for Wildlife Research, Education and Conservation	8	Closing	\$113,131.50	\$46,486.26	\$66,445.00	41.09%
Public Interest Communications Inc	Lambda Legal Defense & Education Fund Inc	1	Interim	\$29,641.34	\$8,380.44	\$58,082.12	28.27%
Public Interest Communications Inc	League of Conservation Voters Inc	8	Closing	\$52,244.11	\$4,476.21	\$0.00	8.57%
Public Interest Communications Inc	League of Women Voters of the United States	8	Closing	\$60,636.00	\$4,369.63	\$0.00	7.21%
Public Interest Communications Inc	Little Shelter Animal Adoption Center Inc	2	Closing	\$12,830.00	\$1,614.25	\$0.00	12.58%
Public Interest Communications Inc	NARAL Pro-Choice America	8	Closing	\$271,082.00	\$84,446.01	\$141,868.50	31.15%
Public Interest Communications Inc	National Parks Conservation Association	8	Closing	\$1,925.00	-\$5,410.71	\$0.00	-281.08%
Public Interest Communications Inc	Physicians for Social Responsibility Inc	8	Closing	\$14,569.00	\$1,125.20	\$0.00	7.72%
Public Interest Communications Inc	Plan International USA Inc	8	Closing	\$129,541.00	\$83,735.39	\$0.00	64.64%
Public Interest Communications Inc	Public Citizen Foundation Inc	8	Closing	\$29,636.00	-\$35,770.00	\$0.00	-120.70%

TABLE 2: PROFESSIONAL FUND RAISERS - ALPHABETICAL ORDER

PROFESSIONAL FUND RAISER	CHARITABLE ORGANIZATION	GEO. AREA	RE- PORT TYPE	GROSS RECEIPTS	NET TO CHARITY	UNCOL- LECTED PLEDGES	% TO CHAR- ITY
Public Interest Communications Inc	Public Citizen Inc	8	Closing	\$49,935.00	\$28,101.00	\$0.00	56.28%
Public Interest Communications Inc	Waterkeeper Alliance Inc	1	Closing	\$4,862.00	-\$7,223.34	\$0.00	-148.57%
Public Interest Communications Inc	World Wildlife Fund Inc	8	Closing	\$135,396.00	-\$24,775.06	\$92,264.00	-18.30%
Residential Programs Inc	New York State Association of PBA's Inc	2	Interim	\$40,268.50	\$5,033.56	\$86,177.50	12.50%
Residential Programs Inc	Reserve Police Officers Association	3	Interim	\$821.00	\$123.15	\$18,979.00	15.00%
RuffaloCODY LLC	Brooklyn College Foundation Inc	1	Closing	\$131,871.61	-\$5,717.39	\$0.00	-4.34%
RuffaloCODY LLC	Northwestern University	8	Interim	\$185,217.00	\$145,776.25	\$0.00	78.71%
RuffaloCODY LLC	University of Colorado Foundation Inc	8	Interim	\$1,124,366.13	\$348,302.70	\$0.00	30.98%
RuffaloCODY LLC	University of Connecticut Foundation Inc	8	Interim	\$608,239.89	\$141,165.89	\$0.00	23.21%
RuffaloCODY LLC	University of Connecticut Law School Foundation Inc	8	Interim	\$54,302.00	\$44,579.14	\$4,500.00	82.09%
RuffaloCODY LLC	USAFA Endowment Inc	8	Interim	\$804,408.61	\$742,393.99	\$0.00	92.29%
RuffaloCODY LLC	USAFA Endowment Inc	8	Closing	\$64,516.67	\$34,367.82	\$133,566.37	53.27%
RuffaloCODY LLC	World Learning Inc	8	Closing	\$45,062.00	-\$37,634.41	\$0.00	-83.52%
S & M Enterprises Inc	Eastchester Professional Firefighters Local 916	3	Interim	\$27,820.00	\$9,737.00	\$1,100.00	35.00%
S & M Enterprises Inc	Greenburgh Uniformed Firefighters Association Inc	3	Interim	\$38,250.00	\$11,857.50	\$2,100.00	31.00%
S & M Enterprises Inc	Lake Mohegan Professional Fire Fighters Association Inc	3	Closing	\$23,750.00	\$8,222.50	\$1,120.00	34.62%
S & M Enterprises Inc	Police Benevolent Association of Pleasantville New York Inc	3	Interim	\$26,315.00	\$8,157.65	\$1,450.00	31.00%
S & M Enterprises Inc	Policemen's Benevolent Association of Westchester County Inc	3	Closing	\$59,110.00	\$19,506.30	\$2,120.00	33.00%

TABLE 2: PROFESSIONAL FUND RAISERS - ALPHABETICAL ORDER

PROFESSIONAL FUND RAISER	CHARITABLE ORGANIZATION	GEO.	RE- PORT TYPE	GROSS RECEIPTS	NET TO CHARITY	UNCOL- LECTED PLEDGES	% TO CHAR- ITY
S & M Enterprises Inc	Uniformed Fire Fighters Association of the City of New Rochelle Inc	3	Interim	\$44,640.00	\$13,834.40	\$4,400.00	30.99%
Safety Publications Inc	American Foundation for Disabled Children Inc	1	Interim	\$100,878.39	\$20,175.68	\$25,500.00	20.00%
Safety Publications Inc	Association for Firefighters and Paramedics Inc	8	Closing	\$190,200.12	\$19,020.01	\$0.00	10.00%
Safety Publications Inc	Children's Charity Fund Inc	8	Closing	\$235,274.04	\$41,172.96	\$108,588.02	17.50%
Safety Publications Inc	Firefighters Burn Fund Inc	8	Interim	\$305,714.78	\$45,857.22	\$117,582.61	15.00%
Safety Publications Inc	Firefighters Burn Fund Inc	8	Closing	\$34,719.50	\$5,207.93	\$13,353.65	15.00%
Safety Publications Inc	Woman to Woman Breast Cancer Foundation Inc	8	Closing	\$109,690.61	\$19,744.31	\$25,313.00	18.00%
SD&A Teleservices Inc	Brooklyn Botanic Garden Corporation	1	Closing	\$28,850.00	-\$2,745.00	\$19,105.00	-9.51%
SD&A Teleservices Inc	Carnegie Hall Society Inc	1	Closing	\$1,231,717.20	\$1,007,174.68	\$107,636.00	81.77%
SD&A Teleservices Inc	Gay & Lesbian Alliance Against Defamation Inc	8	Closing	\$101,883.00	\$46,647.00	\$0.00	45.78%
SD&A Teleservices Inc	League of Conservation Voters Inc	8	Closing	\$74,674.00	\$28,272.55	\$0.00	37.86%
SD&A Teleservices Inc	Lincoln Center for the Performing Arts Inc	1	Closing	\$1,428.50	\$971.38	\$0.00	68.00%
SD&A Teleservices Inc	NARAL Pro-Choice America	8	Closing	\$32,112.00	-\$517.65	\$0.00	-1.61%
SD&A Teleservices Inc	New York City Ballet Inc	1	Closing	\$609,777.00	\$363,771.35	\$0.00	59.66%
SD&A Teleservices Inc	New York Shakespeare Festival	1	Closing	\$244,930.00	\$156,621.00	\$19,310.00	63.95%
SD&A Teleservices Inc	Planned Parenthood Federation of America Inc	1	Closing	\$291,555.00	\$181,250.40	\$0.00	62.17%
SD&A Teleservices Inc	Sierra Club	8	Closing	\$566,901.20	\$482,432.41	\$0.00	85.10%
Siegel Marketing Group Inc	American Israel Public Affairs Committee	8	Closing	\$219,861.00	\$143,326.53	\$92,550.00	65.19%

TABLE 2: PROFESSIONAL FUND RAISERS - ALPHABETICAL ORDER

PROFESSIONAL FUND RAISER	CHARITABLE ORGANIZATION	GEO. AREA	RE- PORT TYPE	GROSS RECEIPTS	NET TO CHARITY	UNCOL- LECTED PLEDGES	% TO CHAR- ITY
Siegel Marketing Group Inc	Fund for the Aged Inc	1	Closing	\$938.00	-\$1,686.95	\$605.00	-179.85%
Siegel Marketing Group Inc	Ohel Childrens Home and Family Services Inc	1	Closing	\$7,203.00	\$1,293.57	\$5,299.00	17.96%
Sound Exchange (The) (Hurd, James H)	Fulton Police Benevolent Association	5	Closing	\$15,667.00	\$5,796.79	\$0.00	37.00%
Sound Exchange (The) (Hurd, James H)	Lake City Police Club	5	Closing	\$28,850.00	\$10,674.50	\$0.00	37.00%
Spotlight Music Productions Inc	Cayuga Club Police Benevolent Association Inc	7	Interim	\$51,854.00	\$15,571.00	\$0.00	30.03%
Spotlight Music Productions Inc	Depew Police Benevolent Association Inc	7	Interim	\$38,833.00	\$11,655.00	\$0.00	30.01%
Spotlight Music Productions Inc	Ossining Police Athletic League	3	Interim	\$29,703.00	\$8,914.00	\$0.00	30.01%
Spotlight Music Productions Inc	Ossining Police Athletic League	3	Closing	\$41,779.00	\$12,537.00	\$0.00	30.01%
Spotlight Music Productions Inc	Oswego County Lodge-NYS Lodge #1 of the Fraternal Order of Police	5	Closing	\$24,835.00	\$7,453.00	\$0.00	30.01%
Spotlight Music Productions Inc	South Lockport Fire Company Inc	7	Closing	\$46,787.00	\$11,697.00	\$0.00	25.00%
Stage Door Music Productions Inc	AFSCME-Albany County Sheriff's Union Local #775	4	Closing	\$21,760.00	\$5,580.00	\$0.00	25.64%
Stage Door Music Productions Inc	Greece Police Gold Badge Club	6	Interim	\$26,371.50	\$6,592.87	\$0.00	25.00%
Stage Door Music Productions Inc	Greece Police Gold Badge Club	6	Closing	\$6,937.00	\$2,029.25	\$0.00	29.25%
Stage Door Music Productions Inc	Haverstraw Police Athletic League Inc	3	Closing	\$35,838.00	\$11,206.52	\$0.00	31.27%
Stage Door Music Productions Inc	North Tonawanda Professional Firefighters Benevolent Association	7	Closing	\$21,584.00	\$4,146.06	\$0.00	19.21%
Stage Door Music Productions Inc	Oneida County Police Benevolent Association Inc	5	Closing	\$26,380.00	\$8,019.00	\$0.00	30.40%
Stage Door Music Productions Inc	Onondaga County Volunteer Firemen's Association Inc	5	Closing	\$36,576.50	\$10,146.56	\$0.00	27.74%
Stage Door Music Productions Inc	Schenectady Patrolmen's Benevolent Association	4	Interim	\$29,256.50	\$7,314.12	\$0.00	25.00%

TABLE 2: PROFESSIONAL FUND RAISERS - ALPHABETICAL ORDER

PROFESSIONAL FUND RAISER	CHARITABLE ORGANIZATION	GEO. AREA	RE- PORT TYPE	GROSS RECEIPTS	NET TO CHARITY	UNCOL- LECTED PLEDGES	% TO CHAR- ITY
Stage Door Music Productions Inc	Schenectady Patrolmen's Benevolent Association	4	Closing	\$2,566.00	\$933.50	\$0.00	36.38%
Stage Door Music Productions Inc	United States Police Canine Association/Region #7	2	Closing	\$23,896.75	\$6,202.01	\$0.00	25.95%
Stage Door Music Productions Inc with Sound Exchange (The) (Hurd, James H)	Sheriff's Silver Star Association Inc	5	Closing	\$43,027.00	\$8,605.40	\$0.00	20.00%
Starlet Music Productions (Corbett, Herbert J)	Peekskill Police Association Inc	3	Closing	\$76,335.00	\$22,900.50	\$0.00	30.00%
Starlet Music Productions (Corbett, Herbert J)	Town Police Fraternity Inc	3	Closing	\$51,260.00	\$15,378.00	\$0.00	30.00%
Strategic Direct Marketing	American Civil Rights Union	8	Interim	\$66,928.00	-\$9,460.00	\$40,447.00	-14.13%
Strategic Direct Marketing	American Lung Association Inc	8	Interim	\$48,984.00	\$0.00	\$136,824.00	0.00%
Strategic Direct Marketing	Arthritis Foundation Inc	8	Interim	\$105,911.00	-\$88,605.00	\$156,262.00	-83.66%
Strategic Direct Marketing	Care Net	8	Interim	\$124,965.01	\$37,075.31	\$43,745.49	29.67%
Strategic Direct Marketing	Children's Cancer Research Fund	8	Interim	\$31,078.00	-\$19,855.00	\$33,952.00	-63.89%
Strategic Direct Marketing	Christian Relief Services Inc	8	Interim	\$15,843.00	-\$16,340.00	\$11,009.00	-103.14%
Strategic Direct Marketing	Feeding America	8	Interim	\$262,682.00	\$141,106.00	\$102,064.00	53.72%
Strategic Direct Marketing	Food for the Hungry Inc	8	Interim	\$215,538.68	\$53,527.48	\$173,087.30	24.83%
Strategic Direct Marketing	Food for the Poor Inc	8	Interim	\$58,924.00	\$0.00	\$67,539.00	0.00%
Strategic Direct Marketing	Multiple Sclerosis Association of America Inc	8	Closing	\$388,273.00	\$128,109.00	\$127,653.00	32.99%
Strategic Direct Marketing	Operation Smile Inc	8	Closing	\$1,479,027.00	\$717,844.00	\$617,612.00	48.53%
Strategic Direct Marketing	Ronald Reagan Presidential Foundation	8	Interim	\$144,945.00	-\$61,535.00	\$134,194.00	-42.45%
Strategic Direct Marketing	United States Olympic Committee	8	Interim	\$1,149,712.00	\$583,546.00	\$697,946.00	50.76%

TABLE 2: PROFESSIONAL FUND RAISERS - ALPHABETICAL ORDER

PROFESSIONAL FUND RAISER	CHARITABLE ORGANIZATION	GEO. AREA	RE- PORT TYPE	GROSS RECEIPTS	NET TO CHARITY	UNCOL- LECTED PLEDGES	% TO CHAR- ITY
Tan Productions Inc	Amityville Patrolmen's Benevolent Association Inc	2	Closing	\$30,225.00	\$15,112.50	\$0.00	50.00%
Tan Productions Inc	City of Poughkeepsie Police Benevolent Association	3	Closing	\$6,625.00	\$3,312.50	\$0.00	50.00%
Tan Productions Inc	East Hampton Town Police Benevolent Association	2	Closing	\$28,980.00	\$14,490.00	\$0.00	50.00%
Tan Productions Inc	Glen Cove City Police Benevolent Association Inc	2	Closing	\$39,940.00	\$19,970.00	\$0.00	50.00%
Tan Productions Inc	Nassau County Deputy Sheriffs Benevolent Association Inc	2	Interim	\$20,870.00	\$6,261.00	\$0.00	30.00%
Tan Productions Inc	Northport Police Benevolent Association Inc	2	Closing	\$21,159.00	\$10,579.50	\$0.00	50.00%
Tan Productions Inc	NYS Troopers PBA Signal 30 Fund Inc	4	Interim	\$67,420.00	\$39,799.00	\$0.00	59.03%
Tan Productions Inc	NYS Troopers PBA Signal 30 Fund Inc	4	Closing	\$24,560.00	\$12,280.00	\$0.00	50.00%
Tan Productions Inc	Patrolmen's Benevolent Association of Long Beach New York Inc	2	Closing	\$30,300.00	\$15,150.00	\$0.00	50.00%
Tan Productions Inc	Port Washington Police Athletic League Inc	2	Interim	\$17,775.00	\$8,887.50	\$0.00	50.00%
Tan Productions Inc	Shomrai Tzedek Society Inc	1	Interim	\$5,551.00	\$1,665.30	\$0.00	30.00%
Tan Productions Inc	Suffolk County Police Conference Inc	2	Closing	\$35,769.00	\$12,519.15	\$0.00	35.00%
Tan Productions Inc	Uniformed Court Officers Association of Suffolk County Inc	2	Closing	\$66,238.00	\$19,871.40	\$0.00	30.00%
Telecomp Inc	New York and Presbyterian Hospital	1	Closing	\$646,454.00	\$279,274.37	\$148,572.00	43.20%
Telefund Inc	American Association of University Women Inc	8	Closing	\$67,412.00	\$3,895.29	\$32,755.00	5.78%
Telefund Inc	American Civil Liberties Union Foundation Inc	1	Closing	\$84,692.00	\$68,934.30	\$9,359.00	81.39%
Telefund Inc	American Civil Liberties Union Inc	1	Closing	\$2,101,020.58	\$1,072,398.55	\$636,224.55	51.04%
Telefund Inc	American Society for the Prevention of Cruelty to Animals	1	Closing	\$2,067,680.00	\$1,592,410.95	\$168,876.00	77.01%

TABLE 2: PROFESSIONAL FUND RAISERS - ALPHABETICAL ORDER

PROFESSIONAL FUND RAISER	CHARITABLE ORGANIZATION	GEO. AREA	RE- PORT TYPE	GROSS RECEIPTS	NET TO CHARITY	UNCOL- LECTED PLEDGES	% TO CHAR- ITY
Telefund Inc	Amnesty International of the USA Inc	1	Closing	\$223,183.37	-\$74,030.66	\$515,749.63	-33.17%
Telefund Inc	Anti-Defamation League	1	Closing	\$156,184.00	\$81,268.40	\$72,877.00	52.03%
Telefund Inc	AOPA Foundation Inc	8	Closing	\$386,923.50	\$255,681.08	\$33,213.50	66.08%
Telefund Inc	Defenders of Wildlife Inc	8	Closing	\$57,294.51	\$14,129.51	\$26,451.49	24.66%
Telefund Inc	Earthjustice	8	Closing	\$66,351.54	\$18,153.74	\$14,495.46	27.36%
Telefund Inc	Foundation for AIDS Research	1	Closing	\$126,918.00	\$51,877.43	\$43,082.00	40.87%
Telefund Inc	Foundation for National Progress	8	Closing	\$100,700.00	\$12,962.00	\$65,981.00	12.87%
Telefund Inc	Galapagos Conservancy	8	Closing	\$60,435.00	\$31,054.00	\$7,404.00	51.38%
Telefund Inc	GLSEN Inc	1	Closing	\$40,901.04	\$13,454.35	\$14,633.96	32.89%
Telefund Inc	Human Rights Campaign Inc	8	Closing	\$518,193.13	-\$141,097.38	\$508,547.87	-27.23%
Telefund Inc	International Rescue Committee Inc	1	Closing	\$112,003.90	-\$9,365.58	\$78,974.10	-8.36%
Telefund Inc	League of Conservation Voters Inc	8	Closing	\$77,585.25	-\$8,785.53	\$0.00	-11.32%
Telefund Inc	NARAL Pro-Choice America	8	Closing	\$171,454.15	\$72,156.75	\$73,442.85	42.09%
Telefund Inc	National Association for the Advancement of Colored People	8	Closing	\$262,072.00	\$46,372.85	\$207,462.00	17.69%
Telefund Inc	National Breast Cancer Coalition	8	Closing	\$25,037.00	\$3,975.04	\$9,355.04	15.88%
Telefund Inc	National Organization for Women Inc	8	Closing	\$383,583.38	\$126,777.35	\$141,262.62	33.05%
Telefund Inc	Natural Resources Defense Council Inc	1	Closing	\$667,035.00	-\$149,791.32	\$465,023.00	-22.46%
Telefund Inc	Oxfam America Inc	8	Closing	\$335,140.81	\$126,602.75	\$150,041.19	37.78%

TABLE 2: PROFESSIONAL FUND RAISERS - ALPHABETICAL ORDER

PROFESSIONAL FUND RAISER	CHARITABLE ORGANIZATION	GEO. AREA	RE- PORT TYPE	GROSS RECEIPTS	NET TO CHARITY	UNCOL- LECTED PLEDGES	% TO CHAR- ITY
Telefund Inc	People for the American Way	8	Closing	\$37,121.00	-\$4,594.22	\$11,612.00	-12.38%
Telefund Inc	Planned Parenthood Action Fund Inc	1	Closing	\$275,106.00	\$162,420.60	\$12,102.00	59.04%
Telefund Inc	Planned Parenthood Federation of America Inc	1	Closing	\$586,897.27	\$337,457.32	\$191,117.73	57.50%
Telefund Inc	Sierra Club	8	Closing	\$1,206,175.00	\$840,445.12	\$0.00	69.68%
Telefund Inc	Southern Poverty Law Center Inc	8	Closing	\$676,794.60	\$281,261.53	\$557,535.40	41.56%
Telefund Inc	Wilderness Society	8	Closing	\$39,595.00	-\$11,942.59	\$33,284.00	-30.16%
Tele-Response Center Inc	Miracle Flights for Kids	8	Closing	\$452,329.62	\$261,350.33	\$0.00	57.78%
Tele-Response Center Inc	SADD Inc	8	Closing	\$481,385.39	\$178,472.50	\$0.00	37.07%
Townsell Telecom Inc	Police Conference of New York Inc	4	Interim	\$212,164.00	\$63,649.20	\$0.00	30.00%
Townsell Telecom Inc	Scarsdale Police Benevolent Association Inc	3	Closing	\$274,836.00	\$100,942.60	\$0.00	36.73%
Townsell Telecom Inc	Yonkers Police Captains, Lieutenants & Sergeants Benevolent Association	3	Interim	\$110,743.00	\$38,222.90	\$0.00	34.51%
Trooper Publishing Inc	NYST Benefit Fund Inc	4	Interim	\$409,812.75	\$109,023.91	\$0.00	26.60%
USA 800 Inc	Humane Society of the United States Inc	8	Closing	\$55,812.85	\$36,314.90	\$0.00	65.07%
VanHouten, Richard Todd	Waverly Police Benevolent Association	5	Interim	\$26,910.00	\$12,109.50	\$0.00	45.00%
Xentel Inc	Department of New York Veterans of Foreign Wars of the United States Inc	4	Closing	\$398,149.60	\$59,722.44	\$74,682.00	15.00%
Xentel Inc	New York AMVETS Inc	2	Interim	\$777,162.11	\$77,716.21	\$0.00	10.00%
Xentel Inc	New York State Association of Chiefs of Police Inc	4	Closing	\$395,451.00	\$79,090.20	\$427,747.00	20.00%
Xentel Inc	New York State Union of Police Associations Inc	3	Interim	\$56,031.18	\$8,404.68	\$25,857.00	15.00%

TABLE 2: PROFESSIONAL FUND RAISERS - ALPHABETICAL ORDER

PROFESSIONAL FUND RAISER	CHARITABLE ORGANIZATION	GEO. AREA	RE- PORT TYPE	GROSS RECEIPTS	NET TO CHARITY	UNCOL- LECTED PLEDGES	% TO CHAR- ITY
Xentel Inc	Police Conference of New York Inc	4	Interim	\$333,024.94	\$49,953.74	\$195,770.74	15.00%
Xentel Inc	Police Officer Defense Fund of New York State Inc	3	Interim	\$10,836.00	\$1,625.40	\$4,490.00	15.00%
Your Voice Media Inc	Amnesty International of the USA Inc	1	Interim	\$128,229.00	\$38,708.00	\$0.00	30.19%
Your Voice Media Inc	Jane Goodall Institute for Wildlife Research, Education and Conservation	8	Interim	\$136,375.00	\$65,579.00	\$0.00	48.09%
Your Voice Media Inc	League of Conservation Voters Inc	8	Interim	\$34,486.00	\$21,158.00	\$0.00	61.35%
Your Voice Media Inc	League of Conservation Voters Inc	8	Closing	\$30,823.00	\$11,017.50	\$0.00	35.74%
Your Voice Media Inc	NARAL Pro-Choice America	8	Interim	\$96,115.00	\$39,395.50	\$0.00	40.99%
Your Voice Media Inc	People for the American Way	8	Interim	\$255,580.50	\$129,413.00	\$0.00	50.63%
	TOTALS			\$240,555,857.47	\$92,681,171.31	\$46,973,650.14	38.53%

## TABLE 3 Charitable Organizations Net Percentage Of Revenues Retained By Charity 2011 Telemarketing Campaigns

TABLE 3: CHARITABLE ORGANIZATIONS - NET PERCENTAGE OF REVENUES RETAINED BY CHARITY

CHARITABLE ORGANIZATION	PROFESSIONAL FUND RAISER	GEO. AREA	RE- PORT TYPE	GROSS RECEIPTS	NET TO CHARITY	UNCOL- LECTED PLEDGES	% TO CHAR- ITY
Oxfam America Inc	PDR II Inc	8	Closing	\$78,147.00	\$72,853.00	\$0.00	93.23%
USAFA Endowment Inc	RuffaloCODY LLC	8	Interim	\$804,408.61	\$742,393.99	\$0.00	92.29%
ChildFund International USA	InfoCision Inc	8	Closing	\$3,504,661.00	\$3,197,521.63	\$0.00	91.24%
Christian Appalachian Project Inc	Public Interest Communications Inc	8	Closing	\$2,638,485.11	\$2,361,900.36	\$0.00	89.52%
AmeriCares Foundation Inc	Donor Services Group LLC	8	Closing	\$2,112,228.03	\$1,856,983.65	\$34,705.00	87.92%
Leukemia and Lymphoma Society Inc	InfoCision Inc	3	Closing	\$507,898.60	\$443,325.04	\$0.00	87.29%
Mountain Lake Public Telecommunications Council Inc	ComNet Marketing Group Inc	4	Interim	\$24,328.23	\$21,172.11	\$0.00	87.03%
American Civil Liberties Union Foundation Inc	Donor Services Group LLC	1	Closing	\$275,575.05	\$238,209.84	\$89,044.95	86.44%
Rye Country Day School	Lester Inc	3	Closing	\$65,242.00	\$55,710.00	\$7,710.00	85.39%
Sierra Club	SD&A Teleservices Inc	8	Closing	\$566,901.20	\$482,432.41	\$0.00	85.10%
Association of the Graduates of the United States Military Academy	AFRC Inc	3	Closing	\$1,704,927.61	\$1,445,391.61	\$0.00	84.78%
Planned Parenthood Action Fund Inc	Donor Services Group LLC	1	Interim	\$15,575.00	\$13,148.58	\$5,550.00	84.42%
People for the American Way	DCM Inc	8	Closing	\$11,250.00	\$9,305.55	\$0.00	82.72%
American Institute for Cancer Research Inc	InfoCision Inc	8	Closing	\$234,126.97	\$192,609.70	\$0.00	82.27%
University of Connecticut Law School Foundation Inc	RuffaloCODY LLC	8	Interim	\$54,302.00	\$44,579.14	\$4,500.00	82.09%
Carnegie Hall Society Inc	SD&A Teleservices Inc	1	Closing	\$1,231,717.20	\$1,007,174.68	\$107,636.00	81.77%
United States Coast Guard Academy Alumni Association Inc	Harris Connect LLC	8	Closing	\$327,658.00	\$267,339.12	\$18,084.30	81.59%
American Civil Liberties Union Foundation Inc	Telefund Inc	1	Closing	\$84,692.00	\$68,934.30	\$9,359.00	81.39%

TABLE 3: CHARITABLE ORGANIZATIONS - NET PERCENTAGE OF REVENUES RETAINED BY CHARITY

CHARITABLE ORGANIZATION	PROFESSIONAL FUND RAISER	GEO. AREA		GROSS RECEIPTS	NET TO CHARITY	UNCOL- LECTED PLEDGES	% TO CHAR- ITY
Amnesty International of the USA Inc	DCM Inc	1	Closing	\$168,720.00	\$135,026.25	\$0.00	80.03%
Northwestern University	RuffaloCODY LLC	8	Interim	\$185,217.00	\$145,776.25	\$0.00	78.71%
Jewish National Fund (Keren Kayemeth LeIsrael) Inc	Green Point Call Center Services Inc	1	Closing	\$476,108.00	\$373,730.00	\$0.00	78.50%
American Society for the Prevention of Cruelty to Animals	Telefund Inc	1	Closing	\$2,067,680.00	\$1,592,410.95	\$168,876.00	77.01%
Christian Advocates Serving Evangelism Inc	Donor Care Center Inc	8	Closing	\$886,068.53	\$671,179.99	\$886,813.80	75.75%
Friends of the High Line Inc	DCM Inc	1	Closing	\$18,195.00	\$13,695.00	\$0.00	75.27%
HonestReporting.com Inc	Green Point Call Center Services Inc	8	Closing	\$11,625.00	\$8,700.00	\$0.00	74.84%
San Francisco Opera Association	DCM Inc	8	Closing	\$1,831,484.00	\$1,358,807.54	\$0.00	74.19%
Heritage Foundation Inc (DC)	GiveRight Inc	8	Closing	\$7,162,060.00	\$5,292,293.08	\$1,335,701.00	73.89%
Ballet Theatre Foundation Inc	DCM Inc	1	Closing	\$767,597.00	\$565,153.11	\$0.00	73.63%
New York Cares Inc	Gordon and Schwenkmeyer Inc	1	Interim	\$98,585.00	\$71,453.22	\$2,316.00	72.48%
New York Cares Inc	Gordon and Schwenkmeyer Inc	1	Closing	\$49,015.00	\$35,312.19	\$6,320.00	72.04%
New York Botanical Garden	ComNet Marketing Group Inc	1	Interim	\$74,833.00	\$53,684.08	\$0.00	71.74%
Sierra Club	Donor Services Group LLC	8	Closing	\$800,647.31	\$572,695.99	\$0.00	71.53%
Philharmonic-Symphony Society of New York Inc	DCM Inc	1	Interim	\$2,027,213.25	\$1,440,721.45	\$0.00	71.07%
Police Benevolent Association of Elmira New York Inc	Northeastern Advertising (Morgan, William J)	6	Closing	\$42,510.00	\$30,000.00	\$0.00	70.57%
Sierra Club	Telefund Inc	8	Closing	\$1,206,175.00	\$840,445.12	\$0.00	69.68%
Rochester Philharmonic Orchestra Inc	Bennett Direct Inc	6	Closing	\$363,961.00	\$251,012.00	\$51,373.00	68.97%

TABLE 3: CHARITABLE ORGANIZATIONS - NET PERCENTAGE OF REVENUES RETAINED BY CHARITY

CHARITABLE ORGANIZATION	PROFESSIONAL FUND RAISER	GEO.		GROSS RECEIPTS	NET TO CHARITY	UNCOL- LECTED PLEDGES	% TO CHAR- ITY
Lincoln Center for the Performing Arts Inc	SD&A Teleservices Inc	1	Closing	\$1,428.50	\$971.38	\$0.00	68.00%
Long Island Coalition for Life Educational Trust Fund	Confluent Impact Communications LLC	2	Closing	\$12,816.00	\$8,626.00	\$3,223.00	67.31%
Buffalo Philharmonic Orchestra Society Inc	Bennett Direct Inc	7	Closing	\$438,000.00	\$293,500.00	\$0.00	67.01%
WMHT Educational Telecommunications Inc	Aria Communications Corporation	4	Closing	\$102,435.50	\$68,303.10	\$22,101.50	66.68%
NARAL Pro-Choice America	PDR II Inc	8	Closing	\$104,348.00	\$69,518.00	\$0.00	66.62%
Special Olympics New York Inc	Heritage Company Inc (The)	4	Closing	\$666,539.31	\$443,468.49	\$173,649.54	66.53%
AOPA Foundation Inc	Telefund Inc	8	Closing	\$386,923.50	\$255,681.08	\$33,213.50	66.08%
Association of the Graduates of the United States Military Academy	Harris Connect LLC	3	Closing	\$497,450.00	\$325,788.67	\$106,210.50	65.49%
American Israel Public Affairs Committee	Siegel Marketing Group Inc	8	Closing	\$219,861.00	\$143,326.53	\$92,550.00	65.19%
Boston Ballet Inc	DCM Inc	8	Closing	\$489,166.00	\$318,579.80	\$0.00	65.13%
FreedomWorks Inc	Donor Care Center Inc	8	Closing	\$42,183.36	\$27,462.83	\$39,708.20	65.10%
Humane Society of the United States Inc	USA 800 Inc	8	Closing	\$55,812.85	\$36,314.90	\$0.00	65.07%
New York State Court Clerks Association	Luxcore Ltd	1	Closing	\$32,115.00	\$20,874.75	\$0.00	65.00%
Women's Campaign Forum	Gordon and Schwenkmeyer Inc	8	Closing	\$3,601.00	\$2,331.10	\$656.00	64.73%
Plan International USA Inc	Public Interest Communications Inc	8	Closing	\$129,541.00	\$83,735.39	\$0.00	64.64%
Kappa Kappa Gamma Foundation	Aria Communications Corporation	8	Closing	\$50,366.00	\$32,512.18	\$0.00	64.55%
New York Shakespeare Festival	SD&A Teleservices Inc	1	Closing	\$244,930.00	\$156,621.00	\$19,310.00	63.95%
Boston Ballet Inc	DCM Inc	8	Closing	\$504,527.00	\$322,281.95	\$0.00	63.88%

TABLE 3: CHARITABLE ORGANIZATIONS - NET PERCENTAGE OF REVENUES RETAINED BY CHARITY

CHARITABLE ORGANIZATION	PROFESSIONAL FUND RAISER	GEO. AREA		GROSS RECEIPTS	NET TO CHARITY	UNCOL- LECTED PLEDGES	% TO CHAR- ITY
Wilderness Society	Donor Services Group LLC	8	Closing	\$15,835.00	\$10,080.76	\$6,735.00	63.66%
New York State Tenants & Neighbors Coalition Inc	Gordon and Schwenkmeyer Inc	1	Interim	\$44,741.00	\$28,365.11	\$5,742.00	63.40%
People for the American Way	DCM Inc	8	Interim	\$1,450.00	\$915.85	\$0.00	63.16%
Multiple Sclerosis Association of America Inc	Heritage Company Inc (The)	8	Interim	\$1,894,500.00	\$1,187,502.27	\$0.00	62.68%
TelecomPioneers Charitable Foundation	InfoCision Inc	8	Closing	\$19,638.00	\$12,275.42	\$0.00	62.51%
Planned Parenthood Federation of America Inc	SD&A Teleservices Inc	1	Closing	\$291,555.00	\$181,250.40	\$0.00	62.17%
Longwood Gardens Inc	ComNet Marketing Group Inc	8	Interim	\$141,740.00	\$87,744.07	\$0.00	61.90%
United States Association for United Nations High Commissioner for Refugees	Donor Services Group LLC	8	Closing	\$171,452.00	\$105,878.58	\$0.00	61.75%
League of Conservation Voters Inc	Your Voice Media Inc	8	Interim	\$34,486.00	\$21,158.00	\$0.00	61.35%
WXXI Public Broadcasting Council	Phone Bank Systems Inc	6	Interim	\$142,143.58	\$87,017.74	\$22,003.42	61.22%
Feeding America	MDS Communications Corporation	8	Interim	\$70,953.00	\$43,120.00	\$33,175.00	60.77%
Southern Poverty Law Center Inc	Harris Direct	8	Closing	\$304,890.00	\$185,014.24	\$0.00	60.68%
National Psoriasis Foundation	Harris Connect LLC	8	Closing	\$56,470.00	\$34,161.16	\$55,990.00	60.49%
Food Pantries for the Capital District Inc	Capital District Callers Inc	4	Interim	\$333,838.00	\$200,302.80	\$0.00	60.00%
Heifer Project International Inc	Donor Services Group LLC	8	Closing	\$861,070.00	\$515,339.80	\$141,732.00	59.85%
New York City Ballet Inc	SD&A Teleservices Inc	1	Closing	\$609,777.00	\$363,771.35	\$0.00	59.66%
New York State Tenants & Neighbors Information Service Inc	Gordon and Schwenkmeyer Inc	1	Interim	\$14,538.00	\$8,618.05	\$2,615.00	59.28%
Planned Parenthood Action Fund Inc	Telefund Inc	1	Closing	\$275,106.00	\$162,420.60	\$12,102.00	59.04%

TABLE 3: CHARITABLE ORGANIZATIONS - NET PERCENTAGE OF REVENUES RETAINED BY CHARITY

CHARITABLE ORGANIZATION	PROFESSIONAL FUND RAISER	GEO. P	RE- PORT TYPE (	GROSS RECEIPTS	NET TO CHARITY	UNCOL- LECTED PLEDGES	% TO CHAR- ITY
NYS Troopers PBA Signal 30 Fund Inc	Tan Productions Inc		terim	\$67,420.00	\$39,799.00	\$0.00	59.03%
Environmental Defense Fund Inc	Public Interest Communications Inc	1 Clo	losing	\$533,642.00	\$314,880.00	\$0.00	59.01%
Rochester Philharmonic Orchestra Inc	DCM Inc	6 Clo	losing	\$125,909.10	\$73,640.46	\$0.00	58.49%
Medecins Sans Frontieres USA Inc	Donor Services Group LLC	1 Clo	losing	\$316,308.00	\$184,155.44	\$221,575.00	58.22%
Crohn's & Colitis Foundation of America Inc	InfoCision Inc	1 Clo	losing	\$87,738.00	\$50,987.59	\$0.00	58.11%
National Multiple Sclerosis Society	InfoCision Inc	1 Clo	losing	\$259,040.00	\$150,425.75	\$0.00	58.07%
Miracle Flights for Kids	Tele-Response Center Inc	8 Clo	losing	\$452,329.62	\$261,350.33	\$0.00	57.78%
Planned Parenthood Federation of America Inc	Telefund Inc	1 Clo	losing	\$586,897.27	\$337,457.32	\$191,117.73	57.50%
Mercy Corps	MDS Communications Corporation	8 Int	terim	\$432,240.00	\$246,877.00	\$161,844.00	57.12%
March of Dimes Foundation	Haines & Company Inc	3 Clo	losing	\$694,535.00	\$392,707.00	\$0.00	56.54%
Arthritis Foundation Inc	MDS Communications Corporation	8 Int	terim	\$172,491.00	\$97,077.00	\$115,685.00	56.28%
Public Citizen Inc	Public Interest Communications Inc	8 Cle	losing	\$49,935.00	\$28,101.00	\$0.00	56.28%
Jazz at Lincoln Center Inc	DCM Inc	1 Clo	losing	\$189,955.90	\$105,704.04	\$0.00	55.65%
NARAL Pro-Choice America	Donor Services Group LLC	8 Clo	losing	\$214,501.00	\$119,309.73	\$41,624.00	55.62%
Wilderness Society	ComNet Marketing Group Inc	8 Int	terim	\$170,536.00	\$94,687.11	\$0.00	55.52%
World Wildlife Fund Inc	Fundraising Services Inc	8 Clo	losing	\$53,320.00	\$29,468.00	\$0.00	55.27%
Hunger Action Network of New York State	Capital District Callers Inc	4 Int	terim	\$149,038.00	\$81,970.90	\$0.00	55.00%
Sierra Club	Donor Services Group LLC	8 Clo	losing	\$520,278.13	\$284,102.48	\$0.00	54.61%

TABLE 3: CHARITABLE ORGANIZATIONS - NET PERCENTAGE OF REVENUES RETAINED BY CHARITY

CHARITABLE ORGANIZATION	PROFESSIONAL FUND RAISER	GEO. AREA	RE- PORT TYPE	GROSS RECEIPTS	NET TO CHARITY	UNCOL- LECTED PLEDGES	% TO CHAR- ITY
Kappa Alpha Theta Foundation	Aria Communications Corporation	8	Closing	\$245,598.30	\$134,111.02	\$42,166.48	54.61%
Vermont ETV Inc	ComNet Marketing Group Inc	8	Interim	\$43,852.00	\$23,937.60	\$0.00	54.59%
American Society for the Prevention of Cruelty to Animals	Donor Services Group LLC	1	Closing	\$2,322,588.35	\$1,262,633.11	\$2,231,159.00	54.36%
World Wildlife Fund Inc	Harris Direct	8	Closing	\$114,582.00	\$62,260.80	\$27,499.00	54.34%
Americans United for Life	MDS Communications Corporation	8	Closing	\$308,370.00	\$167,330.00	\$100,875.00	54.26%
League of Women Voters of the United States	Donor Services Group LLC	8	Closing	\$114,397.00	\$61,715.82	\$27,927.00	53.95%
Feeding America	Strategic Direct Marketing	8	Interim	\$262,682.00	\$141,106.00	\$102,064.00	53.72%
Life Issues Institute Inc	MDS Communications Corporation	8	Interim	\$36,927.00	\$19,804.00	\$8,820.00	53.63%
Cooperative for Assistance and Relief Everywhere Inc	MDS Communications Corporation	8	Closing	\$1,848,809.00	\$987,371.00	\$704,603.00	53.41%
USAFA Endowment Inc	RuffaloCODY LLC	8	Closing	\$64,516.67	\$34,367.82	\$133,566.37	53.27%
North Shore Animal League America Inc	InfoCision Inc	2	Closing	\$930,278.16	\$494,945.22	\$0.00	53.20%
Oxfam America Inc	Donor Services Group LLC	8	Closing	\$698,388.07	\$366,570.36	\$177,103.93	52.49%
Police Captains & Lieutenants Association of Erie County Inc	Civic Partners Inc	7	Interim	\$36,376.00	\$19,000.00	\$0.00	52.23%
Anti-Defamation League	Telefund Inc	1	Closing	\$156,184.00	\$81,268.40	\$72,877.00	52.03%
Consumers Union of United States Inc	Donor Services Group LLC	3	Interim	\$328,155.00	\$170,492.57	\$21,393.00	51.95%
Colonial Williamsburg Foundation	Donor Services Group LLC	8	Interim	\$434,714.00	\$223,446.00	\$228,594.00	51.40%
Galapagos Conservancy	Telefund Inc	8	Closing	\$60,435.00	\$31,054.00	\$7,404.00	51.38%
Christian Advocates Serving Evangelism Inc	InfoCision Inc	8	Closing	\$5,340,457.00	\$2,743,421.93	\$0.00	51.37%

TABLE 3: CHARITABLE ORGANIZATIONS - NET PERCENTAGE OF REVENUES RETAINED BY CHARITY

CHARITABLE ORGANIZATION	PROFESSIONAL FUND RAISER	GEO. AREA	RE- PORT TYPE	GROSS RECEIPTS	NET TO CHARITY	UNCOL- LECTED PLEDGES	% TO CHAR- ITY
American Civil Liberties Union Inc	Telefund Inc	1	Closing	\$2,101,020.58	\$1,072,398.55	\$636,224.55	51.04%
United States Olympic Committee	Strategic Direct Marketing	8	Interim	\$1,149,712.00	\$583,546.00	\$697,946.00	50.76%
American Society for the Prevention of Cruelty to Animals	InfoCision Inc	1	Closing	\$60,676.40	\$30,780.52	\$0.00	50.73%
People for the American Way	Your Voice Media Inc	8	Interim	\$255,580.50	\$129,413.00	\$0.00	50.63%
Sierra Club	Harris Direct	8	Closing	\$26,615.00	\$13,327.00	\$0.00	50.07%
Amnesty International of the USA Inc	Donor Services Group LLC	1	Closing	\$159,005.00	\$79,564.44	\$95,895.00	50.04%
American Legion-Sergeant Walter Adams Post #1021	Capital District Callers Inc	4	Closing	\$25,213.00	\$12,606.50	\$0.00	50.00%
Amityville Patrolmen's Benevolent Association Inc	Tan Productions Inc	2	Closing	\$30,225.00	\$15,112.50	\$0.00	50.00%
Broome County Sheriff's Law Enforcement Officers Association	Northeastern Advertising (Morgan, William J)	5	Closing	\$31,997.50	\$15,998.75	\$0.00	50.00%
Captain William Dale O'Brien Detachment Marine Corps League	Capital District Callers Inc	4	Interim	\$20,644.00	\$10,322.00	\$0.00	50.00%
City of Poughkeepsie Police Benevolent Association	Tan Productions Inc	3	Closing	\$6,625.00	\$3,312.50	\$0.00	50.00%
Cohoes Police Officers Union Inc	Nordel Publishing Inc	4	Interim	\$12,210.00	\$6,105.00	\$0.00	50.00%
Cornerstone Soup Kitchen & Food Pantry Inc	Capital District Callers Inc	4	Interim	\$150,715.00	\$75,357.50	\$0.00	50.00%
East Hampton Town Police Benevolent Association	Tan Productions Inc	2	Closing	\$28,980.00	\$14,490.00	\$0.00	50.00%
Electric City Detachment Marine Corps League	Capital District Callers Inc	4	Interim	\$14,697.00	\$7,348.50	\$0.00	50.00%
Glen Cove City Police Benevolent Association Inc	Tan Productions Inc	2	Closing	\$39,940.00	\$19,970.00	\$0.00	50.00%
Northeast Mobile Search & Rescue Inc	Capital District Callers Inc	4	Interim	\$65,070.00	\$32,535.00	\$0.00	50.00%
Northport Police Benevolent Association Inc	Tan Productions Inc	2	Closing	\$21,159.00	\$10,579.50	\$0.00	50.00%

TABLE 3: CHARITABLE ORGANIZATIONS - NET PERCENTAGE OF REVENUES RETAINED BY CHARITY

CHARITABLE ORGANIZATION	PROFESSIONAL FUND RAISER	GEO. AREA		GROSS RECEIPTS	NET TO CHARITY	UNCOL- LECTED PLEDGES	% TO CHAR- ITY
NYS Troopers PBA Signal 30 Fund Inc	Tan Productions Inc	4	Closing	\$24,560.00	\$12,280.00	\$0.00	50.00%
Patrolmen's Benevolent Association of Long Beach New	Tail Productions inc	4	Closing	\$24,300.00	\$12,280.00	\$0.00	30.00%
York Inc	Tan Productions Inc	2	Closing	\$30,300.00	\$15,150.00	\$0.00	50.00%
Port Washington Police Athletic League Inc	Tan Productions Inc	2	Interim	\$17,775.00	\$8,887.50	\$0.00	50.00%
Stop the Violence Inc	Capital District Callers Inc	4	Interim	\$92,920.00	\$46,460.00	\$0.00	50.00%
Tompkins County Deputy Sheriffs' Association Inc	Community Advertising Inc	5	Interim	\$56,055.00	\$28,027.50	\$0.00	50.00%
Troy Detachment Marine Corps League Inc	Capital District Callers Inc	4	Interim	\$20,644.00	\$10,322.00	\$0.00	50.00%
United Breast Cancer Foundation	Capital District Callers Inc	2	Interim	\$158,821.00	\$79,410.50	\$0.00	50.00%
Waterford Emergency Team Inc	Capital District Callers Inc	4	Interim	\$46,484.00	\$23,242.00	\$0.00	50.00%
National Children Leukemia Foundation Inc	Associated Community Services Inc	1	Interim	\$976,961.00	\$488,480.47	\$0.00	50.00%
MedicAlert Foundation United States Inc	Directline Technologies Inc	8	Closing	\$244,070.00	\$121,670.00	\$34,763.00	49.85%
Kappa Kappa Gamma Foundation	Aria Communications Corporation	8	Closing	\$34,946.00	\$17,378.31	\$2,915.00	49.73%
American Diabetes Association Inc	InfoCision Inc	8	Closing	\$521,742.10	\$258,338.08	\$0.00	49.51%
Empire State College Foundation Inc	Lester Inc	4	Closing	\$101,357.00	\$50,169.00	\$42,094.00	49.50%
Concerned Women for America	InfoCision Inc	8	Closing	\$1,907,566.00	\$935,619.24	\$0.00	49.05%
National Organization for Women-New York State Inc	Gordon and Schwenkmeyer Inc	4	Interim	\$134,362.00	\$65,372.30	\$31,538.00	48.65%
Leukemia and Lymphoma Society Inc	Haines & Company Inc	3	Closing	\$809,948.00	\$393,315.00	\$0.00	48.56%
Operation Smile Inc	Strategic Direct Marketing	8	Closing	\$1,479,027.00	\$717,844.00	\$617,612.00	48.53%
National Museum of Women in the Arts Inc	PDR II Inc	8	Closing	\$48,149.00	\$23,319.00	\$0.00	48.43%

TABLE 3: CHARITABLE ORGANIZATIONS - NET PERCENTAGE OF REVENUES RETAINED BY CHARITY

CHARITABLE ORGANIZATION	PROFESSIONAL FUND RAISER	GEO. AREA	RE- PORT TYPE	GROSS RECEIPTS	NET TO CHARITY	UNCOL- LECTED PLEDGES	% TO CHAR- ITY
Jane Goodall Institute for Wildlife Research, Education and							
Conservation	Your Voice Media Inc	8	Interim	\$136,375.00	\$65,579.00	\$0.00	48.09%
Autism Spectrum Disorder Foundation Inc	Associated Community Services Inc	8	Interim	\$630,427.44	\$302,605.17	\$0.00	48.00%
Medecins Sans Frontieres USA Inc	Harris Direct	1	Interim	\$1,559,070.00	\$745,110.25	\$55,581.00	47.79%
Enlisted Association of the New York National Guard	Heritage Company Inc (The)	4	Interim	\$29,438.00	\$13,977.22	\$0.00	47.48%
WSKG Public Telecommunications Council	ComNet Marketing Group Inc	5	Interim	\$4,063.22	\$1,928.05	\$0.00	47.45%
American Diabetes Association Inc	InfoCision Inc	8	Closing	\$2,604,975.02	\$1,221,857.18	\$0.00	46.90%
United Farm Workers of America	Gordon and Schwenkmeyer Inc	8	Interim	\$263,305.06	\$123,365.55	\$157,647.94	46.85%
New York State Right to Life Committee Inc	Capitol Resources Inc	4	Closing	\$35,935.50	\$16,750.50	\$17,605.00	46.61%
Organic Consumers Association	Hudson Bay Company of Illinois Inc	8	Interim	\$327,712.00	\$150,337.55	\$100,017.00	45.87%
Gay & Lesbian Alliance Against Defamation Inc	SD&A Teleservices Inc	8	Closing	\$101,883.00	\$46,647.00	\$0.00	45.78%
American Lung Association Inc	InfoCision Inc	8	Closing	\$561,549.90	\$256,834.07	\$0.00	45.74%
Planned Parenthood Federation of America Inc	Donor Services Group LLC	1	Interim	\$582,622.88	\$265,974.56	\$799,917.12	45.65%
Human Rights Campaign Inc	Donor Services Group LLC	8	Closing	\$700,497.00	\$316,065.88	\$346,889.00	45.12%
Leukemia and Lymphoma Society Inc	InfoCision Inc	3	Interim	\$795,511.09	\$358,881.15	\$0.00	45.11%
Police Benevolent Association of Watkins Glen Inc	Northeastern Advertising (Morgan, William J)	6	Closing	\$21,957.50	\$9,880.88	\$0.00	45.00%
Circle of Friends for American Veterans	Associated Community Services Inc	8	Interim	\$121,980.11	\$54,891.05	\$0.00	45.00%
Deputies Association of the County of Steuben	Community Advertising Inc	6	Interim	\$62,040.00	\$27,918.00	\$0.00	45.00%
Horseheads Police Benevolent Association Inc	Community Advertising Inc	6	Interim	\$66,295.00	\$29,832.75	\$0.00	45.00%

TABLE 3: CHARITABLE ORGANIZATIONS - NET PERCENTAGE OF REVENUES RETAINED BY CHARITY

CHARITABLE ORGANIZATION	PROFESSIONAL FUND RAISER	GEO. AREA		GROSS RECEIPTS	NET TO CHARITY	UNCOL- LECTED PLEDGES	% TO CHAR- ITY
Horseheads Police Benevolent Association Inc	Community Advertising Inc	6	Interim	\$66,770.00	\$30,046.50	\$0.00	45.00%
Saratoga County Deputy Sheriff's PBA	Nordel Publishing Inc	4	Interim	\$37,030.00	\$16,663.50	\$0.00	45.00%
Waverly Police Benevolent Association	VanHouten, Richard Todd	5	Interim	\$26,910.00	\$12,109.50	\$0.00	45.00%
Defeat Diabetes Foundation Inc	Capital District Callers Inc	8	Interim	\$79,748.00	\$35,886.60	\$0.00	45.00%
Veterans Support Foundation	Associated Community Services Inc	8	Interim	\$1,329,169.83	\$598,126.40	\$0.00	45.00%
Foundation for American Veterans Inc	Associated Community Services Inc	8	Interim	\$7,015,231.34	\$3,156,853.96	\$0.00	45.00%
Firefighters Support Services Inc	Associated Community Services Inc	8	Interim	\$1,914,654.17	\$861,594.33	\$0.00	45.00%
Breast Cancer Charities of America Inc	Associated Community Services Inc	8	Interim	\$4,543,553.56	\$2,044,598.99	\$0.00	45.00%
Law Enforcement Education Program	Associated Community Services Inc	8	Interim	\$1,508,898.38	\$679,004.22	\$0.00	45.00%
Children's Cancer Recovery Foundation	Associated Community Services Inc	8	Interim	\$1,347,311.61	\$606,290.14	\$0.00	45.00%
Breast Cancer Society Inc	Associated Community Services Inc	8	Interim	\$11,654,924.22	\$5,244,681.67	\$0.00	45.00%
Long Island Pythian Council	Leal Associates Inc	2	Closing	\$43,226.00	\$19,363.00	\$0.00	44.79%
United States Association for United Nations High Commissioner for Refugees	Donor Services Group LLC	8	Closing	\$57,672.00	\$25,827.41	\$45,464.00	44.78%
Western New York Public Broadcasting Association	Phone Bank Systems Inc	7	Interim	\$119,771.21	\$53,567.21	\$14,363.17	44.72%
Planned Parenthood Federation of America Inc	Harris Direct	1	Closing	\$181,276.61	\$80,808.41	\$41,112.39	44.58%
Holt International Children's Services Inc	MDS Communications Corporation	8	Interim	\$56,385.00	\$25,113.00	\$39,362.00	44.54%
National Right to Life Committee Inc	MDS Communications Corporation	8	Interim	\$619,071.00	\$273,384.00	\$287,163.00	44.16%
Putnam County Sheriff's Department Police Benevolent Association	Community Services Inc	3	Closing	\$47,554.00	\$20,923.76	\$0.00	44.00%

TABLE 3: CHARITABLE ORGANIZATIONS - NET PERCENTAGE OF REVENUES RETAINED BY CHARITY

CHARITABLE ORGANIZATION	PROFESSIONAL FUND RAISER	GEO. AREA	RE- PORT TYPE	GROSS RECEIPTS	NET TO CHARITY	UNCOL- LECTED PLEDGES	% TO CHAR- ITY
National Association for the Advancement of Colored							
People	Aria Communications Corporation	8	Closing	\$6,849.00	\$3,000.49	\$0.00	43.81%
New York and Presbyterian Hospital	Telecomp Inc	1	Closing	\$646,454.00	\$279,274.37	\$148,572.00	43.20%
Colonie Police Benevolent Association Inc	Nordel Publishing Inc	4	Interim	\$149,716.00	\$64,603.40	\$0.00	43.15%
New York Finger Lakes Region Police Officers Local #195 of the AFSCME AFL-CIO	Community Advertising Inc	5	Interim	\$62,370.00	\$26,819.10	\$0.00	43.00%
New York Finger Lakes Region Police Officers Local #195 of the AFSCME AFL-CIO	Community Advertising Inc	5	Closing	\$62,710.00	\$26,965.30	\$0.00	43.00%
NARAL Pro-Choice America	Telefund Inc	8	Closing	\$171,454.15	\$72,156.75	\$73,442.85	42.09%
Croton Police Association Inc	Community Services Inc	3	Closing	\$46,822.00	\$19,665.24	\$0.00	42.00%
Chemung County Deputy Sheriff's Association	Community Advertising Inc	6	Interim	\$68,685.00	\$28,847.70	\$0.00	42.00%
Boston Ballet Inc	DCM Inc	8	Closing	\$177,283.00	\$74,442.47	\$0.00	41.99%
National Rifle Association of America	InfoCision Inc	8	Closing	\$17,988,751.73	\$7,532,056.89	\$0.00	41.87%
Anti-Defamation League	Integral Resources Inc	1	Interim	\$116,950.17	\$48,766.48	\$18,575.51	41.70%
Memorial Sloan-Kettering Cancer Center	Donor Services Group LLC	1	Closing	\$721,706.00	\$300,237.30	\$173,809.00	41.60%
Southern Poverty Law Center Inc	Telefund Inc	8	Closing	\$676,794.60	\$281,261.53	\$557,535.40	41.56%
National Children's Cancer Society Inc	Heritage Company Inc (The)	8	Interim	\$2,643,834.17	\$1,096,201.76	\$1,268,235.00	41.46%
Parents, Families and Friends of Lesbians and Gays Inc	Donor Services Group LLC	8	Closing	\$68,655.00	\$28,299.50	\$16,576.00	41.22%
Jane Goodall Institute for Wildlife Research, Education and Conservation	Public Interest Communications Inc	8	Closing	\$113,131.50	\$46,486.26	\$66,445.00	41.09%
NARAL Pro-Choice America	Your Voice Media Inc	8	Interim	\$96,115.00	\$39,395.50	\$0.00	40.99%
Foundation for AIDS Research	Telefund Inc	1	Closing	\$126,918.00	\$51,877.43	\$43,082.00	40.87%

TABLE 3: CHARITABLE ORGANIZATIONS - NET PERCENTAGE OF REVENUES RETAINED BY CHARITY

CHARITABLE ORGANIZATION	PROFESSIONAL FUND RAISER	GEO.		GROSS RECEIPTS	NET TO CHARITY	UNCOL- LECTED PLEDGES	% TO CHAR- ITY
CHARITABLE ORGANIZATION	TROFESSIONAL FUND RAISER	AKEA		GROSS RECEII 15	CHARITI	TLEDGES	111
MedicAlert Foundation United States Inc	Directline Technologies Inc	8	Closing	\$166,551.00	\$67,732.00	\$36,963.00	40.67%
Mercy Corps	Donor Services Group LLC	8	Closing	\$493,179.00	\$198,579.92	\$225,881.00	40.27%
Aeneas McDonald Police Benevolent Association	Northeastern Advertising (Morgan, William J)	6	Closing	\$25,775.00	\$10,310.00	\$0.00	40.00%
Chemung County Corrections Officers Local #3978	Northeastern Advertising (Morgan, William J)	6	Closing	\$16,855.00	\$6,742.00	\$0.00	40.00%
Elmira Heights Police Benevolent Association Inc	Community Advertising Inc	6	Interim	\$39,015.00	\$15,606.00	\$0.00	40.00%
Ithaca Police Benevolent Association	Community Advertising Inc	5	Interim	\$45,615.00	\$18,246.00	\$0.00	40.00%
Police Benevolent Association of Binghamton New York Inc	Northeastern Advertising (Morgan, William J)	5	Closing	\$31,317.50	\$12,527.00	\$0.00	40.00%
Police Benevolent Association of the City of White Plains Inc	Division 1 Calling Center Inc	3	Interim	\$71,430.00	\$28,572.00	\$0.00	40.00%
Southern Tier Canine Association Inc	Northeastern Advertising (Morgan, William J)	5	Closing	\$16,555.00	\$6,622.00	\$0.00	40.00%
Suffolk County Police Athletic League Inc	D & D Telemarketing Inc	2	Closing	\$108,636.00	\$43,454.40	\$0.00	40.00%
Suffolk County Police Memorial Fund Inc	D & D Telemarketing Inc	2	Closing	\$130,560.00	\$52,224.00	\$0.00	40.00%
Alzheimers Disease and Related Disorders Association Inc	InfoCision Inc	8	Closing	\$301,843.22	\$118,720.30	\$0.00	39.33%
International Campaign for Tibet	Public Interest Communications Inc	8	Closing	\$30,302.00	\$11,844.45	\$0.00	39.09%
Dutchess Community College Foundation Inc	Lester Inc	3	Closing	\$16,403.00	\$6,343.00	\$4,535.00	38.67%
American Lebanese Syrian Associated Charities Inc	InfoCision Inc	8	Interim	\$2,339,981.21	\$898,370.02	\$0.00	38.39%
Cancer Fund of America Inc	Bee LC	8	Closing	\$119,179.00	\$45,705.00	\$57,566.00	38.35%
Allegany County Deputy Sheriffs Association Inc	Community Advertising Inc	7	Interim	\$53,340.00	\$20,269.20	\$0.00	38.00%
Crystal City Police Benevolent Association Inc	Community Advertising Inc	6	Interim	\$48,390.00	\$18,388.20	\$0.00	38.00%

TABLE 3: CHARITABLE ORGANIZATIONS - NET PERCENTAGE OF REVENUES RETAINED BY CHARITY

CHARITABLE ORGANIZATION	PROFESSIONAL FUND RAISER	GEO. AREA		GROSS RECEIPTS	NET TO CHARITY	UNCOL- LECTED PLEDGES	% TO CHAR- ITY
Endicott Police Benevolent Association Inc	Community Advertising Inc	5	Interim	\$35,030.00	\$13,311.40	\$0.00	38.00%
Vestal Police Benevolent Association Inc	Community Advertising Inc	5	Interim	\$64,590.00	\$24,544.20	\$0.00	38.00%
Oneonta Police Benevolent Association	Community Advertising Inc	5	Interim	\$53,095.00	\$20,176.01	\$0.00	38.00%
League of Conservation Voters Inc	SD&A Teleservices Inc	8	Closing	\$74,674.00	\$28,272.55	\$0.00	37.86%
Oxfam America Inc	Telefund Inc	8	Closing	\$335,140.81	\$126,602.75	\$150,041.19	37.78%
League of Women Voters of the United States	Gordon and Schwenkmeyer Inc	8	Interim	\$70,638.00	\$26,607.46	\$25,554.00	37.67%
New York Public Radio	Aria Communications Corporation	1	Interim	\$202,971.24	\$76,402.65	\$112,728.95	37.64%
U S English Inc	InfoCision Inc	8	Closing	\$330,963.21	\$124,033.45	\$0.00	37.48%
American Lung Association Inc	MDS Communications Corporation	8	Interim	\$205,985.00	\$77,104.00	\$95,084.00	37.43%
Gay & Lesbian Alliance Against Defamation Inc	Aria Communications Corporation	8	Closing	\$12,048.00	\$4,500.00	\$7,362.00	37.35%
SADD Inc	Tele-Response Center Inc	8	Closing	\$481,385.39	\$178,472.50	\$0.00	37.07%
Fulton Police Benevolent Association	Sound Exchange (The) (Hurd, James H)	5	Closing	\$15,667.00	\$5,796.79	\$0.00	37.00%
Lake City Police Club	Sound Exchange (The) (Hurd, James H)	5	Closing	\$28,850.00	\$10,674.50	\$0.00	37.00%
Putnam County Volunteer Fireman's Association Inc	Community Services Inc	3	Interim	\$64,080.00	\$23,709.60	\$0.00	37.00%
Erie County Association of Chiefs of Police Inc	Civic Partners Inc	7	Interim	\$40,756.00	\$15,000.00	\$0.00	36.80%
Scarsdale Police Benevolent Association Inc	Townsell Telecom Inc	3	Closing	\$274,836.00	\$100,942.60	\$0.00	36.73%
National Cancer Coalition Inc	Bee LC	8	Interim	\$164,777.00	\$60,290.00	\$51,482.00	36.59%
Schenectady Patrolmen's Benevolent Association	Stage Door Music Productions Inc	4	Closing	\$2,566.00	\$933.50	\$0.00	36.38%

TABLE 3: CHARITABLE ORGANIZATIONS - NET PERCENTAGE OF REVENUES RETAINED BY CHARITY

CHARITABLE ORGANIZATION	PROFESSIONAL FUND RAISER	GEO. AREA	RE- PORT TYPE	GROSS RECEIPTS	NET TO CHARITY	UNCOL- LECTED PLEDGES	% TO CHAR- ITY
Smile Train Inc	InfoCision Inc	1	Closing	\$882,825.67	\$317,361.56	\$0.00	35.95%
League of Conservation Voters Inc	Your Voice Media Inc	8	Closing	\$30,823.00	\$11,017.50	\$0.00	35.74%
Mothers Against Drunk Driving	Heritage Company Inc (The)	8	Interim	\$2,528,785.54	\$894,755.18	\$1,292,127.48	35.38%
New York State Right to Life Committee Inc	MDS Communications Corporation	4	Closing	\$30,363.00	\$10,694.00	\$12,679.00	35.22%
Planned Parenthood Action Fund Inc	Aria Communications Corporation	1	Interim	\$4,615.00	\$1,617.70	\$73.00	35.05%
Vietnam Veterans of America Chapter 803 Uniformed Firefighters Association of the City of Mount	Northeastern Advertising (Morgan, William J)	6	Closing	\$12,458.00	\$4,360.70	\$0.00	35.00%
Vernon NY Inc	Division 1 Calling Center Inc	3	Interim	\$49,897.50	\$17,464.13	\$0.00	35.00%
Correction Officers Benevolent Association of Rockland County Inc	National Benefit Company	3	Closing	\$59,624.00	\$20,868.40	\$0.00	35.00%
Police Association of the City of Yonkers Inc	Division 1 Calling Center Inc	3	Interim	\$92,334.00	\$32,316.90	\$0.00	35.00%
Bath Police Benevolent Association	Community Advertising Inc	6	Interim	\$36,990.00	\$12,946.50	\$0.00	35.00%
Cattaraugus County Sheriff's Employees' Benevolent Association	Community Advertising Inc	7	Interim	\$68,355.00	\$23,924.25	\$0.00	35.00%
Chemung County Emergency Protective Inc	Northeastern Advertising (Morgan, William J)	6	Closing	\$4,220.00	\$1,477.00	\$0.00	35.00%
Chenango County Law Enforcement Association	Community Advertising Inc	5	Interim	\$45,090.00	\$15,781.50	\$0.00	35.00%
Eastchester Police Benevolent Association	Division 1 Calling Center Inc	3	Interim	\$20,175.00	\$7,061.25	\$0.00	35.00%
Eastchester Professional Firefighters Local 916	S & M Enterprises Inc	3	Interim	\$27,820.00	\$9,737.00	\$1,100.00	35.00%
Otsego County Deputy Sheriffs Police Benevolent Association	Community Advertising Inc	5	Interim	\$52,285.00	\$18,299.75	\$0.00	35.00%
Owego Police Benevolent Association	Community Advertising Inc	5	Closing	\$36,575.00	\$12,801.25	\$0.00	35.00%
Police Athletic League of Yonkers Foundation Inc	Division 1 Calling Center Inc	3	Interim	\$72,635.00	\$25,422.25	\$0.00	35.00%

TABLE 3: CHARITABLE ORGANIZATIONS - NET PERCENTAGE OF REVENUES RETAINED BY CHARITY

CHARITABLE ORGANIZATION	PROFESSIONAL FUND RAISER	GEO.		GROSS RECEIPTS	NET TO CHARITY	UNCOL- LECTED PLEDGES	% TO CHAR- ITY
Rockland County Sheriffs Deputies Association Inc	National Benefit Company	3	Interim	\$94,515.00	\$33,080.25	\$0.00	35.00%
Spring Valley Policemens Benevolent Association	National Benefit Company	3	Interim	\$26,383.00	\$9,234.05	\$0.00	35.00%
Suffolk County Detective Investigators Police Benevolent				DO 5 7 41 00	Ф20,000,25	фо оо	25.000/
Association	D & D Telemarketing Inc	2	Interim	\$85,741.00	\$30,009.35	\$0.00	35.00%
Suffolk County Police Conference Inc	Tan Productions Inc	2	Closing	\$35,769.00	\$12,519.15	\$0.00	35.00%
Village of Ossining Policemans Benevolent Association Inc	National Benefit Company	3	Interim	\$30,558.00	\$10,695.30	\$0.00	35.00%
Woman to Woman Breast Cancer Foundation Inc	Directele Inc	8	Interim	\$78,600.03	\$27,510.01	\$0.00	35.00%
New York State Association of Chiefs of Police Inc	Civic Partners Inc	4	Interim	\$293,922.00	\$102,872.00	\$0.00	35.00%
American Council of the Blind Inc	Integral Resources Inc	8	Interim	\$280,542.41	\$97,743.03	\$124,160.07	34.84%
Lake Mohegan Professional Fire Fighters Association Inc	S & M Enterprises Inc	3	Closing	\$23,750.00	\$8,222.50	\$1,120.00	34.62%
Yonkers Police Captains, Lieutenants & Sergeants Benevolent Association	Townsell Telecom Inc	3	Interim	\$110,743.00	\$38,222.90	\$0.00	34.51%
Ten Lives Club Inc	Directele Inc	7	Closing	\$92,864.10	\$31,573.79	\$0.00	34.00%
American Heart Association Inc	InfoCision Inc	8	Closing	\$1,388,965.62	\$471,550.66	\$0.00	33.95%
Middletown NY Police Benevolent Association	National Benefit Company	3	Interim	\$44,571.00	\$15,006.00	\$0.00	33.67%
Museum of Science	ComNet Marketing Group Inc	8	Interim	\$26,146.00	\$8,755.81	\$0.00	33.49%
National Foundation for Cancer Research Inc	InfoCision Inc	8	Closing	\$80,206.39	\$26,742.26	\$0.00	33.34%
Government Accountability Project Inc	Hudson Bay Company of Illinois Inc	8	Interim	\$82,101.00	\$27,302.40	\$0.00	33.25%
Children's Wish Foundation International Inc	Heritage Company Inc (The)	8	Interim	\$5,933,212.55	\$1,963,858.61	\$2,162,569.00	33.10%
National Organization for Women Inc	Telefund Inc	8	Closing	\$383,583.38	\$126,777.35	\$141,262.62	33.05%

TABLE 3: CHARITABLE ORGANIZATIONS - NET PERCENTAGE OF REVENUES RETAINED BY CHARITY

CHARITABLE ORGANIZATION	PROFESSIONAL FUND RAISER	GEO.		GROSS RECEIPTS	NET TO CHARITY	UNCOL- LECTED PLEDGES	% TO CHAR- ITY
Policemen's Benevolent Association of Westchester County							
Inc	S & M Enterprises Inc	3	Closing	\$59,110.00	\$19,506.30	\$2,120.00	33.00%
Multiple Sclerosis Association of America Inc	Strategic Direct Marketing	8	Closing	\$388,273.00	\$128,109.00	\$127,653.00	32.99%
GLSEN Inc	Telefund Inc	1	Closing	\$40,901.04	\$13,454.35	\$14,633.96	32.89%
Empire State Association of the Deaf Inc	Heritage Company Inc (The)	6	Interim	\$19,975.95	\$6,500.00	\$10,368.05	32.54%
Woodrow Wilson National Fellowship Foundation	ComNet Marketing Group Inc	8	Closing	\$8,780.59	\$2,838.46	\$0.00	32.33%
Maritime Aquarium of Norwalk Inc	ComNet Marketing Group Inc	8	Closing	\$24,290.00	\$7,844.30	\$0.00	32.29%
Union of Concerned Scientists Inc	Donor Services Group LLC	8	Closing	\$90,041.00	\$28,935.74	\$31,464.00	32.14%
National Federation of the Blind of New York State Inc	Capital District Callers Inc	1	Interim	\$121,735.00	\$38,955.20	\$0.00	32.00%
Amnesty International of the USA Inc	Harris Direct	1	Interim	\$183,054.08	\$57,976.23	\$8,904.92	31.67%
Haverstraw Police Athletic League Inc	Stage Door Music Productions Inc	3	Closing	\$35,838.00	\$11,206.52	\$0.00	31.27%
NARAL Pro-Choice America	Public Interest Communications Inc	8	Closing	\$271,082.00	\$84,446.01	\$141,868.50	31.15%
National Trust for Historic Preservation in the United States	Donor Services Group LLC	8	Closing	\$164,194.00	\$51,145.79	\$102,775.00	31.15%
People for the American Way	ComNet Marketing Group Inc	8	Interim	\$144,268.50	\$44,800.00	\$0.00	31.05%
Greenburgh Uniformed Firefighters Association Inc	S & M Enterprises Inc	3	Interim	\$38,250.00	\$11,857.50	\$2,100.00	31.00%
Police Benevolent Association of Pleasantville New York Inc	S & M Enterprises Inc	3	Interim	\$26,315.00	\$8,157.65	\$1,450.00	31.00%
Buffalo Police Benevolent Association Inc	Campaign Headquarters Inc	7	Closing	\$136,735.50	\$42,388.00	\$0.00	31.00%
Uniformed Fire Fighters Association of the City of New Rochelle Inc	S & M Enterprises Inc	3	Interim	\$44,640.00	\$13,834.40	\$4,400.00	30.99%
University of Colorado Foundation Inc	RuffaloCODY LLC	8	Interim	\$1,124,366.13	\$348,302.70	\$0.00	30.98%

TABLE 3: CHARITABLE ORGANIZATIONS - NET PERCENTAGE OF REVENUES RETAINED BY CHARITY

CHARITABLE ORGANIZATION	PROFESSIONAL FUND RAISER	GEO.		GROSS RECEIPTS	NET TO CHARITY	UNCOL- LECTED PLEDGES	% TO CHAR- ITY
Jane Goodall Institute for Wildlife Research, Education and	TROTESSIONNET CITE AMBER	744627		GROSS RECEIT IS	CHIMIT	TEEDGES	
Conservation	Donor Services Group LLC	8	Closing	\$6,019.00	\$1,831.92	\$9,311.00	30.44%
Southern Poverty Law Center Inc	Donor Services Group LLC	8	Closing	\$20,502.00	\$6,237.34	\$17,033.00	30.42%
Oneida County Police Benevolent Association Inc	Stage Door Music Productions Inc	5	Closing	\$26,380.00	\$8,019.00	\$0.00	30.40%
Southern Poverty Law Center Inc	Donor Services Group LLC	8	Interim	\$73,871.00	\$22,325.12	\$50,475.00	30.22%
Amnesty International of the USA Inc	Your Voice Media Inc	1	Interim	\$128,229.00	\$38,708.00	\$0.00	30.19%
Jazz at Lincoln Center Inc	DCM Inc	1	Closing	\$45,130.00	\$13,555.92	\$0.00	30.04%
Cayuga Club Police Benevolent Association Inc	Spotlight Music Productions Inc	7	Interim	\$51,854.00	\$15,571.00	\$0.00	30.03%
Sullivan County Patrolmens Benevolent Association	Mako Enterprises (Grimm, Robert)	3	Closing	\$22,478.00	\$6,748.00	\$0.00	30.02%
Depew Police Benevolent Association Inc	Spotlight Music Productions Inc	7	Interim	\$38,833.00	\$11,655.00	\$0.00	30.01%
Ossining Police Athletic League	Spotlight Music Productions Inc	3	Interim	\$29,703.00	\$8,914.00	\$0.00	30.01%
Oswego County Lodge-NYS Lodge #1 of the Fraternal Order of Police	Spotlight Music Productions Inc	5	Closing	\$24,835.00	\$7,453.00	\$0.00	30.01%
Ossining Police Athletic League	Spotlight Music Productions Inc	3	Closing	\$41,779.00	\$12,537.00	\$0.00	30.01%
United Breast Cancer Foundation	Heritage Company Inc (The)	2	Interim	\$832,903.88	\$249,871.17	\$733,475.62	30.00%
Uniformed Court Officers Association of Suffolk County Inc	Tan Productions Inc	2	Closing	\$66,238.00	\$19,871.40	\$0.00	30.00%
Broome County Humane Society and Relief Association	Community Advertising Inc	5	Interim	\$25,430.00	\$7,629.00	\$0.00	30.00%
Cheektowaga Police Captains and Lieutenants Association Inc	Civic Partners Inc	7	Interim	\$47,214.00	\$14,164.20	\$0.00	30.00%
Lynbrook Police Benevolent Association Inc	Island Marketing Consultants Inc	2	Closing	\$24,911.00	\$7,473.30	\$0.00	30.00%
Monticello Policemen's Benevolent Association Inc	National Benefit Company	3	Closing	\$35,721.00	\$10,716.30	\$0.00	30.00%

TABLE 3: CHARITABLE ORGANIZATIONS - NET PERCENTAGE OF REVENUES RETAINED BY CHARITY

CHARITABLE ORGANIZATION	PROFESSIONAL FUND RAISER	GEO.		GROSS RECEIPTS	NET TO CHARITY	UNCOL- LECTED PLEDGES	% TO CHAR- ITY
CHARITABLE ORGANIZATION	I KOFESSIONAL FUND KAISEK	AKEA		GROSS RECEII 15	CHARITI	1 LEDGES	111
Nassau County Deputy Sheriffs Benevolent Association Inc	Tan Productions Inc	2	Interim	\$20,870.00	\$6,261.00	\$0.00	30.00%
Orange County Deputy Sheriffs' Police Benevolent							
Association Inc	National Benefit Company	3	Closing	\$51,580.00	\$15,474.00	\$0.00	30.00%
Peekskill Police Association Inc	Starlet Music Productions (Corbett, Herbert J)	3	Closing	\$76,335.00	\$22,900.50	\$0.00	30.00%
Police Conference of New York Inc	Townsell Telecom Inc	4	Interim	\$212,164.00	\$63,649.20	\$0.00	30.00%
Police Fresh Air Fund of Westchester County Inc	Division 1 Calling Center Inc	3	Interim	\$12,014.00	\$3,604.20	\$0.00	30.00%
Schenectady County Sheriffs Benevolent Association	Civic Partners Inc	4	Closing	\$22,755.00	\$6,826.50	\$0.00	30.00%
Shomrai Tzedek Society Inc	Tan Productions Inc	1	Interim	\$5,551.00	\$1,665.30	\$0.00	30.00%
Southside Cyclones Football Club Inc	Guaranteed Integrity Inc	6	Closing	\$45,338.00	\$13,601.40	\$0.00	30.00%
Town Police Fraternity Inc	Starlet Music Productions (Corbett, Herbert J)	3	Closing	\$51,260.00	\$15,378.00	\$0.00	30.00%
Sierra Club	PDR II Inc	8	Closing	\$717,582.00	\$213,276.00	\$0.00	29.72%
Care Net	Strategic Direct Marketing	8	Interim	\$124,965.01	\$37,075.31	\$43,745.49	29.67%
Greece Police Gold Badge Club	Stage Door Music Productions Inc	6	Closing	\$6,937.00	\$2,029.25	\$0.00	29.25%
Amnesty International of the USA Inc	Public Interest Communications Inc	1	Closing	\$555,946.34	\$161,331.16	\$291,504.94	29.02%
World Wildlife Fund Inc	Donor Services Group LLC	8	Closing	\$517,964.10	\$148,826.82	\$205,193.90	28.73%
Defenders of Wildlife Inc	Public Interest Communications Inc	8	Closing	\$637,926.50	\$181,204.36	\$0.00	28.41%
Lambda Legal Defense & Education Fund Inc	Public Interest Communications Inc	1	Interim	\$29,641.34	\$8,380.44	\$58,082.12	28.27%
Cicero Police Benevolent Association Inc	Guaranteed Integrity Inc	5	Closing	\$41,164.00	\$11,525.92	\$0.00	28.00%
Badge and Shield Club Inc	Campaign Headquarters Inc	7	Closing	\$81,833.00	\$22,913.00	\$0.00	28.00%

TABLE 3: CHARITABLE ORGANIZATIONS - NET PERCENTAGE OF REVENUES RETAINED BY CHARITY

CHARITABLE ORGANIZATION	PROFESSIONAL FUND RAISER	GEO. AREA		GROSS RECEIPTS	NET TO CHARITY	UNCOL- LECTED PLEDGES	% TO CHAR- ITY
Mothers Against Drunk Driving	Heritage Company Inc (The)	8	Interim	\$363,390.50	\$101,049.25	\$134,630.50	27.81%
Onondaga County Volunteer Firemen's Association Inc	Stage Door Music Productions Inc	5	Closing	\$36,576.50	\$10,146.56	\$0.00	27.74%
New York State Association of PBA's Inc	Mac Communications (MacDonald, John T)	2	Interim	\$57,106.70	\$15,718.75	\$0.00	27.53%
Earthjustice	Telefund Inc	8	Closing	\$66,351.54	\$18,153.74	\$14,495.46	27.36%
Doris Day Animal League	Public Interest Communications Inc	8	Closing	\$51,744.00	\$14,141.19	\$10,301.00	27.33%
Nassau Police Conference Inc	Island Marketing Consultants Inc	2	Closing	\$331,222.00	\$90,000.00	\$0.00	27.17%
Fraternal Order of Police Empire State Lodge Inc	Corporations for Character LC	2	Interim	\$257,176.47	\$69,437.65	\$1,663,405.26	27.00%
American Lebanese Syrian Associated Charities Inc	MDS Communications Corporation	8	Interim	\$2,105,411.00	\$562,555.00	\$1,706,830.00	26.72%
Glens Falls Police Benevolent Association	Civic Partners Inc	4	Interim	\$24,375.00	\$6,500.00	\$0.00	26.67%
NYST Benefit Fund Inc	Trooper Publishing Inc	4	Interim	\$409,812.75	\$109,023.91	\$0.00	26.60%
Promenade Nationale Corporation	Heritage Company Inc (The)	8	Interim	\$118,402.00	\$30,958.81	\$47,939.00	26.15%
United States Police Canine Association/Region #7	Stage Door Music Productions Inc	2	Closing	\$23,896.75	\$6,202.01	\$0.00	25.95%
AFSCME-Albany County Sheriff's Union Local #775	Stage Door Music Productions Inc	4	Closing	\$21,760.00	\$5,580.00	\$0.00	25.64%
Cyprus Temple of the A A O N M S of Albany New York	Civic Partners Inc	4	Closing	\$14,150.00	\$3,538.00	\$0.00	25.00%
South Lockport Fire Company Inc	Spotlight Music Productions Inc	7	Closing	\$46,787.00	\$11,697.00	\$0.00	25.00%
Erie Mounted Division Inc	Campaign Headquarters Inc	7	Closing	\$83,441.00	\$20,860.25	\$0.00	25.00%
Nassau County Detectives Law Enforcement Night Committee	Island Marketing Consultants Inc	2	Closing	\$145,857.00	\$36,464.25	\$0.00	25.00%
New York State Deputies Association Inc	National Benefit Company	6	Closing	\$16,597.00	\$4,149.25	\$0.00	25.00%

TABLE 3: CHARITABLE ORGANIZATIONS - NET PERCENTAGE OF REVENUES RETAINED BY CHARITY

CHARITABLE ORGANIZATION	PROFESSIONAL FUND RAISER	GEO. AREA	RE- PORT TYPE	GROSS RECEIPTS	NET TO CHARITY	UNCOL- LECTED PLEDGES	% TO CHAR- ITY
Oriental Tample A. A. O. N. M. S.	Civic Partners Inc	4	Closing	\$120,000.00	\$30,000.00	\$0.00	25.00%
Oriental Temple A A O N M S Rockland County Society for the Prevention of Cruelty to	Civic Partners Inc	4	Closing	\$120,000.00	\$30,000.00	\$0.00	23.00%
Children	National Benefit Company	3	Closing	\$21,605.00	\$5,401.25	\$0.00	25.00%
Southwestern Association Volunteer Firemen of New York	Tunional Benefit Company		Crossing	Ψ21,000.00	φε, ιστι <b>2</b> ε	φ0.00	20.0070
Inc	Guaranteed Integrity Inc	7	Interim	\$61,036.00	\$15,259.00	\$0.00	25.00%
Suffolk County Police Athletic League Inc	Campaign Center Inc (The)	2	Interim	\$112,612.00	\$28,153.00	\$0.00	25.00%
Western NY Volunteer Firemens Association	Guaranteed Integrity Inc	7	Closing	\$74,414.00	\$18,603.50	\$0.00	25.00%
Schenectady Patrolmen's Benevolent Association	Stage Door Music Productions Inc	4	Interim	\$29,256.50	\$7,314.12	\$0.00	25.00%
Greece Police Gold Badge Club	Stage Door Music Productions Inc	6	Interim	\$26,371.50	\$6,592.87	\$0.00	25.00%
Deputy Sheriffs' Association of Niagara County Inc	Campaign Headquarters Inc	7	Closing	\$62,655.50	\$15,663.80	\$0.00	25.00%
March of Dimes Foundation	InfoCision Inc	3	Closing	\$1,682,035.49	\$420,369.39	\$0.00	24.99%
Trustees of the Corcoran Gallery of Art	ComNet Marketing Group Inc	8	Interim	\$9,222.27	\$2,304.01	\$0.00	24.98%
Veterans of Foreign Wars of the United States	MDS Communications Corporation	8	Closing	\$1,279,635.00	\$318,615.00	\$725,632.00	24.90%
Food for the Hungry Inc	Strategic Direct Marketing	8	Interim	\$215,538.68	\$53,527.48	\$173,087.30	24.83%
Defenders of Wildlife Inc	Telefund Inc	8	Closing	\$57,294.51	\$14,129.51	\$26,451.49	24.66%
Wilderness Society	Outreach Associates Inc	8	Closing	\$155,608.00	\$37,387.00	\$0.00	24.03%
Green America	Donor Services Group LLC	8	Closing	\$99,197.00	\$23,313.10	\$1,649.00	23.50%
Food and Water Watch	Hudson Bay Company of Illinois Inc	8	Interim	\$13,793.32	\$3,236.13	\$2,495.00	23.46%
University of Connecticut Foundation Inc	RuffaloCODY LLC	8	Interim	\$608,239.89	\$141,165.89	\$0.00	23.21%
Mothers Against Drunk Driving	DialAmerica Marketing Inc	8	Interim	\$640,954.96	\$148,251.44	\$414,286.04	23.13%

TABLE 3: CHARITABLE ORGANIZATIONS - NET PERCENTAGE OF REVENUES RETAINED BY CHARITY

CHARITABLE ORGANIZATION	PROFESSIONAL FUND RAISER	GEO. AREA	RE- PORT TYPE	GROSS RECEIPTS	NET TO CHARITY	UNCOL- LECTED PLEDGES	% TO CHAR- ITY
New York State Association of Chiefs of Police Inc	Campaign Center Inc (The)	4	Interim	\$69,608.00	\$16,009.84	\$0.00	23.00%
New York Veteran Police Association Inc	Division 1 Calling Center Inc	2	Closing	\$5,720.00	\$1,315.60	\$0.00	23.00%
United States Olympic Committee	Donor Services Group LLC	8	Interim	\$273,099.00	\$62,058.00	\$391,604.00	22.72%
NARAL Pro-Choice America	Harris Direct	8	Interim	\$237,193.00	\$52,111.10	\$95,337.00	21.97%
Planned Parenthood Federation of America Inc	Integral Resources Inc	1	Closing	\$1,404,308.68	\$305,373.39	\$786,410.04	21.75%
American Institute for Cancer Research Inc	InfoCision Inc	8	Closing	\$837,249.00	\$179,063.00	\$0.00	21.39%
Greenpeace Inc	Public Interest Communications Inc	8	Closing	\$153,426.29	\$31,069.00	\$194,938.93	20.25%
Long Island Responds	Mure Associates Inc	2	Interim	\$162,024.42	\$32,404.89	\$0.00	20.00%
Long Island State Park Police Benevolent Association Inc	Campaign Center Inc (The)	2	Interim	\$136,540.08	\$27,308.02	\$0.00	20.00%
American Foundation for Disabled Children Inc	Safety Publications Inc	1	Interim	\$100,878.39	\$20,175.68	\$25,500.00	20.00%
New York Vietnam Veterans Foundation Inc	Associated Community Services Inc	3	Interim	\$244,794.18	\$48,958.84	\$0.00	20.00%
Children's Cancer Fund of America	Associated Community Services Inc	8	Interim	\$4,728,963.54	\$945,792.72	\$0.00	20.00%
Cancer Fund of America Inc	Associated Community Services Inc	8	Interim	\$2,637,464.18	\$527,492.84	\$0.00	20.00%
American Foundation for Disabled Children Inc	Campaign Center Inc (The)	1	Closing	\$485.00	\$97.00	\$0.00	20.00%
Bi-County Helpline for Abuse Against Women and Children Inc	Mure Associates Inc	2	Interim	\$87,632.00	\$17,526.40	\$0.00	20.00%
Breast Cancer Funds for Research Inc	Mure Associates Inc	2	Interim	\$72,333.00	\$14,466.60	\$0.00	20.00%
Deputy Sheriffs' Association of Niagara County Inc	Campaign Headquarters Inc	7	Closing	\$78,390.50	\$15,678.10	\$0.00	20.00%
Huntington Long Island Detachment Marine Corps League	Campaign Center Inc (The)	2	Interim	\$18,532.00	\$3,706.40	\$0.00	20.00%

TABLE 3: CHARITABLE ORGANIZATIONS - NET PERCENTAGE OF REVENUES RETAINED BY CHARITY

CHARITABLE ORGANIZATION	PROFESSIONAL FUND RAISER	GEO. AREA		GROSS RECEIPTS	NET TO CHARITY	UNCOL- LECTED PLEDGES	% TO CHAR- ITY
Manor Park Seniors Ltd	Campaign Center Inc (The)	2	Interim	\$18,335.00	\$3,667.00	\$0.00	20.00%
Nassau County Council Veterans of Foreign Wars of the	Campaign Center Inc (The)		Interim	\$10,333.00	ψ3,007.00	ψ0.00	20.0070
United States Inc	Campaign Center Inc (The)	2	Interim	\$124,631.00	\$24,926.20	\$0.00	20.00%
Shiloh International Ministries	Gelmar Ltd	8	Closing	\$38,900.00	\$7,780.00	\$0.00	20.00%
Buffalo Police Benevolent Association Inc	Campaign Headquarters Inc	7	Closing	\$47,881.50	\$9,576.30	\$0.00	20.00%
Firefighters Charitable Foundation Inc	Menacola Marketing Inc	2	Interim	\$223,531.20	\$44,706.24	\$23,210.50	20.00%
National Vietnam Veterans Foundation Inc	Menacola Marketing Inc	8	Interim	\$58,122.00	\$11,624.40	\$20,123.00	20.00%
New York State Association of Chiefs of Police Inc	Xentel Inc	4	Closing	\$395,451.00	\$79,090.20	\$427,747.00	20.00%
Sheriff's Silver Star Association Inc	Stage Door Music Productions Inc with Sound Exchange (The) (Hurd, James H)	5	Closing	\$43,027.00	\$8,605.40	\$0.00	20.00%
Shiloh International Ministries	Gelmar Ltd	8	Closing	\$10,483.00	\$2,096.60	\$0.00	20.00%
National Caregiving Foundation	Heritage Company Inc (The)	8	Interim	\$534,776.37	\$106,955.27	\$368,019.96	20.00%
American's Helping Veterans Corporation	Guaranteed Integrity Inc	8	Closing	\$141,440.56	\$28,288.11	\$0.00	20.00%
Coalition Against Breast Cancer Inc	Crown Management Systems LLC	2	Closing	\$23,496.56	\$4,699.31	\$0.00	20.00%
People for the American Way	Harris Direct	8	Interim	\$99,053.76	\$19,782.76	\$36,258.74	19.97%
Children's Cancer Fund of America	Associated Community Services Inc	8	Closing	\$1,608,669.19	\$319,337.44	\$0.00	19.85%
Natural Resources Defense Council Inc	Donor Services Group LLC	1	Closing	\$350,047.20	\$68,989.42	\$167,233.00	19.71%
Vietnam Veterans of Central New York Foundation	Guaranteed Integrity Inc	5	Interim	\$121,848.35	\$23,777.25	\$0.00	19.51%
American Association for the Advancement of Science	ComNet Marketing Group Inc	8	Closing	\$26,722.00	\$5,204.36	\$0.00	19.48%
North Tonawanda Professional Firefighters Benevolent Association	Stage Door Music Productions Inc	7	Closing	\$21,584.00	\$4,146.06	\$0.00	19.21%

TABLE 3: CHARITABLE ORGANIZATIONS - NET PERCENTAGE OF REVENUES RETAINED BY CHARITY

CHARITABLE ORGANIZATION	PROFESSIONAL FUND RAISER	GEO. AREA		GROSS RECEIPTS	NET TO CHARITY	UNCOL- LECTED PLEDGES	% TO CHAR- ITY
Brady Campaign to Prevent Gun Violence	Public Interest Communications Inc	8	Closing	\$222,853.49	\$42,665.40	\$150,581.00	19.15%
Earthjustice	Donor Services Group LLC	8	Closing	\$85,311.00	\$16,330.52	\$40,485.00	19.14%
Roger Wyburn-Mason & Jack M Blount Foundation for Eradication of Rheumatoid Disease Inc	Bee LC	8	Closing	\$49,997.00	\$9,545.00	\$41,420.00	19.09%
Cooperative for Assistance and Relief Everywhere Inc	Donor Services Group LLC	8	Closing	\$383,468.00	\$72,368.86	\$173,548.00	18.87%
Project Hope-The People-to-People Health Foundation Inc	Donor Services Group LLC	8	Closing	\$61,526.00	\$11,439.86	\$71,366.00	18.59%
Center for Victims of Torture	PDR II Inc	8	Closing	\$16,645.00	\$3,077.00	\$0.00	18.49%
Woman to Woman Breast Cancer Foundation Inc	Safety Publications Inc	8	Closing	\$109,690.61	\$19,744.31	\$25,313.00	18.00%
Erie Mounted Division Inc	Campaign Headquarters Inc	7	Closing	\$19,364.00	\$3,485.52	\$0.00	18.00%
Firefighters Charitable Foundation Inc	Community Strategies Inc	2	Closing	\$675.00	\$121.50	\$0.00	18.00%
Ohel Childrens Home and Family Services Inc	Siegel Marketing Group Inc	1	Closing	\$7,203.00	\$1,293.57	\$5,299.00	17.96%
National Association for the Advancement of Colored People	Telefund Inc	8	Closing	\$262,072.00	\$46,372.85	\$207,462.00	17.69%
Children's Charity Fund Inc	Safety Publications Inc	8	Closing	\$235,274.04	\$41,172.96	\$108,588.02	17.50%
Children's Cancer Recovery Foundation	Contract Communications Inc	8	Interim	\$867,623.00	\$151,834.00	\$64,400.00	17.50%
Children with Hair Loss Inc	Associated Community Services Inc	8	Interim	\$1,363,889.61	\$238,676.49	\$0.00	17.50%
Cancer Fund of America Inc	Corporations for Character LC	8	Interim	\$542,225.49	\$92,336.02	\$0.00	17.03%
Police Conference of New York Inc	Crown Management Systems LLC	4	Closing	\$14,330.00	\$2,364.45	\$0.00	16.50%
Planned Parenthood Federation of America Inc	Gordon and Schwenkmeyer Inc	1	Closing	\$495,700.00	\$81,682.54	\$227,426.00	16.48%
Humane Society of the United States Inc	Donor Services Group LLC	8	Closing	\$1,084,515.00	\$175,765.45	\$2,037,137.00	16.21%

TABLE 3: CHARITABLE ORGANIZATIONS - NET PERCENTAGE OF REVENUES RETAINED BY CHARITY

CHARITABLE ORGANIZATION	PROFESSIONAL FUND RAISER	GEO. AREA	RE- PORT TYPE	GROSS RECEIPTS	NET TO CHARITY	UNCOL- LECTED PLEDGES	% TO CHAR- ITY
VietNow National Headquarters Inc	Menacola Marketing Inc	8	Interim	\$153,011.35	\$24,481.82	\$31,272.70	16.00%
American Children's Society Inc	Crown Management Systems LLC	8	Interim	\$42,934.00	\$6,869.44	\$0.00	16.00%
Caring For Our Children Foundation	Crown Management Systems LLC	8	Interim	\$23,576.50	\$3,772.24	\$0.00	16.00%
Operation Lookout National Center for Missing Youth	Crown Management Systems LLC	8	Interim	\$32,230.00	\$5,156.80	\$0.00	16.00%
National Breast Cancer Coalition	Telefund Inc	8	Closing	\$25,037.00	\$3,975.04	\$9,355.04	15.88%
Citizens United	InfoCision Inc	8	Closing	\$3,588,824.16	\$557,304.00	\$0.00	15.53%
International Fellowship of Christians and Jews Inc	InfoCision Inc	8	Closing	\$1,151,792.46	\$178,615.07	\$0.00	15.51%
Suffolk County Detachment Marine Corps League	Campaign Center Inc (The)	2	Interim	\$107,796.56	\$16,639.60	\$0.00	15.44%
American Foundation for Disabled Children Inc	Campaign Center Inc (The)	1	Interim	\$29,563.00	\$4,459.95	\$0.00	15.09%
Operation Lookout National Center for Missing Youth	Contract Communications Inc	8	Closing	\$60,490.00	\$9,074.00	\$6,500.00	15.00%
National Narcotic Officers' Associations Coalition	Midwest Publishing-DN Inc	8	Closing	\$260,899.00	\$39,135.00	\$0.00	15.00%
American Veterans Foundation	Menacola Marketing Inc	8	Closing	\$26,880.70	\$4,032.11	\$0.00	15.00%
Firefighters Burn Fund Inc	Safety Publications Inc	8	Closing	\$34,719.50	\$5,207.93	\$13,353.65	15.00%
Disabled Police and Sheriffs Foundation Inc	Menacola Marketing Inc	8	Interim	\$31,848.51	\$4,777.28	\$6,036.50	15.00%
American Veterans Foundation	Menacola Marketing Inc	8	Interim	\$82,127.50	\$12,319.13	\$4,086.50	15.00%
Operation Lookout National Center for Missing Youth	Corporations for Character LC	8	Interim	\$65,829.04	\$9,874.36	\$22,958.00	15.00%
Firefighters Burn Fund Inc	Menacola Marketing Inc	8	Interim	\$83,412.50	\$12,511.88	\$10,199.50	15.00%
New York State Union of Police Associations Inc	Xentel Inc	3	Interim	\$56,031.18	\$8,404.68	\$25,857.00	15.00%

TABLE 3: CHARITABLE ORGANIZATIONS - NET PERCENTAGE OF REVENUES RETAINED BY CHARITY

CHARITABLE ORGANIZATION	PROFESSIONAL FUND RAISER	GEO.		GROSS RECEIPTS	NET TO CHARITY	UNCOL- LECTED PLEDGES	% TO CHAR- ITY
VietNow National Headquarters Inc	Crown Management Systems LLC	8	Interim	\$85,836.18	\$12,875.43	\$0.00	15.00%
Association for Police Officers Inc	Menacola Marketing Inc	3	Interim	\$107,200.05	\$16,080.01	\$17,667.20	15.00%
Firefighters Burn Fund Inc	Safety Publications Inc	8	Interim	\$305,714.78	\$45,857.22	\$117,582.61	15.00%
National Children Leukemia Foundation Inc	Insight Teleservices Inc	1	Interim	\$1,583,223.79	\$237,483.57	\$326,842.92	15.00%
Department of New York Veterans of Foreign Wars of the United States Inc	Xentel Inc	4	Closing	\$398,149.60	\$59,722.44	\$74,682.00	15.00%
Police Officer Defense Fund of New York State Inc	Xentel Inc	3	Interim	\$10,836.00	\$1,625.40	\$4,490.00	15.00%
American Foundation for Disabled Children Inc	Menacola Marketing Inc	1	Interim	\$27,080.00	\$4,062.00	\$3,381.00	15.00%
Defeat Diabetes Foundation Inc	Campaign Center Inc (The)	8	Interim	\$114,633.00	\$17,194.95	\$0.00	15.00%
East End Detachment Marine Corps League Inc	Campaign Center Inc (The)	2	Interim	\$12,785.00	\$1,917.75	\$0.00	15.00%
Firefighters Support Foundation Inc	Menacola Marketing Inc	8	Interim	\$131,666.60	\$19,749.99	\$23,639.41	15.00%
National Police Defense Foundation Inc	Menacola Marketing Inc	8	Closing	\$398,844.00	\$59,826.60	\$0.00	15.00%
Reserve Police Officers Association	Residential Programs Inc	3	Interim	\$821.00	\$123.15	\$18,979.00	15.00%
Police Conference of New York Inc	Xentel Inc	4	Interim	\$333,024.94	\$49,953.74	\$195,770.74	15.00%
Suffolk County Council Veterans of Foreign Wars of the United States Inc	Campaign Center Inc (The)	2	Interim	\$153,103.72	\$22,965.55	\$0.00	15.00%
NYS Park Police PBA Inc	Midwest Publishing-DN Inc	2	Interim	\$322,355.00	\$48,353.00	\$0.00	15.00%
New York State Association of PBA's Inc	Midwest Publishing-DN Inc	2	Interim	\$276,936.00	\$41,540.00	\$0.00	15.00%
Operation Lookout National Center for Missing Youth	Midwest Publishing-DN Inc	8	Closing	\$281,324.00	\$42,198.00	\$0.00	15.00%
Environmental Defense Fund Inc	Integral Resources Inc	1	Interim	\$514,597.90	\$76,044.40	\$393,641.50	14.78%

TABLE 3: CHARITABLE ORGANIZATIONS - NET PERCENTAGE OF REVENUES RETAINED BY CHARITY

CHARITABLE ORGANIZATION	PROFESSIONAL FUND RAISER	GEO.		GROSS RECEIPTS	NET TO CHARITY	UNCOL- LECTED PLEDGES	% TO CHAR- ITY
Farm Sanctuary Inc	Public Interest Communications Inc	6	Closing	\$57,494.83	\$8,055.91	\$21,781.67	14.01%
Cancer Fund of America Inc	Insight Teleservices Inc	8	Closing	\$803,300.95	\$112,462.13	\$1,569,964.00	14.00%
People for the Ethical Treatment of Animals Inc	Donor Services Group LLC	8	Closing	\$628,269.00	\$87,463.68	\$622,658.00	13.92%
Coalition Against Breast Cancer Inc	Campaign Center Inc (The)	2	Closing	\$96,209.00	\$13,324.00	\$0.00	13.85%
Easter Seals Inc	InfoCision Inc	8	Closing	\$1,900,573.39	\$262,203.77	\$0.00	13.80%
Students for Life of America Inc	MDS Communications Corporation	8	Interim	\$165,912.00	\$22,737.00	\$22,737.00	13.70%
Committee for Missing Children Inc	Midwest Publishing-DN Inc	8	Interim	\$453,520.00	\$61,225.00	\$0.00	13.50%
Wishing Well Foundation USA Inc	Contract Communications Inc	8	Interim	\$395,283.00	\$51,387.00	\$22,510.00	13.00%
Woman to Woman Breast Cancer Foundation Inc	Menacola Marketing Inc	8	Interim	\$180,697.44	\$23,490.67	\$23,292.56	13.00%
Firefighters Charitable Foundation Inc	Midwest Publishing-DN Inc	2	Interim	\$812,349.00	\$105,605.00	\$0.00	13.00%
Foundation for National Progress	Telefund Inc	8	Closing	\$100,700.00	\$12,962.00	\$65,981.00	12.87%
Heart Support of America Inc	Bee LC	8	Interim	\$234,214.00	\$29,593.00	\$110,417.00	12.64%
Little Shelter Animal Adoption Center Inc	Public Interest Communications Inc	2	Closing	\$12,830.00	\$1,614.25	\$0.00	12.58%
Environment America Inc	Gordon and Schwenkmeyer Inc	8	Closing	\$5,780.00	\$725.73	\$4,770.00	12.56%
American Indian College Fund	Donor Care Center Inc	8	Closing	\$62,597.40	\$7,841.10	\$41,374.57	12.53%
Access College Foundation	Menacola Marketing Inc	8	Interim	\$21,750.00	\$2,718.75	\$2,402.00	12.50%
New York State Association of PBA's Inc	Residential Programs Inc	2	Interim	\$40,268.50	\$5,033.56	\$86,177.50	12.50%
Citizens United	InfoCision Inc	8	Closing	\$6,154,784.92	\$758,529.52	\$0.00	12.32%

TABLE 3: CHARITABLE ORGANIZATIONS - NET PERCENTAGE OF REVENUES RETAINED BY CHARITY

CHARITABLE ORGANIZATION	PROFESSIONAL FUND RAISER	GEO. AREA		GROSS RECEIPTS	NET TO CHARITY	UNCOL- LECTED PLEDGES	% TO CHAR- ITY
Concerned Women for America	Donor Care Center Inc	8	Closing	\$101,537.67	\$12,257.70	\$67,634.00	12.07%
NARAL Pro-Choice America	Gordon and Schwenkmeyer Inc	8	Closing	\$191,578.00	\$22,855.78	\$86,077.00	11.93%
Kids Wish Network Inc	JAK Productions Inc	8	Interim	\$1,894,144.08	\$223,301.32	\$0.00	11.79%
Concerned Women for America	MDS Communications Corporation	8	Interim	\$132,765.00	\$15,156.00	\$83,600.00	11.42%
National Vietnam Veterans Foundation Inc	Midwest Publishing-DN Inc	8	Interim	\$910,831.00	\$100,191.00	\$0.00	11.00%
League of Conservation Voters Inc	Gordon and Schwenkmeyer Inc	8	Interim	\$88,796.00	\$9,462.41	\$37,379.50	10.66%
National Veterans Services Fund Inc	Bee LC	8	Interim	\$330,527.00	\$35,132.00	\$62,176.00	10.63%
American Association of University Women Inc	Gordon and Schwenkmeyer Inc	8	Interim	\$78,060.00	\$7,887.95	\$51,578.00	10.10%
Cancer Survivors' Fund	Midwest Publishing-DN Inc	8	Interim	\$1,093,608.00	\$109,361.00	\$0.00	10.00%
Center For Cancer Research Funding Inc	Menacola Marketing Inc	8	Interim	\$30,638.65	\$3,063.87	\$4,594.35	10.00%
Cancer Fund of America Inc	Menacola Marketing Inc	8	Interim	\$46,952.48	\$4,695.25	\$4,780.52	10.00%
Operation Lookout National Center for Missing Youth	Insight Teleservices Inc	8	Interim	\$398,756.07	\$39,875.61	\$430,214.00	10.00%
Association for Firefighters and Paramedics Inc	Menacola Marketing Inc	8	Interim	\$196,613.80	\$19,661.38	\$28,235.40	10.00%
Breast Cancer Survivors Foundation Inc	Campaign Center Inc (The)	8	Interim	\$34,959.00	\$3,495.90	\$0.00	10.00%
New York AMVETS Inc	Xentel Inc	2	Interim	\$777,162.11	\$77,716.21	\$0.00	10.00%
Association for Firefighters and Paramedics Inc	Safety Publications Inc	8	Closing	\$190,200.12	\$19,020.01	\$0.00	10.00%
Breast Cancer Survivors Foundation Inc	Menacola Marketing Inc	8	Interim	\$86,326.23	\$8,632.62	\$14,067.77	10.00%
Woman to Woman Breast Cancer Foundation Inc	Midwest Publishing-DN Inc	8	Interim	\$1,543,602.00	\$154,360.00	\$0.00	10.00%

TABLE 3: CHARITABLE ORGANIZATIONS - NET PERCENTAGE OF REVENUES RETAINED BY CHARITY

CHADITADI E ODCANIZATION	PROFESSIONAL FUND RAISER	GEO.		GROSS RECEIPTS	NET TO CHARITY	UNCOL- LECTED PLEDGES	% TO CHAR- ITY
CHARITABLE ORGANIZATION	PROFESSIONAL FUND RAISER	AKEA	IIIE	GROSS RECEIPTS	CHARITI	PLEDGES	111
American Federation of Police and Concerned Citizens Inc	Midwest Publishing-DN Inc	8	Interim	\$1,459,143.00	\$145,914.00	\$0.00	10.00%
Caring For Our Children Foundation	Midwest Publishing-DN Inc	8	Closing	\$436,004.00	\$43,600.00	\$0.00	10.00%
Planetary Society	Harris Direct	8	Closing	\$36,501.00	\$3,597.60	\$38,215.00	9.86%
Jane Goodall Institute for Wildlife Research, Education and Conservation	Gordon and Schwenkmeyer Inc	8	Closing	\$24,065.00	\$2,361.06	\$30,890.00	9.81%
Media Shrine Temple	George Carden Circus International Inc	5	Closing	\$70,097.30	\$6,500.00	\$2,640.00	9.27%
Project Cure Inc	Bee LC	8	Interim	\$1,242,563.00	\$110,385.00	\$193,943.00	8.88%
League of Conservation Voters Inc	Public Interest Communications Inc	8	Closing	\$52,244.11	\$4,476.21	\$0.00	8.57%
Foundation Fighting Blindness Inc	Directline Technologies Inc	8	Closing	\$40,848.00	\$3,498.00	\$15,205.00	8.56%
National World War II Museum Inc	ComNet Marketing Group Inc	8	Closing	\$5,403.00	\$441.56	\$0.00	8.17%
Physicians for Social Responsibility Inc	Public Interest Communications Inc	8	Closing	\$14,569.00	\$1,125.20	\$0.00	7.72%
League of Women Voters of the United States	Public Interest Communications Inc	8	Closing	\$60,636.00	\$4,369.63	\$0.00	7.21%
World Society for the Protection of Animals	Donor Care Center Inc	8	Closing	\$15,102.00	\$1,007.00	\$7,608.00	6.67%
Nature Conservancy Inc	Donor Services Group LLC	8	Interim	\$1,497,253.14	\$91,833.60	\$761,358.86	6.13%
American Association of University Women Inc	Telefund Inc	8	Closing	\$67,412.00	\$3,895.29	\$32,755.00	5.78%
University of Texas M.D. Anderson Cancer Center	Harris Connect LLC	8	Closing	\$151,591.00	\$8,348.89	\$548,045.00	5.51%
Physicians Committee for Responsible Medicine Inc	Donor Services Group LLC	8	Closing	\$98,383.00	\$5,104.92	\$72,931.00	5.19%
New York City Opera Inc	Artsmarketing Services Inc	1	Closing	\$40,405.00	\$1,980.00	\$0.00	4.90%
Population Connection	PDR II Inc	8	Closing	\$13,960.00	\$642.00	\$0.00	4.60%

TABLE 3: CHARITABLE ORGANIZATIONS - NET PERCENTAGE OF REVENUES RETAINED BY CHARITY

CHARITABLE ORGANIZATION	PROFESSIONAL FUND RAISER	GEO. AREA		GROSS RECEIPTS	NET TO CHARITY	UNCOL- LECTED PLEDGES	% TO CHAR- ITY
Tea Party Patriots Inc	MDS Communications Corporation	8	Interim	\$1,197,675.00	\$53,795.00	\$849,934.00	4.49%
Planned Parenthood Action Fund Inc	Integral Resources Inc	1	Closing	\$92,496.97	\$3,538.81	\$85,485.25	3.83%
Faith and Freedom Coalition Inc	InfoCision Inc	8	Closing	\$1,479,896.08	\$51,349.46	\$0.00	3.47%
Family Research Council Inc	MDS Communications Corporation	8	Interim	\$423,250.00	\$14,299.00	\$284,246.00	3.38%
African Wildlife Foundation	Public Interest Communications Inc	8	Closing	\$21,877.00	\$737.90	\$20,419.00	3.37%
Christian Advocates Serving Evangelism Inc	MDS Communications Corporation	8	Closing	\$863,522.00	\$25,522.00	\$876,100.00	2.96%
Civil War Preservation Trust	Public Interest Communications Inc	8	Closing	\$35,897.74	\$1,053.09	\$23,131.41	2.93%
Ocean Conservancy Inc	Donor Services Group LLC	8	Closing	\$134,097.00	\$3,516.31	\$82,387.00	2.62%
National Audubon Society Inc	Donor Services Group LLC	1	Closing	\$165,402.00	\$4,191.46	\$65,626.00	2.53%
Breast Cancer Relief Foundation	Bee LC	8	Closing	\$45,649.00	\$700.00	\$0.00	1.53%
Judicial Watch Inc	MDS Communications Corporation	8	Interim	\$280,116.00	\$125.00	\$206,748.00	0.04%
American Lung Association Inc	Strategic Direct Marketing	8	Interim	\$48,984.00	\$0.00	\$136,824.00	0.00%
AUL Action NFP	MDS Communications Corporation	8	Closing	\$53,507.00	\$0.00	\$36,963.00	0.00%
Concerned Women for America Legislative Action Committee	InfoCision Inc	8	Closing	\$125,909.76	\$0.00	\$0.00	0.00%
Family Research Council Action	InfoCision Inc	8	Closing	\$136,228.97	\$0.00	\$0.00	0.00%
Family Research Council Action	MDS Communications Corporation	8	Interim	\$76,893.00	\$0.00	\$33,731.00	0.00%
Family Research Council Action	MDS Communications Corporation	8	Closing	\$19,795.00	\$0.00	\$5,700.00	0.00%
Food for the Poor Inc	Strategic Direct Marketing	8	Interim	\$58,924.00	\$0.00	\$67,539.00	0.00%

TABLE 3: CHARITABLE ORGANIZATIONS - NET PERCENTAGE OF REVENUES RETAINED BY CHARITY

CHARITABLE ORGANIZATION	PROFESSIONAL FUND RAISER	GEO. AREA		GROSS RECEIPTS	NET TO CHARITY	UNCOL- LECTED PLEDGES	% TO CHAR- ITY
League of Conservation Voters Inc	Integral Resources Inc	8	Interim	\$586,707.79	\$0.00	\$465,353.17	0.00%
Nora Lam Chinese Ministries International	InfoCision Inc	8	Closing	\$226,544.93	\$0.00	\$0.00	0.00%
Optimal Medical Foundation Inc	Bee LC	8	Closing	\$1,254.00	\$0.00	\$0.00	0.00%
U S Citizens Association	InfoCision Inc	8	Closing	\$5,509.00	\$0.00	\$0.00	0.00%
NARAL Pro-Choice America	SD&A Teleservices Inc	8	Closing	\$32,112.00	-\$517.65	\$0.00	-1.61%
Epilepsy Foundation of America	Donor Care Center Inc	8	Closing	\$39,962.00	-\$1,025.00	\$25,552.00	-2.56%
Brooklyn College Foundation Inc	RuffaloCODY LLC	1	Closing	\$131,871.61	-\$5,717.39	\$0.00	-4.34%
Cross International Inc	Donor Care Center Inc	8	Closing	\$91,786.65	-\$4,292.81	\$55,283.50	-4.68%
Planned Parenthood Federation of America Inc	Harris Direct	1	Interim	\$79,590.00	-\$4,897.35	\$26,671.00	-6.15%
Foundation Fighting Blindness Inc	Donor Services Group LLC	8	Closing	\$29,952.00	-\$2,010.92	\$21,153.00	-6.71%
Planned Parenthood Federation of America Inc	Integral Resources Inc	1	Interim	\$396,102.53	-\$28,405.67	\$431,525.00	-7.17%
International Rescue Committee Inc	Donor Services Group LLC	1	Closing	\$115,115.00	-\$9,594.38	\$86,518.00	-8.33%
International Rescue Committee Inc	Telefund Inc	1	Closing	\$112,003.90	-\$9,365.58	\$78,974.10	-8.36%
SUNY New Paltz Foundation Inc	Lester Inc	3	Closing	\$85,422.78	-\$7,292.22	\$0.00	-8.54%
Brooklyn Botanic Garden Corporation	SD&A Teleservices Inc	1	Closing	\$28,850.00	-\$2,745.00	\$19,105.00	-9.51%
Common Cause	Public Interest Communications Inc	8	Closing	\$108,474.00	-\$12,034.00	\$171,078.16	-11.09%
League of Conservation Voters Inc	Telefund Inc	8	Closing	\$77,585.25	-\$8,785.53	\$0.00	-11.32%
Wilderness Society	Gordon and Schwenkmeyer Inc	8	Closing	\$45,033.00	-\$5,379.00	\$27,438.00	-11.94%

TABLE 3: CHARITABLE ORGANIZATIONS - NET PERCENTAGE OF REVENUES RETAINED BY CHARITY

CHARITABLE ORGANIZATION	PROFESSIONAL FUND RAISER	GEO. AREA	RE- PORT TYPE	GROSS RECEIPTS	NET TO CHARITY	UNCOL- LECTED PLEDGES	% TO CHAR- ITY
Bread for the World Inc	PDR II Inc	8	Closing	\$150,487.00	-\$18,379.00	\$0.00	-12.21%
American Civil Liberties Union Inc	Public Interest Communications Inc	1	Closing	\$105,430.00	-\$12,915.18	\$60,339.00	-12.25%
People for the American Way	Telefund Inc	8	Closing	\$37,121.00	-\$4,594.22	\$11,612.00	-12.38%
American Civil Rights Union	Strategic Direct Marketing	8	Interim	\$66,928.00	-\$9,460.00	\$40,447.00	-14.13%
U S Citizens Association	Donor Care Center Inc	8	Closing	\$5,867.50	-\$900.62	\$12,350.00	-15.35%
National Parks Conservation Association	Donor Services Group LLC	8	Closing	\$415,990.00	-\$69,579.26	\$300,181.00	-16.73%
Planned Parenthood Federation of America Inc	Aria Communications Corporation	1	Interim	\$29,444.90	-\$5,121.90	\$15,318.50	-17.39%
World Wildlife Fund Inc	Public Interest Communications Inc	8	Closing	\$135,396.00	-\$24,775.06	\$92,264.00	-18.30%
Food Bank for New York City	Harris Direct	1	Interim	\$12,944.00	-\$2,375.28	\$12,838.00	-18.35%
Media Research Center Inc	GiveRight Inc	8	Closing	\$9,214.00	-\$1,757.33	\$13,737.00	-19.07%
Save the Children Federation Inc	Donor Care Center Inc	8	Closing	\$190,918.50	-\$42,731.21	\$76,209.00	-22.38%
Natural Resources Defense Council Inc	Telefund Inc	1	Closing	\$667,035.00	-\$149,791.32	\$465,023.00	-22.46%
United States Equestrian Team Foundation Inc	Harris Connect LLC	8	Closing	\$80,719.12	-\$21,762.10	\$42,115.88	-26.96%
Human Rights Campaign Inc	Telefund Inc	8	Closing	\$518,193.13	-\$141,097.38	\$508,547.87	-27.23%
USA Shooting Inc	Donor Care Center Inc	8	Closing	\$9,625.00	-\$2,653.35	\$6,208.50	-27.57%
Wilderness Society	Telefund Inc	8	Closing	\$39,595.00	-\$11,942.59	\$33,284.00	-30.16%
Navy League of the United States	Harris Connect LLC	8	Closing	\$26,062.97	-\$7,912.89	\$85,133.97	-30.36%
Foundation for a Christian Civilization Inc	Donor Care Center Inc	8	Closing	\$138,153.02	-\$45,312.31	\$86,710.00	-32.80%

TABLE 3: CHARITABLE ORGANIZATIONS - NET PERCENTAGE OF REVENUES RETAINED BY CHARITY

CHARITABLE ORGANIZATION	PROFESSIONAL FUND RAISER	GEO.		GROSS RECEIPTS	NET TO CHARITY	UNCOL- LECTED PLEDGES	% TO CHAR- ITY
Amnesty International of the USA Inc	Telefund Inc	1	Closing	\$223,183.37	-\$74,030.66	\$515,749.63	-33.17%
Historic Hudson Valley	ComNet Marketing Group Inc	3	Interim	\$5,800.00	-\$1,951.05	\$3,322.50	-33.64%
Humane Society of the United States Inc	Public Interest Communications Inc	8	Closing	\$40,025.00	-\$13,716.00	\$0.00	-34.27%
Foundation for AIDS Research	Public Interest Communications Inc	1	Closing	\$39,499.00	-\$14,162.11	\$24,453.00	-35.85%
People for the American Way	Gordon and Schwenkmeyer Inc	8	Interim	\$25,367.11	-\$9,420.83	\$12,892.89	-37.14%
Amnesty International of the USA Inc	Gordon and Schwenkmeyer Inc	1	Closing	\$102,795.00	-\$41,425.40	\$62,022.00	-40.30%
Project Hope-The People-to-People Health Foundation Inc	Donor Care Center Inc	8	Closing	\$41,378.85	-\$16,879.09	\$4,429.00	-40.79%
Ronald Reagan Presidential Foundation	Strategic Direct Marketing	8	Interim	\$144,945.00	-\$61,535.00	\$134,194.00	-42.45%
Western Pennsylvania Conservancy	Donor Services Group LLC	8	Closing	\$34,538.00	-\$15,290.67	\$20,133.00	-44.27%
American College	Harris Connect LLC	8	Interim	\$86,776.50	-\$48,437.25	\$137,468.50	-55.82%
Project Hope-The People-to-People Health Foundation Inc	ComNet Marketing Group Inc	8	Closing	\$2,590.00	-\$1,590.00	\$0.00	-61.39%
Children's Cancer Research Fund	Strategic Direct Marketing	8	Interim	\$31,078.00	-\$19,855.00	\$33,952.00	-63.89%
FINCA International Inc	Public Interest Communications Inc	8	Closing	\$17,515.92	-\$12,315.80	\$0.00	-70.31%
Feed the Children Inc	2Listen LLC	8	Interim	\$338,415.21	-\$266,595.44	\$775,372.09	-78.78%
People for the American Way	Harris Direct	8	Closing	\$4,347.00	-\$3,511.25	\$3,565.00	-80.77%
World Learning Inc	RuffaloCODY LLC	8	Closing	\$45,062.00	-\$37,634.41	\$0.00	-83.52%
Arthritis Foundation Inc	Strategic Direct Marketing	8	Interim	\$105,911.00	-\$88,605.00	\$156,262.00	-83.66%
People for the American Way	Gordon and Schwenkmeyer Inc	8	Closing	\$2,604.00	-\$2,387.84	\$12,892.89	-91.70%

TABLE 3: CHARITABLE ORGANIZATIONS - NET PERCENTAGE OF REVENUES RETAINED BY CHARITY

CHARITABLE ORGANIZATION	PROFESSIONAL FUND RAISER	GEO. P	RE- PORT FYPE	GROSS RECEIPTS	NET TO CHARITY	UNCOL- LECTED PLEDGES	% TO CHAR- ITY
Appalachia Service Project Inc	Donor Care Center Inc	8 Cl	losing	\$4,755.00	-\$4,564.94	\$5,605.00	-96.00%
Equal Justice USA Inc	Hudson Bay Company of Illinois Inc	1 In	nterim	\$3,955.00	-\$3,885.00	\$0.00	-98.23%
Brooklyn Institute of Arts and Sciences	DCM Inc	1 Cl	losing	\$10,750.00	-\$10,941.52	\$0.00	-101.78%
Christian Relief Services Inc	Strategic Direct Marketing	8 In	nterim	\$15,843.00	-\$16,340.00	\$11,009.00	-103.14%
American Diabetes Association Inc	Donor Services Group LLC	8 CI	losing	\$29,343.00	-\$30,265.87	\$35,821.00	-103.15%
Ducks Unlimited Inc	Donor Care Center Inc	8 Cl	losing	\$25,009.49	-\$25,932.02	\$76,675.47	-103.69%
Concerned Women for America Legislative Action Committee	Donor Care Center Inc	8 Cl	losing	\$152,018.80	-\$173,260.62	\$254,645.00	-113.97%
Public Citizen Foundation Inc	Public Interest Communications Inc	8 Cl	losing	\$29,636.00	-\$35,770.00	\$0.00	-120.70%
Beth Israel Deaconess Medical Center Inc	Harris Connect LLC	8 Cl	losing	\$42,882.00	-\$55,652.05	\$0.00	-129.78%
Center for Reproductive Rights Inc	Public Interest Communications Inc	1 Cl	losing	\$18,472.50	-\$24,573.50	\$11,594.50	-133.03%
Waterkeeper Alliance Inc	Public Interest Communications Inc	1 Cl	losing	\$4,862.00	-\$7,223.34	\$0.00	-148.57%
International Rescue Committee Inc	Public Interest Communications Inc	1 Cl	losing	\$6,588.00	-\$10,246.61	\$0.00	-155.53%
National Wildlife Federation	Donor Services Group LLC	8 Cl	losing	\$185,356.09	-\$329,746.69	\$478,874.91	-177.90%
Fund for the Aged Inc	Siegel Marketing Group Inc	1 Cl	losing	\$938.00	-\$1,686.95	\$605.00	-179.85%
SOS Childrens Villages USA Inc	Donor Care Center Inc	8 CI	losing	\$4,782.00	-\$9,395.90	\$4,860.15	-196.48%
ActionAid U S A	Aria Communications Corporation	8 CI	losing	\$3,636.00	-\$7,354.70	\$285.00	-202.27%
Make It Right Foundation	Harris Connect LLC	8 Cl	losing	\$55,373.50	-\$140,562.98	\$0.00	-253.85%
National Parks Conservation Association	Public Interest Communications Inc	8 C1	losing	\$1,925.00	-\$5,410.71	\$0.00	-281.08%

TABLE 3: CHARITABLE ORGANIZATIONS - NET PERCENTAGE OF REVENUES RETAINED BY CHARITY

CHARITABLE ORGANIZATION	PROFESSIONAL FUND RAISER	GEO. AREA	RE- PORT TYPE	GROSS RECEIPTS	NET TO CHARITY	UNCOL- LECTED PLEDGES	% TO CHAR- ITY
American Medical Association Foundation	Harris Connect LLC	8	Closing	\$2,860.00	-\$8,690.00	\$5,937.00	-303.85%
National Arbor Day Foundation	Hudson Bay Company of Illinois Inc	8	Closing	\$205.00	-\$645.24	\$0.00	-314.75%
Overlake School	Harris Connect LLC	8	Closing	\$12,093.65	-\$41,764.89	\$29,801.35	-345.35%
Beth Israel Deaconess Medical Center Inc	Harris Connect LLC	8	Interim	\$10,960.00	-\$46,318.40	\$29,125.00	-422.61%
Sea Research Foundation Inc	Harris Connect LLC	8	Closing	\$32,714.50	-\$274,487.60	\$51,285.50	-839.04%
Christopher Reeve Foundation, a New Jersey Nonprofit Corporation	Public Interest Communications Inc	8	Closing	\$300.00	-\$3,655.64	\$10.00	-1218.55%
Principia Corporation	Harris Connect LLC	8	Interim	\$6,182.50	-\$102,673.46	\$44,195.28	-1660.71%
American Breast Cancer Foundation Inc	Donor Care Center Inc	8	Closing	\$65.00	-\$1,912.50	\$80.00	-2942.31%
_	TOTALS			\$240,555,857.47	\$92,681,171.31	\$46,973,650.14	38.53%

## TABLE 4 Charitable OrganizationsAlphabetical Order Within Geographic Locations 2011 Telemarketing Campaigns

TABLE 4: CHARITABLE ORGANIZATIONS - ALPHABETICAL ORDER WITHIN GEOGRAPHIC LOCATIONS

CHARITABLE ORGANIZATION	PROFESSIONAL FUND RAISER	GEO. AREA	RE- PORT TYPE	GROSS RECEIPTS	NET TO CHARITY	UNCOL- LECTED PLEDGES	% TO CHAR- ITY
American Civil Liberties Union Foundation Inc	Donor Services Group LLC	1	Closing	\$275,575.05	\$238,209.84	\$89,044.95	86.44%
American Civil Liberties Union Foundation Inc	Telefund Inc	1	Closing	\$84,692.00	\$68,934.30	\$9,359.00	81.39%
American Civil Liberties Union Inc	Public Interest Communications Inc	1	Closing	\$105,430.00	-\$12,915.18	\$60,339.00	-12.25%
American Civil Liberties Union Inc	Telefund Inc	1	Closing	\$2,101,020.58	\$1,072,398.55	\$636,224.55	51.04%
American Foundation for Disabled Children Inc	Campaign Center Inc (The)	1	Interim	\$29,563.00	\$4,459.95	\$0.00	15.09%
American Foundation for Disabled Children Inc	Campaign Center Inc (The)	1	Closing	\$485.00	\$97.00	\$0.00	20.00%
American Foundation for Disabled Children Inc	Menacola Marketing Inc	1	Interim	\$27,080.00	\$4,062.00	\$3,381.00	15.00%
American Foundation for Disabled Children Inc	Safety Publications Inc	1	Interim	\$100,878.39	\$20,175.68	\$25,500.00	20.00%
American Society for the Prevention of Cruelty to Animals	Donor Services Group LLC	1	Closing	\$2,322,588.35	\$1,262,633.11	\$2,231,159.00	54.36%
American Society for the Prevention of Cruelty to Animals	InfoCision Inc	1	Closing	\$60,676.40	\$30,780.52	\$0.00	50.73%
American Society for the Prevention of Cruelty to Animals	Telefund Inc	1	Closing	\$2,067,680.00	\$1,592,410.95	\$168,876.00	77.01%
Amnesty International of the USA Inc	DCM Inc	1	Closing	\$168,720.00	\$135,026.25	\$0.00	80.03%
Amnesty International of the USA Inc	Donor Services Group LLC	1	Closing	\$159,005.00	\$79,564.44	\$95,895.00	50.04%
Amnesty International of the USA Inc	Gordon and Schwenkmeyer Inc	1	Closing	\$102,795.00	-\$41,425.40	\$62,022.00	-40.30%
Amnesty International of the USA Inc	Harris Direct	1	Interim	\$183,054.08	\$57,976.23	\$8,904.92	31.67%
Amnesty International of the USA Inc	Public Interest Communications Inc	1	Closing	\$555,946.34	\$161,331.16	\$291,504.94	29.02%
Amnesty International of the USA Inc	Telefund Inc	1	Closing	\$223,183.37	-\$74,030.66	\$515,749.63	-33.17%
Amnesty International of the USA Inc	Your Voice Media Inc	1	Interim	\$128,229.00	\$38,708.00	\$0.00	30.19%

TABLE 4: CHARITABLE ORGANIZATIONS - ALPHABETICAL ORDER WITHIN GEOGRAPHIC LOCATIONS

CHARITABLE ORGANIZATION	PROFESSIONAL FUND RAISER	GEO. AREA	RE- PORT TYPE	GROSS RECEIPTS	NET TO CHARITY	UNCOL- LECTED PLEDGES	% TO CHAR- ITY
Anti-Defamation League	Integral Resources Inc	1	Interim	\$116,950.17	\$48,766.48	\$18,575.51	41.70%
Anti-Defamation League	Telefund Inc	1	Closing	\$156,184.00	\$81,268.40	\$72,877.00	52.03%
Ballet Theatre Foundation Inc	DCM Inc	1	Closing	\$767,597.00	\$565,153.11	\$0.00	73.63%
Brooklyn Botanic Garden Corporation	SD&A Teleservices Inc	1	Closing	\$28,850.00	-\$2,745.00	\$19,105.00	-9.51%
Brooklyn College Foundation Inc	RuffaloCODY LLC	1	Closing	\$131,871.61	-\$5,717.39	\$0.00	-4.34%
Brooklyn Institute of Arts and Sciences	DCM Inc	1	Closing	\$10,750.00	-\$10,941.52	\$0.00	-101.78%
Carnegie Hall Society Inc	SD&A Teleservices Inc	1	Closing	\$1,231,717.20	\$1,007,174.68	\$107,636.00	81.77%
Center for Reproductive Rights Inc	Public Interest Communications Inc	1	Closing	\$18,472.50	-\$24,573.50	\$11,594.50	-133.03%
Crohn's & Colitis Foundation of America Inc	InfoCision Inc	1	Closing	\$87,738.00	\$50,987.59	\$0.00	58.11%
Environmental Defense Fund Inc	Integral Resources Inc	1	Interim	\$514,597.90	\$76,044.40	\$393,641.50	14.78%
Environmental Defense Fund Inc	Public Interest Communications Inc	1	Closing	\$533,642.00	\$314,880.00	\$0.00	59.01%
Equal Justice USA Inc	Hudson Bay Company of Illinois Inc	1	Interim	\$3,955.00	-\$3,885.00	\$0.00	-98.23%
Food Bank for New York City	Harris Direct	1	Interim	\$12,944.00	-\$2,375.28	\$12,838.00	-18.35%
Foundation for AIDS Research	Public Interest Communications Inc	1	Closing	\$39,499.00	-\$14,162.11	\$24,453.00	-35.85%
Foundation for AIDS Research	Telefund Inc	1	Closing	\$126,918.00	\$51,877.43	\$43,082.00	40.87%
Friends of the High Line Inc	DCM Inc	1	Closing	\$18,195.00	\$13,695.00	\$0.00	75.27%
Fund for the Aged Inc	Siegel Marketing Group Inc	1	Closing	\$938.00	-\$1,686.95	\$605.00	-179.85%
GLSEN Inc	Telefund Inc	1	Closing	\$40,901.04	\$13,454.35	\$14,633.96	32.89%

TABLE 4: CHARITABLE ORGANIZATIONS - ALPHABETICAL ORDER WITHIN GEOGRAPHIC LOCATIONS

CHARITABLE ORGANIZATION	PROFESSIONAL FUND RAISER	GEO. AREA		GROSS RECEIPTS	NET TO CHARITY	UNCOL- LECTED PLEDGES	% TO CHAR- ITY
International Rescue Committee Inc	Donor Services Group LLC	1	Closing	\$115,115.00	-\$9,594.38	\$86,518.00	-8.33%
International Rescue Committee Inc	Public Interest Communications Inc	1	Closing	\$6,588.00	-\$10,246.61	\$0.00	-155.53%
International Rescue Committee Inc	Telefund Inc	1	Closing	\$112,003.90	-\$9,365.58	\$78,974.10	-8.36%
Jazz at Lincoln Center Inc	DCM Inc	1	Closing	\$45,130.00	\$13,555.92	\$0.00	30.04%
Jazz at Lincoln Center Inc	DCM Inc	1	Closing	\$189,955.90	\$105,704.04	\$0.00	55.65%
Jewish National Fund (Keren Kayemeth LeIsrael) Inc	Green Point Call Center Services Inc	1	Closing	\$476,108.00	\$373,730.00	\$0.00	78.50%
Lambda Legal Defense & Education Fund Inc	Public Interest Communications Inc	1	Interim	\$29,641.34	\$8,380.44	\$58,082.12	28.27%
Lincoln Center for the Performing Arts Inc	SD&A Teleservices Inc	1	Closing	\$1,428.50	\$971.38	\$0.00	68.00%
Medecins Sans Frontieres USA Inc	Donor Services Group LLC	1	Closing	\$316,308.00	\$184,155.44	\$221,575.00	58.22%
Medecins Sans Frontieres USA Inc	Harris Direct	1	Interim	\$1,559,070.00	\$745,110.25	\$55,581.00	47.79%
Memorial Sloan-Kettering Cancer Center	Donor Services Group LLC	1	Closing	\$721,706.00	\$300,237.30	\$173,809.00	41.60%
National Audubon Society Inc	Donor Services Group LLC	1	Closing	\$165,402.00	\$4,191.46	\$65,626.00	2.53%
National Children Leukemia Foundation Inc	Associated Community Services Inc	1	Interim	\$976,961.00	\$488,480.47	\$0.00	50.00%
National Children Leukemia Foundation Inc	Insight Teleservices Inc	1	Interim	\$1,583,223.79	\$237,483.57	\$326,842.92	15.00%
National Federation of the Blind of New York State Inc	Capital District Callers Inc	1	Interim	\$121,735.00	\$38,955.20	\$0.00	32.00%
National Multiple Sclerosis Society	InfoCision Inc	1	Closing	\$259,040.00	\$150,425.75	\$0.00	58.07%
Natural Resources Defense Council Inc	Donor Services Group LLC	1	Closing	\$350,047.20	\$68,989.42	\$167,233.00	19.71%
Natural Resources Defense Council Inc	Telefund Inc	1	Closing	\$667,035.00	-\$149,791.32	\$465,023.00	-22.46%

TABLE 4: CHARITABLE ORGANIZATIONS - ALPHABETICAL ORDER WITHIN GEOGRAPHIC LOCATIONS

CHARITABLE ORGANIZATION	PROFESSIONAL FUND RAISER	GEO. AREA		GROSS RECEIPTS	NET TO CHARITY	UNCOL- LECTED PLEDGES	% TO CHAR- ITY
New York and Presbyterian Hospital	Telecomp Inc	1	Closing	\$646,454.00	\$279,274.37	\$148,572.00	43.20%
New York Botanical Garden	ComNet Marketing Group Inc	1	Interim	\$74,833.00	\$53,684.08	\$0.00	71.74%
New York Cares Inc	Gordon and Schwenkmeyer Inc	1	Interim	\$98,585.00	\$71,453.22	\$2,316.00	72.48%
New York Cares Inc	Gordon and Schwenkmeyer Inc	1	Closing	\$49,015.00	\$35,312.19	\$6,320.00	72.04%
New York City Ballet Inc	SD&A Teleservices Inc	1	Closing	\$609,777.00	\$363,771.35	\$0.00	59.66%
New York City Opera Inc	Artsmarketing Services Inc	1	Closing	\$40,405.00	\$1,980.00	\$0.00	4.90%
New York Public Radio	Aria Communications Corporation	1	Interim	\$202,971.24	\$76,402.65	\$112,728.95	37.64%
New York Shakespeare Festival	SD&A Teleservices Inc	1	Closing	\$244,930.00	\$156,621.00	\$19,310.00	63.95%
New York State Court Clerks Association	Luxcore Ltd	1	Closing	\$32,115.00	\$20,874.75	\$0.00	65.00%
New York State Tenants & Neighbors Coalition Inc	Gordon and Schwenkmeyer Inc	1	Interim	\$44,741.00	\$28,365.11	\$5,742.00	63.40%
New York State Tenants & Neighbors Information Service Inc	Gordon and Schwenkmeyer Inc	1	Interim	\$14,538.00	\$8,618.05	\$2,615.00	59.28%
Ohel Childrens Home and Family Services Inc	Siegel Marketing Group Inc	1	Closing	\$7,203.00	\$1,293.57	\$5,299.00	17.96%
Philharmonic-Symphony Society of New York Inc	DCM Inc	1	Interim	\$2,027,213.25	\$1,440,721.45	\$0.00	71.07%
Planned Parenthood Action Fund Inc	Aria Communications Corporation	1	Interim	\$4,615.00	\$1,617.70	\$73.00	35.05%
Planned Parenthood Action Fund Inc	Donor Services Group LLC	1	Interim	\$15,575.00	\$13,148.58	\$5,550.00	84.42%
Planned Parenthood Action Fund Inc	Integral Resources Inc	1	Closing	\$92,496.97	\$3,538.81	\$85,485.25	3.83%
Planned Parenthood Action Fund Inc	Telefund Inc	1	Closing	\$275,106.00	\$162,420.60	\$12,102.00	59.04%
Planned Parenthood Federation of America Inc	Aria Communications Corporation	1	Interim	\$29,444.90	-\$5,121.90	\$15,318.50	-17.39%

TABLE 4: CHARITABLE ORGANIZATIONS - ALPHABETICAL ORDER WITHIN GEOGRAPHIC LOCATIONS

CHARITABLE ORGANIZATION	PROFESSIONAL FUND RAISER	GEO. AREA	RE- PORT TYPE	GROSS RECEIPTS	NET TO CHARITY	UNCOL- LECTED PLEDGES	% TO CHAR- ITY
Planned Parenthood Federation of America Inc	Donor Services Group LLC	1	Interim	\$582,622.88	\$265,974.56	\$799,917.12	45.65%
Planned Parenthood Federation of America Inc	Gordon and Schwenkmeyer Inc	1	Closing	\$495,700.00	\$81,682.54	\$227,426.00	16.48%
Planned Parenthood Federation of America Inc	Harris Direct	1	Interim	\$79,590.00	-\$4,897.35	\$26,671.00	-6.15%
Planned Parenthood Federation of America Inc	Harris Direct	1	Closing	\$181,276.61	\$80,808.41	\$41,112.39	44.58%
Planned Parenthood Federation of America Inc	Integral Resources Inc	1	Interim	\$396,102.53	-\$28,405.67	\$431,525.00	-7.17%
Planned Parenthood Federation of America Inc	Integral Resources Inc	1	Closing	\$1,404,308.68	\$305,373.39	\$786,410.04	21.75%
Planned Parenthood Federation of America Inc	SD&A Teleservices Inc	1	Closing	\$291,555.00	\$181,250.40	\$0.00	62.17%
Planned Parenthood Federation of America Inc	Telefund Inc	1	Closing	\$586,897.27	\$337,457.32	\$191,117.73	57.50%
Shomrai Tzedek Society Inc	Tan Productions Inc	1	Interim	\$5,551.00	\$1,665.30	\$0.00	30.00%
Smile Train Inc	InfoCision Inc	1	Closing	\$882,825.67	\$317,361.56	\$0.00	35.95%
Waterkeeper Alliance Inc	Public Interest Communications Inc	1	Closing	\$4,862.00	-\$7,223.34	\$0.00	-148.57%
Amityville Patrolmen's Benevolent Association Inc	Tan Productions Inc	2	Closing	\$30,225.00	\$15,112.50	\$0.00	50.00%
Bi-County Helpline for Abuse Against Women and Children Inc	Mure Associates Inc	2	Interim	\$87,632.00	\$17,526.40	\$0.00	20.00%
Breast Cancer Funds for Research Inc	Mure Associates Inc	2	Interim	\$72,333.00	\$14,466.60	\$0.00	20.00%
Coalition Against Breast Cancer Inc	Campaign Center Inc (The)	2	Closing	\$96,209.00	\$13,324.00	\$0.00	13.85%
Coalition Against Breast Cancer Inc	Crown Management Systems LLC	2	Closing	\$23,496.56	\$4,699.31	\$0.00	20.00%
East End Detachment Marine Corps League Inc	Campaign Center Inc (The)	2	Interim	\$12,785.00	\$1,917.75	\$0.00	15.00%
East Hampton Town Police Benevolent Association	Tan Productions Inc	2	Closing	\$28,980.00	\$14,490.00	\$0.00	50.00%

TABLE 4: CHARITABLE ORGANIZATIONS - ALPHABETICAL ORDER WITHIN GEOGRAPHIC LOCATIONS

CHARITABLE ORGANIZATION	PROFESSIONAL FUND RAISER	GEO. AREA	RE- PORT TYPE	GROSS RECEIPTS	NET TO CHARITY	UNCOL- LECTED PLEDGES	% TO CHAR- ITY
Firefighters Charitable Foundation Inc	Community Strategies Inc	2	Closing	\$675.00	\$121.50	\$0.00	18.00%
Firefighters Charitable Foundation Inc	Menacola Marketing Inc	2	Interim	\$223,531.20	\$44,706.24	\$23,210.50	20.00%
Firefighters Charitable Foundation Inc	Midwest Publishing-DN Inc	2	Interim	\$812,349.00	\$105,605.00	\$0.00	13.00%
Fraternal Order of Police Empire State Lodge Inc	Corporations for Character LC	2	Interim	\$257,176.47	\$69,437.65	\$1,663,405.26	27.00%
Glen Cove City Police Benevolent Association Inc	Tan Productions Inc	2	Closing	\$39,940.00	\$19,970.00	\$0.00	50.00%
Huntington Long Island Detachment Marine Corps League	Campaign Center Inc (The)	2	Interim	\$18,532.00	\$3,706.40	\$0.00	20.00%
Little Shelter Animal Adoption Center Inc	Public Interest Communications Inc	2	Closing	\$12,830.00	\$1,614.25	\$0.00	12.58%
Long Island Coalition for Life Educational Trust Fund	Confluent Impact Communications LLC	2	Closing	\$12,816.00	\$8,626.00	\$3,223.00	67.31%
Long Island Pythian Council	Leal Associates Inc	2	Closing	\$43,226.00	\$19,363.00	\$0.00	44.79%
Long Island Responds	Mure Associates Inc	2	Interim	\$162,024.42	\$32,404.89	\$0.00	20.00%
Long Island State Park Police Benevolent Association Inc	Campaign Center Inc (The)	2	Interim	\$136,540.08	\$27,308.02	\$0.00	20.00%
Lynbrook Police Benevolent Association Inc	Island Marketing Consultants Inc	2	Closing	\$24,911.00	\$7,473.30	\$0.00	30.00%
Manor Park Seniors Ltd	Campaign Center Inc (The)	2	Interim	\$18,335.00	\$3,667.00	\$0.00	20.00%
Nassau County Council Veterans of Foreign Wars of the United States Inc	Campaign Center Inc (The)	2	Interim	\$124,631.00	\$24,926.20	\$0.00	20.00%
Nassau County Deputy Sheriffs Benevolent Association Inc	Tan Productions Inc	2	Interim	\$20,870.00	\$6,261.00	\$0.00	30.00%
Nassau County Detectives Law Enforcement Night Committee	Island Marketing Consultants Inc	2	Closing	\$145,857.00	\$36,464.25	\$0.00	25.00%
Nassau Police Conference Inc	Island Marketing Consultants Inc	2	Closing	\$331,222.00	\$90,000.00	\$0.00	27.17%
New York AMVETS Inc	Xentel Inc	2	Interim	\$777,162.11	\$77,716.21	\$0.00	10.00%

TABLE 4: CHARITABLE ORGANIZATIONS - ALPHABETICAL ORDER WITHIN GEOGRAPHIC LOCATIONS

CHARITABLE ORGANIZATION	PROFESSIONAL FUND RAISER	GEO. AREA	RE- PORT TYPE	GROSS RECEIPTS	NET TO CHARITY	UNCOL- LECTED PLEDGES	% TO CHAR- ITY
New York State Association of PBA's Inc	Mac Communications (MacDonald, John T)	2	Interim	\$57,106.70	\$15,718.75	\$0.00	27.53%
New York State Association of PBA's Inc	Midwest Publishing-DN Inc	2	Interim	\$276,936.00	\$41,540.00	\$0.00	15.00%
New York State Association of PBA's Inc	Residential Programs Inc	2	Interim	\$40,268.50	\$5,033.56	\$86,177.50	12.50%
New York Veteran Police Association Inc	Division 1 Calling Center Inc	2	Closing	\$5,720.00	\$1,315.60	\$0.00	23.00%
North Shore Animal League America Inc	InfoCision Inc	2	Closing	\$930,278.16	\$494,945.22	\$0.00	53.20%
Northport Police Benevolent Association Inc	Tan Productions Inc	2	Closing	\$21,159.00	\$10,579.50	\$0.00	50.00%
NYS Park Police PBA Inc	Midwest Publishing-DN Inc	2	Interim	\$322,355.00	\$48,353.00	\$0.00	15.00%
Patrolmen's Benevolent Association of Long Beach New York Inc	Tan Productions Inc	2	Closing	\$30,300.00	\$15,150.00	\$0.00	50.00%
Port Washington Police Athletic League Inc	Tan Productions Inc	2	Interim	\$17,775.00	\$8,887.50	\$0.00	50.00%
Suffolk County Council Veterans of Foreign Wars of the United States Inc	Campaign Center Inc (The)	2	Interim	\$153,103.72	\$22,965.55	\$0.00	15.00%
Suffolk County Detachment Marine Corps League	Campaign Center Inc (The)	2	Interim	\$107,796.56	\$16,639.60	\$0.00	15.44%
Suffolk County Detective Investigators Police Benevolent Association	D & D Telemarketing Inc	2	Interim	\$85,741.00	\$30,009.35	\$0.00	35.00%
Suffolk County Police Athletic League Inc	Campaign Center Inc (The)	2	Interim	\$112,612.00	\$28,153.00	\$0.00	25.00%
Suffolk County Police Athletic League Inc	D & D Telemarketing Inc	2	Closing	\$108,636.00	\$43,454.40	\$0.00	40.00%
Suffolk County Police Conference Inc	Tan Productions Inc	2	Closing	\$35,769.00	\$12,519.15	\$0.00	35.00%
Suffolk County Police Memorial Fund Inc	D & D Telemarketing Inc	2	Closing	\$130,560.00	\$52,224.00	\$0.00	40.00%
Uniformed Court Officers Association of Suffolk County In	c Tan Productions Inc	2	Closing	\$66,238.00	\$19,871.40	\$0.00	30.00%
United Breast Cancer Foundation	Capital District Callers Inc	2	Interim	\$158,821.00	\$79,410.50	\$0.00	50.00%

TABLE 4: CHARITABLE ORGANIZATIONS - ALPHABETICAL ORDER WITHIN GEOGRAPHIC LOCATIONS

CHARITABLE ORGANIZATION	PROFESSIONAL FUND RAISER	GEO. AREA		GROSS RECEIPTS	NET TO CHARITY	UNCOL- LECTED PLEDGES	% TO CHAR- ITY
United Breast Cancer Foundation	Heritage Company Inc (The)	2	Interim	\$832,903.88	\$249,871.17	\$733,475.62	30.00%
United States Police Canine Association/Region #7	Stage Door Music Productions Inc	2	Closing	\$23,896.75	\$6,202.01	\$0.00	25.95%
Association for Police Officers Inc	Menacola Marketing Inc	3	Interim	\$107,200.05	\$16,080.01	\$17,667.20	15.00%
Association of the Graduates of the United States Military Academy	AFRC Inc	3	Closing	\$1,704,927.61	\$1,445,391.61	\$0.00	84.78%
Association of the Graduates of the United States Military Academy	Harris Connect LLC	3	Closing	\$497,450.00	\$325,788.67	\$106,210.50	65.49%
City of Poughkeepsie Police Benevolent Association	Tan Productions Inc	3	Closing	\$6,625.00	\$3,312.50	\$0.00	50.00%
Consumers Union of United States Inc	Donor Services Group LLC	3	Interim	\$328,155.00	\$170,492.57	\$21,393.00	51.95%
Correction Officers Benevolent Association of Rockland County Inc	National Benefit Company	3	Closing	\$59,624.00	\$20,868.40	\$0.00	35.00%
Croton Police Association Inc	Community Services Inc	3	Closing	\$46,822.00	\$19,665.24	\$0.00	42.00%
Dutchess Community College Foundation Inc	Lester Inc	3	Closing	\$16,403.00	\$6,343.00	\$4,535.00	38.67%
Eastchester Police Benevolent Association	Division 1 Calling Center Inc	3	Interim	\$20,175.00	\$7,061.25	\$0.00	35.00%
Eastchester Professional Firefighters Local 916	S & M Enterprises Inc	3	Interim	\$27,820.00	\$9,737.00	\$1,100.00	35.00%
Greenburgh Uniformed Firefighters Association Inc	S & M Enterprises Inc	3	Interim	\$38,250.00	\$11,857.50	\$2,100.00	31.00%
Haverstraw Police Athletic League Inc	Stage Door Music Productions Inc	3	Closing	\$35,838.00	\$11,206.52	\$0.00	31.27%
Historic Hudson Valley	ComNet Marketing Group Inc	3	Interim	\$5,800.00	-\$1,951.05	\$3,322.50	-33.64%
Lake Mohegan Professional Fire Fighters Association Inc	S & M Enterprises Inc	3	Closing	\$23,750.00	\$8,222.50	\$1,120.00	34.62%
Leukemia and Lymphoma Society Inc	Haines & Company Inc	3	Closing	\$809,948.00	\$393,315.00	\$0.00	48.56%
Leukemia and Lymphoma Society Inc	InfoCision Inc	3	Interim	\$795,511.09	\$358,881.15	\$0.00	45.11%

TABLE 4: CHARITABLE ORGANIZATIONS - ALPHABETICAL ORDER WITHIN GEOGRAPHIC LOCATIONS

CHARITABLE ORGANIZATION	PROFESSIONAL FUND RAISER	GEO. AREA		GROSS RECEIPTS	NET TO CHARITY	UNCOL- LECTED PLEDGES	% TO CHAR- ITY
Leukemia and Lymphoma Society Inc	InfoCision Inc	3	Closing	\$507,898.60	\$443,325.04	\$0.00	87.29%
March of Dimes Foundation	Haines & Company Inc	3	Closing	\$694,535.00	\$392,707.00	\$0.00	56.54%
March of Dimes Foundation	InfoCision Inc	3	Closing	\$1,682,035.49	\$420,369.39	\$0.00	24.99%
Middletown NY Police Benevolent Association	National Benefit Company	3	Interim	\$44,571.00	\$15,006.00	\$0.00	33.67%
Monticello Policemen's Benevolent Association Inc	National Benefit Company	3	Closing	\$35,721.00	\$10,716.30	\$0.00	30.00%
New York State Union of Police Associations Inc	Xentel Inc	3	Interim	\$56,031.18	\$8,404.68	\$25,857.00	15.00%
New York Vietnam Veterans Foundation Inc	Associated Community Services Inc	3	Interim	\$244,794.18	\$48,958.84	\$0.00	20.00%
Orange County Deputy Sheriffs' Police Benevolent Association Inc	National Benefit Company	3	Closing	\$51,580.00	\$15,474.00	\$0.00	30.00%
Ossining Police Athletic League	Spotlight Music Productions Inc	3	Interim	\$29,703.00	\$8,914.00	\$0.00	30.01%
Ossining Police Athletic League	Spotlight Music Productions Inc	3	Closing	\$41,779.00	\$12,537.00	\$0.00	30.01%
Peekskill Police Association Inc	Starlet Music Productions (Corbett, Herbert J)	3	Closing	\$76,335.00	\$22,900.50	\$0.00	30.00%
Police Association of the City of Yonkers Inc	Division 1 Calling Center Inc	3	Interim	\$92,334.00	\$32,316.90	\$0.00	35.00%
Police Athletic League of Yonkers Foundation Inc	Division 1 Calling Center Inc	3	Interim	\$72,635.00	\$25,422.25	\$0.00	35.00%
Police Benevolent Association of Pleasantville New York Inc	S & M Enterprises Inc	3	Interim	\$26,315.00	\$8,157.65	\$1,450.00	31.00%
Police Benevolent Association of the City of White Plains Inc	Division 1 Calling Center Inc	3	Interim	\$71,430.00	\$28,572.00	\$0.00	40.00%
Police Fresh Air Fund of Westchester County Inc	Division 1 Calling Center Inc	3	Interim	\$12,014.00	\$3,604.20	\$0.00	30.00%
Police Officer Defense Fund of New York State Inc	Xentel Inc	3	Interim	\$10,836.00	\$1,625.40	\$4,490.00	15.00%
Policemen's Benevolent Association of Westchester County Inc	S & M Enterprises Inc	3	Closing	\$59,110.00	\$19,506.30	\$2,120.00	33.00%

TABLE 4: CHARITABLE ORGANIZATIONS - ALPHABETICAL ORDER WITHIN GEOGRAPHIC LOCATIONS

CHARITABLE ORGANIZATION	PROFESSIONAL FUND RAISER	GEO.	_	GROSS RECEIPTS	NET TO CHARITY	UNCOL- LECTED PLEDGES	% TO CHAR- ITY
Putnam County Sheriff's Department Police Benevolent							
Association	Community Services Inc	3	Closing	\$47,554.00	\$20,923.76	\$0.00	44.00%
Putnam County Volunteer Fireman's Association Inc	Community Services Inc	3	Interim	\$64,080.00	\$23,709.60	\$0.00	37.00%
Reserve Police Officers Association	Residential Programs Inc	3	Interim	\$821.00	\$123.15	\$18,979.00	15.00%
Rockland County Sheriffs Deputies Association Inc	National Benefit Company	3	Interim	\$94,515.00	\$33,080.25	\$0.00	35.00%
Rockland County Society for the Prevention of Cruelty to Children	National Benefit Company	3	Closing	\$21,605.00	\$5,401.25	\$0.00	25.00%
Rye Country Day School	Lester Inc	3	Closing	\$65,242.00	\$55,710.00	\$7,710.00	85.39%
Scarsdale Police Benevolent Association Inc	Townsell Telecom Inc	3	Closing	\$274,836.00	\$100,942.60	\$0.00	36.73%
Spring Valley Policemens Benevolent Association	National Benefit Company	3	Interim	\$26,383.00	\$9,234.05	\$0.00	35.00%
Sullivan County Patrolmens Benevolent Association	Mako Enterprises (Grimm, Robert)	3	Closing	\$22,478.00	\$6,748.00	\$0.00	30.02%
SUNY New Paltz Foundation Inc	Lester Inc	3	Closing	\$85,422.78	-\$7,292.22	\$0.00	-8.54%
Town Police Fraternity Inc	Starlet Music Productions (Corbett, Herbert J)	3	Closing	\$51,260.00	\$15,378.00	\$0.00	30.00%
Uniformed Fire Fighters Association of the City of New Rochelle Inc	S & M Enterprises Inc	3	Interim	\$44,640.00	\$13,834.40	\$4,400.00	30.99%
Uniformed Firefighters Association of the City of Mount Vernon NY Inc	Division 1 Calling Center Inc	3	Interim	\$49,897.50	\$17,464.13	\$0.00	35.00%
Village of Ossining Policemans Benevolent Association Inc	National Benefit Company	3	Interim	\$30,558.00	\$10,695.30	\$0.00	35.00%
Yonkers Police Captains, Lieutenants & Sergeants Benevolent Association	Townsell Telecom Inc	3	Interim	\$110,743.00	\$38,222.90	\$0.00	34.51%
AFSCME-Albany County Sheriff's Union Local #775	Stage Door Music Productions Inc	4	Closing	\$21,760.00	\$5,580.00	\$0.00	25.64%
American Legion-Sergeant Walter Adams Post #1021	Capital District Callers Inc	4	Closing	\$25,213.00	\$12,606.50	\$0.00	50.00%
Captain William Dale O'Brien Detachment Marine Corps League	Capital District Callers Inc	4	Interim	\$20,644.00	\$10,322.00	\$0.00	50.00%

TABLE 4: CHARITABLE ORGANIZATIONS - ALPHABETICAL ORDER WITHIN GEOGRAPHIC LOCATIONS

CHARITABLE ORGANIZATION	PROFESSIONAL FUND RAISER	GEO. AREA		GROSS RECEIPTS	NET TO CHARITY	UNCOL- LECTED PLEDGES	% TO CHAR- ITY
Cohoes Police Officers Union Inc	Nordel Publishing Inc	4	Interim	\$12,210.00	\$6,105.00	\$0.00	50.00%
Colonie Police Benevolent Association Inc	Nordel Publishing Inc	4	Interim	\$149,716.00	\$64,603.40	\$0.00	43.15%
Cornerstone Soup Kitchen & Food Pantry Inc	Capital District Callers Inc	4	Interim	\$150,715.00	\$75,357.50	\$0.00	50.00%
Cyprus Temple of the A A O N M S of Albany New York	Civic Partners Inc	4	Closing	\$14,150.00	\$3,538.00	\$0.00	25.00%
Department of New York Veterans of Foreign Wars of the United States Inc	Xentel Inc	4	Closing	\$398,149.60	\$59,722.44	\$74,682.00	15.00%
Electric City Detachment Marine Corps League	Capital District Callers Inc	4	Interim	\$14,697.00	\$7,348.50	\$0.00	50.00%
Empire State College Foundation Inc	Lester Inc	4	Closing	\$101,357.00	\$50,169.00	\$42,094.00	49.50%
Enlisted Association of the New York National Guard	Heritage Company Inc (The)	4	Interim	\$29,438.00	\$13,977.22	\$0.00	47.48%
Food Pantries for the Capital District Inc	Capital District Callers Inc	4	Interim	\$333,838.00	\$200,302.80	\$0.00	60.00%
Glens Falls Police Benevolent Association	Civic Partners Inc	4	Interim	\$24,375.00	\$6,500.00	\$0.00	26.67%
Hunger Action Network of New York State	Capital District Callers Inc	4	Interim	\$149,038.00	\$81,970.90	\$0.00	55.00%
Mountain Lake Public Telecommunications Council Inc	ComNet Marketing Group Inc	4	Interim	\$24,328.23	\$21,172.11	\$0.00	87.03%
National Organization for Women-New York State Inc	Gordon and Schwenkmeyer Inc	4	Interim	\$134,362.00	\$65,372.30	\$31,538.00	48.65%
New York State Association of Chiefs of Police Inc	Campaign Center Inc (The)	4	Interim	\$69,608.00	\$16,009.84	\$0.00	23.00%
New York State Association of Chiefs of Police Inc	Civic Partners Inc	4	Interim	\$293,922.00	\$102,872.00	\$0.00	35.00%
New York State Association of Chiefs of Police Inc	Xentel Inc	4	Closing	\$395,451.00	\$79,090.20	\$427,747.00	20.00%
New York State Right to Life Committee Inc	Capitol Resources Inc	4	Closing	\$35,935.50	\$16,750.50	\$17,605.00	46.61%
New York State Right to Life Committee Inc	MDS Communications Corporation	4	Closing	\$30,363.00	\$10,694.00	\$12,679.00	35.22%

TABLE 4: CHARITABLE ORGANIZATIONS - ALPHABETICAL ORDER WITHIN GEOGRAPHIC LOCATIONS

CHARITABLE ORGANIZATION	PROFESSIONAL FUND RAISER	GEO. AREA	RE- PORT TYPE	GROSS RECEIPTS	NET TO CHARITY	UNCOL- LECTED PLEDGES	% TO CHAR- ITY
Northeast Mobile Search & Rescue Inc	Capital District Callers Inc	4	Interim	\$65,070.00	\$32,535.00	\$0.00	50.00%
NYS Troopers PBA Signal 30 Fund Inc	Tan Productions Inc	4	Interim	\$67,420.00	\$39,799.00	\$0.00	59.03%
NYS Troopers PBA Signal 30 Fund Inc	Tan Productions Inc	4	Closing	\$24,560.00	\$12,280.00	\$0.00	50.00%
NYST Benefit Fund Inc	Trooper Publishing Inc	4	Interim	\$409,812.75	\$109,023.91	\$0.00	26.60%
Oriental Temple A A O N M S	Civic Partners Inc	4	Closing	\$120,000.00	\$30,000.00	\$0.00	25.00%
Police Conference of New York Inc	Crown Management Systems LLC	4	Closing	\$14,330.00	\$2,364.45	\$0.00	16.50%
Police Conference of New York Inc	Townsell Telecom Inc	4	Interim	\$212,164.00	\$63,649.20	\$0.00	30.00%
Police Conference of New York Inc	Xentel Inc	4	Interim	\$333,024.94	\$49,953.74	\$195,770.74	15.00%
Saratoga County Deputy Sheriff's PBA	Nordel Publishing Inc	4	Interim	\$37,030.00	\$16,663.50	\$0.00	45.00%
Schenectady County Sheriffs Benevolent Association	Civic Partners Inc	4	Closing	\$22,755.00	\$6,826.50	\$0.00	30.00%
Schenectady Patrolmen's Benevolent Association	Stage Door Music Productions Inc	4	Interim	\$29,256.50	\$7,314.12	\$0.00	25.00%
Schenectady Patrolmen's Benevolent Association	Stage Door Music Productions Inc	4	Closing	\$2,566.00	\$933.50	\$0.00	36.38%
Special Olympics New York Inc	Heritage Company Inc (The)	4	Closing	\$666,539.31	\$443,468.49	\$173,649.54	66.53%
Stop the Violence Inc	Capital District Callers Inc	4	Interim	\$92,920.00	\$46,460.00	\$0.00	50.00%
Troy Detachment Marine Corps League Inc	Capital District Callers Inc	4	Interim	\$20,644.00	\$10,322.00	\$0.00	50.00%
Waterford Emergency Team Inc	Capital District Callers Inc	4	Interim	\$46,484.00	\$23,242.00	\$0.00	50.00%
WMHT Educational Telecommunications Inc	Aria Communications Corporation	4	Closing	\$102,435.50	\$68,303.10	\$22,101.50	66.68%
Broome County Humane Society and Relief Association	Community Advertising Inc	5	Interim	\$25,430.00	\$7,629.00	\$0.00	30.00%

TABLE 4: CHARITABLE ORGANIZATIONS - ALPHABETICAL ORDER WITHIN GEOGRAPHIC LOCATIONS

CHARITABLE ORGANIZATION	PROFESSIONAL FUND RAISER	GEO.		GROSS RECEIPTS	NET TO CHARITY	UNCOL- LECTED PLEDGES	% TO CHAR- ITY
Broome County Sheriff's Law Enforcement Officers							
Association	Northeastern Advertising (Morgan, William J)	5	Closing	\$31,997.50	\$15,998.75	\$0.00	50.00%
Chenango County Law Enforcement Association	Community Advertising Inc	5	Interim	\$45,090.00	\$15,781.50	\$0.00	35.00%
Cicero Police Benevolent Association Inc	Guaranteed Integrity Inc	5	Closing	\$41,164.00	\$11,525.92	\$0.00	28.00%
Endicott Police Benevolent Association Inc	Community Advertising Inc	5	Interim	\$35,030.00	\$13,311.40	\$0.00	38.00%
Fulton Police Benevolent Association	Sound Exchange (The) (Hurd, James H)	5	Closing	\$15,667.00	\$5,796.79	\$0.00	37.00%
Ithaca Police Benevolent Association	Community Advertising Inc	5	Interim	\$45,615.00	\$18,246.00	\$0.00	40.00%
Lake City Police Club	Sound Exchange (The) (Hurd, James H)	5	Closing	\$28,850.00	\$10,674.50	\$0.00	37.00%
Media Shrine Temple	George Carden Circus International Inc	5	Closing	\$70,097.30	\$6,500.00	\$2,640.00	9.27%
New York Finger Lakes Region Police Officers Local #195 of the AFSCME AFL-CIO	Community Advertising Inc	5	Interim	\$62,370.00	\$26,819.10	\$0.00	43.00%
New York Finger Lakes Region Police Officers Local #195 of the AFSCME AFL-CIO	Community Advertising Inc	5	Closing	\$62,710.00	\$26,965.30	\$0.00	43.00%
Oneida County Police Benevolent Association Inc	Stage Door Music Productions Inc	5	Closing	\$26,380.00	\$8,019.00	\$0.00	30.40%
Oneonta Police Benevolent Association	Community Advertising Inc	5	Interim	\$53,095.00	\$20,176.01	\$0.00	38.00%
Onondaga County Volunteer Firemen's Association Inc	Stage Door Music Productions Inc	5	Closing	\$36,576.50	\$10,146.56	\$0.00	27.74%
Oswego County Lodge-NYS Lodge #1 of the Fraternal Order of Police	Spotlight Music Productions Inc	5	Closing	\$24,835.00	\$7,453.00	\$0.00	30.01%
Otsego County Deputy Sheriffs Police Benevolent Association	Community Advertising Inc	5	Interim	\$52,285.00	\$18,299.75	\$0.00	35.00%
Owego Police Benevolent Association	Community Advertising Inc	5	Closing	\$36,575.00	\$12,801.25	\$0.00	35.00%
Police Benevolent Association of Binghamton New York Inc	Northeastern Advertising (Morgan, William J)	5	Closing	\$31,317.50	\$12,527.00	\$0.00	40.00%
Sheriff's Silver Star Association Inc	Stage Door Music Productions Inc with Sound Exchange (The) (Hurd, James H)	5	Closing	\$43,027.00	\$8,605.40	\$0.00	20.00%

TABLE 4: CHARITABLE ORGANIZATIONS - ALPHABETICAL ORDER WITHIN GEOGRAPHIC LOCATIONS

CHARITABLE ORGANIZATION	PROFESSIONAL FUND RAISER	GEO. AREA	RE- PORT TYPE	GROSS RECEIPTS	NET TO CHARITY	UNCOL- LECTED PLEDGES	% TO CHAR- ITY
Southern Tier Canine Association Inc	Northeastern Advertising (Morgan, William J)	5	Closing	\$16,555.00	\$6,622.00	\$0.00	40.00%
Tompkins County Deputy Sheriffs' Association Inc	Community Advertising Inc	5	Interim	\$56,055.00	\$28,027.50	\$0.00	50.00%
Vestal Police Benevolent Association Inc	Community Advertising Inc	5	Interim	\$64,590.00	\$24,544.20	\$0.00	38.00%
Vietnam Veterans of Central New York Foundation	Guaranteed Integrity Inc	5	Interim	\$121,848.35	\$23,777.25	\$0.00	19.51%
Waverly Police Benevolent Association	VanHouten, Richard Todd	5	Interim	\$26,910.00	\$12,109.50	\$0.00	45.00%
WSKG Public Telecommunications Council	ComNet Marketing Group Inc	5	Interim	\$4,063.22	\$1,928.05	\$0.00	47.45%
Aeneas McDonald Police Benevolent Association	Northeastern Advertising (Morgan, William J)	6	Closing	\$25,775.00	\$10,310.00	\$0.00	40.00%
Bath Police Benevolent Association	Community Advertising Inc	6	Interim	\$36,990.00	\$12,946.50	\$0.00	35.00%
Chemung County Corrections Officers Local #3978	Northeastern Advertising (Morgan, William J)	6	Closing	\$16,855.00	\$6,742.00	\$0.00	40.00%
Chemung County Deputy Sheriff's Association	Community Advertising Inc	6	Interim	\$68,685.00	\$28,847.70	\$0.00	42.00%
Chemung County Emergency Protective Inc	Northeastern Advertising (Morgan, William J)	6	Closing	\$4,220.00	\$1,477.00	\$0.00	35.00%
Crystal City Police Benevolent Association Inc	Community Advertising Inc	6	Interim	\$48,390.00	\$18,388.20	\$0.00	38.00%
Deputies Association of the County of Steuben	Community Advertising Inc	6	Interim	\$62,040.00	\$27,918.00	\$0.00	45.00%
Elmira Heights Police Benevolent Association Inc	Community Advertising Inc	6	Interim	\$39,015.00	\$15,606.00	\$0.00	40.00%
Empire State Association of the Deaf Inc	Heritage Company Inc (The)	6	Interim	\$19,975.95	\$6,500.00	\$10,368.05	32.54%
Farm Sanctuary Inc	Public Interest Communications Inc	6	Closing	\$57,494.83	\$8,055.91	\$21,781.67	14.01%
Greece Police Gold Badge Club	Stage Door Music Productions Inc	6	Interim	\$26,371.50	\$6,592.87	\$0.00	25.00%
Greece Police Gold Badge Club	Stage Door Music Productions Inc	6	Closing	\$6,937.00	\$2,029.25	\$0.00	29.25%

TABLE 4: CHARITABLE ORGANIZATIONS - ALPHABETICAL ORDER WITHIN GEOGRAPHIC LOCATIONS

CHARITABLE ORGANIZATION	PROFESSIONAL FUND RAISER	GEO. AREA	RE- PORT TYPE	GROSS RECEIPTS	NET TO CHARITY	UNCOL- LECTED PLEDGES	% TO CHAR- ITY
Horseheads Police Benevolent Association Inc	Community Advertising Inc	6	Interim	\$66,295.00	\$29,832.75	\$0.00	45.00%
Horseheads Police Benevolent Association Inc	Community Advertising Inc	6	Interim	\$66,770.00	\$30,046.50	\$0.00	45.00%
New York State Deputies Association Inc	National Benefit Company	6	Closing	\$16,597.00	\$4,149.25	\$0.00	25.00%
Police Benevolent Association of Elmira New York Inc	Northeastern Advertising (Morgan, William J)	6	Closing	\$42,510.00	\$30,000.00	\$0.00	70.57%
Police Benevolent Association of Watkins Glen Inc	Northeastern Advertising (Morgan, William J)	6	Closing	\$21,957.50	\$9,880.88	\$0.00	45.00%
Rochester Philharmonic Orchestra Inc	Bennett Direct Inc	6	Closing	\$363,961.00	\$251,012.00	\$51,373.00	68.97%
Rochester Philharmonic Orchestra Inc	DCM Inc	6	Closing	\$125,909.10	\$73,640.46	\$0.00	58.49%
Southside Cyclones Football Club Inc	Guaranteed Integrity Inc	6	Closing	\$45,338.00	\$13,601.40	\$0.00	30.00%
Vietnam Veterans of America Chapter 803	Northeastern Advertising (Morgan, William J)	6	Closing	\$12,458.00	\$4,360.70	\$0.00	35.00%
WXXI Public Broadcasting Council	Phone Bank Systems Inc	6	Interim	\$142,143.58	\$87,017.74	\$22,003.42	61.22%
Allegany County Deputy Sheriffs Association Inc	Community Advertising Inc	7	Interim	\$53,340.00	\$20,269.20	\$0.00	38.00%
Badge and Shield Club Inc	Campaign Headquarters Inc	7	Closing	\$81,833.00	\$22,913.00	\$0.00	28.00%
Buffalo Philharmonic Orchestra Society Inc	Bennett Direct Inc	7	Closing	\$438,000.00	\$293,500.00	\$0.00	67.01%
Buffalo Police Benevolent Association Inc	Campaign Headquarters Inc	7	Closing	\$136,735.50	\$42,388.00	\$0.00	31.00%
Buffalo Police Benevolent Association Inc	Campaign Headquarters Inc	7	Closing	\$47,881.50	\$9,576.30	\$0.00	20.00%
Cattaraugus County Sheriff's Employees' Benevolent Association	Community Advertising Inc	7	Interim	\$68,355.00	\$23,924.25	\$0.00	35.00%
Cayuga Club Police Benevolent Association Inc	Spotlight Music Productions Inc	7	Interim	\$51,854.00	\$15,571.00	\$0.00	30.03%
Cheektowaga Police Captains and Lieutenants Association Inc	Civic Partners Inc	7	Interim	\$47,214.00	\$14,164.20	\$0.00	30.00%

TABLE 4: CHARITABLE ORGANIZATIONS - ALPHABETICAL ORDER WITHIN GEOGRAPHIC LOCATIONS

CHARITABLE ORGANIZATION	PROFESSIONAL FUND RAISER	GEO. AREA		GROSS RECEIPTS	NET TO CHARITY	UNCOL- LECTED PLEDGES	% TO CHAR- ITY
Depew Police Benevolent Association Inc	Spotlight Music Productions Inc	7	Interim	\$38,833.00	\$11,655.00	\$0.00	30.01%
Deputy Sheriffs' Association of Niagara County Inc	Campaign Headquarters Inc	7	Closing	\$78,390.50	\$15,678.10	\$0.00	20.00%
Deputy Sheriffs' Association of Niagara County Inc	Campaign Headquarters Inc	7	Closing	\$62,655.50	\$15,663.80	\$0.00	25.00%
Erie County Association of Chiefs of Police Inc	Civic Partners Inc	7	Interim	\$40,756.00	\$15,000.00	\$0.00	36.80%
Erie Mounted Division Inc	Campaign Headquarters Inc	7	Closing	\$19,364.00	\$3,485.52	\$0.00	18.00%
Erie Mounted Division Inc North Tonawanda Professional Firefighters Benevolent	Campaign Headquarters Inc	7	Closing	\$83,441.00	\$20,860.25	\$0.00	25.00%
Association	Stage Door Music Productions Inc	7	Closing	\$21,584.00	\$4,146.06	\$0.00	19.21%
Police Captains & Lieutenants Association of Erie County Inc	Civic Partners Inc	7	Interim	\$36,376.00	\$19,000.00	\$0.00	52.23%
South Lockport Fire Company Inc	Spotlight Music Productions Inc	7	Closing	\$46,787.00	\$11,697.00	\$0.00	25.00%
Southwestern Association Volunteer Firemen of New York Inc	Guaranteed Integrity Inc	7	Interim	\$61,036.00	\$15,259.00	\$0.00	25.00%
Ten Lives Club Inc	Directele Inc	7	Closing	\$92,864.10	\$31,573.79	\$0.00	34.00%
Western New York Public Broadcasting Association	Phone Bank Systems Inc	7	Interim	\$119,771.21	\$53,567.21	\$14,363.17	44.72%
Western NY Volunteer Firemens Association	Guaranteed Integrity Inc	7	Closing	\$74,414.00	\$18,603.50	\$0.00	25.00%
Access College Foundation	Menacola Marketing Inc	8	Interim	\$21,750.00	\$2,718.75	\$2,402.00	12.50%
ActionAid U S A	Aria Communications Corporation	8	Closing	\$3,636.00	-\$7,354.70	\$285.00	-202.27%
African Wildlife Foundation	Public Interest Communications Inc	8	Closing	\$21,877.00	\$737.90	\$20,419.00	3.37%
Alzheimers Disease and Related Disorders Association Inc	InfoCision Inc	8	Closing	\$301,843.22	\$118,720.30	\$0.00	39.33%
American Association for the Advancement of Science	ComNet Marketing Group Inc	8	Closing	\$26,722.00	\$5,204.36	\$0.00	19.48%

TABLE 4: CHARITABLE ORGANIZATIONS - ALPHABETICAL ORDER WITHIN GEOGRAPHIC LOCATIONS

CHARITABLE ORGANIZATION	PROFESSIONAL FUND RAISER	GEO.		GROSS RECEIPTS	NET TO CHARITY	UNCOL- LECTED PLEDGES	% TO CHAR- ITY
American Association of University Women Inc	Gordon and Schwenkmeyer Inc	8	Interim	\$78,060.00	\$7,887.95	\$51,578.00	10.10%
American Association of University Women Inc	Telefund Inc	8	Closing	\$67,412.00	\$3,895.29	\$32,755.00	5.78%
American Breast Cancer Foundation Inc	Donor Care Center Inc	8	Closing	\$65.00	-\$1,912.50	\$80.00	-2942.31%
American Children's Society Inc	Crown Management Systems LLC	8	Interim	\$42,934.00	\$6,869.44	\$0.00	16.00%
American Civil Rights Union	Strategic Direct Marketing	8	Interim	\$66,928.00	-\$9,460.00	\$40,447.00	-14.13%
American College	Harris Connect LLC	8	Interim	\$86,776.50	-\$48,437.25	\$137,468.50	-55.82%
American Council of the Blind Inc	Integral Resources Inc	8	Interim	\$280,542.41	\$97,743.03	\$124,160.07	34.84%
American Diabetes Association Inc	Donor Services Group LLC	8	Closing	\$29,343.00	-\$30,265.87	\$35,821.00	-103.15%
American Diabetes Association Inc	InfoCision Inc	8	Closing	\$2,604,975.02	\$1,221,857.18	\$0.00	46.90%
American Diabetes Association Inc	InfoCision Inc	8	Closing	\$521,742.10	\$258,338.08	\$0.00	49.51%
American Federation of Police and Concerned Citizens Inc	Midwest Publishing-DN Inc	8	Interim	\$1,459,143.00	\$145,914.00	\$0.00	10.00%
American Heart Association Inc	InfoCision Inc	8	Closing	\$1,388,965.62	\$471,550.66	\$0.00	33.95%
American Indian College Fund	Donor Care Center Inc	8	Closing	\$62,597.40	\$7,841.10	\$41,374.57	12.53%
American Institute for Cancer Research Inc	InfoCision Inc	8	Closing	\$837,249.00	\$179,063.00	\$0.00	21.39%
American Institute for Cancer Research Inc	InfoCision Inc	8	Closing	\$234,126.97	\$192,609.70	\$0.00	82.27%
American Israel Public Affairs Committee	Siegel Marketing Group Inc	8	Closing	\$219,861.00	\$143,326.53	\$92,550.00	65.19%
American Lebanese Syrian Associated Charities Inc	InfoCision Inc	8	Interim	\$2,339,981.21	\$898,370.02	\$0.00	38.39%
American Lebanese Syrian Associated Charities Inc	MDS Communications Corporation	8	Interim	\$2,105,411.00	\$562,555.00	\$1,706,830.00	26.72%

TABLE 4: CHARITABLE ORGANIZATIONS - ALPHABETICAL ORDER WITHIN GEOGRAPHIC LOCATIONS

CHARITABLE ORGANIZATION	PROFESSIONAL FUND RAISER	GEO. AREA		GROSS RECEIPTS	NET TO CHARITY	UNCOL- LECTED PLEDGES	% TO CHAR- ITY
American Lung Association Inc	InfoCision Inc	8	Closing	\$561,549.90	\$256,834.07	\$0.00	45.74%
American Lung Association Inc	MDS Communications Corporation	8	Interim	\$205,985.00	\$77,104.00	\$95,084.00	37.43%
American Lung Association Inc	Strategic Direct Marketing	8	Interim	\$48,984.00	\$0.00	\$136,824.00	0.00%
American Medical Association Foundation	Harris Connect LLC	8	Closing	\$2,860.00	-\$8,690.00	\$5,937.00	-303.85%
American Veterans Foundation	Menacola Marketing Inc	8	Interim	\$82,127.50	\$12,319.13	\$4,086.50	15.00%
American Veterans Foundation	Menacola Marketing Inc	8	Closing	\$26,880.70	\$4,032.11	\$0.00	15.00%
American's Helping Veterans Corporation	Guaranteed Integrity Inc	8	Closing	\$141,440.56	\$28,288.11	\$0.00	20.00%
Americans United for Life	MDS Communications Corporation	8	Closing	\$308,370.00	\$167,330.00	\$100,875.00	54.26%
AmeriCares Foundation Inc	Donor Services Group LLC	8	Closing	\$2,112,228.03	\$1,856,983.65	\$34,705.00	87.92%
AOPA Foundation Inc	Telefund Inc	8	Closing	\$386,923.50	\$255,681.08	\$33,213.50	66.08%
Appalachia Service Project Inc	Donor Care Center Inc	8	Closing	\$4,755.00	-\$4,564.94	\$5,605.00	-96.00%
Arthritis Foundation Inc	MDS Communications Corporation	8	Interim	\$172,491.00	\$97,077.00	\$115,685.00	56.28%
Arthritis Foundation Inc	Strategic Direct Marketing	8	Interim	\$105,911.00	-\$88,605.00	\$156,262.00	-83.66%
Association for Firefighters and Paramedics Inc	Menacola Marketing Inc	8	Interim	\$196,613.80	\$19,661.38	\$28,235.40	10.00%
Association for Firefighters and Paramedics Inc	Safety Publications Inc	8	Closing	\$190,200.12	\$19,020.01	\$0.00	10.00%
AUL Action NFP	MDS Communications Corporation	8	Closing	\$53,507.00	\$0.00	\$36,963.00	0.00%
Autism Spectrum Disorder Foundation Inc	Associated Community Services Inc	8	Interim	\$630,427.44	\$302,605.17	\$0.00	48.00%
Beth Israel Deaconess Medical Center Inc	Harris Connect LLC	8	Interim	\$10,960.00	-\$46,318.40	\$29,125.00	-422.61%

TABLE 4: CHARITABLE ORGANIZATIONS - ALPHABETICAL ORDER WITHIN GEOGRAPHIC LOCATIONS

CHARITABLE ORGANIZATION	PROFESSIONAL FUND RAISER	GEO. AREA		GROSS RECEIPTS	NET TO CHARITY	UNCOL- LECTED PLEDGES	% TO CHAR- ITY
Beth Israel Deaconess Medical Center Inc	Harris Connect LLC	8	Closing	\$42,882.00	-\$55,652.05	\$0.00	-129.78%
Boston Ballet Inc	DCM Inc	8	Closing	\$489,166.00	\$318,579.80	\$0.00	65.13%
Boston Ballet Inc	DCM Inc	8	Closing	\$177,283.00	\$74,442.47	\$0.00	41.99%
Boston Ballet Inc	DCM Inc	8	Closing	\$504,527.00	\$322,281.95	\$0.00	63.88%
Brady Campaign to Prevent Gun Violence	Public Interest Communications Inc	8	Closing	\$222,853.49	\$42,665.40	\$150,581.00	19.15%
Bread for the World Inc	PDR II Inc	8	Closing	\$150,487.00	-\$18,379.00	\$0.00	-12.21%
Breast Cancer Charities of America Inc	Associated Community Services Inc	8	Interim	\$4,543,553.56	\$2,044,598.99	\$0.00	45.00%
Breast Cancer Relief Foundation	Bee LC	8	Closing	\$45,649.00	\$700.00	\$0.00	1.53%
Breast Cancer Society Inc	Associated Community Services Inc	8	Interim	\$11,654,924.22	\$5,244,681.67	\$0.00	45.00%
Breast Cancer Survivors Foundation Inc	Campaign Center Inc (The)	8	Interim	\$34,959.00	\$3,495.90	\$0.00	10.00%
Breast Cancer Survivors Foundation Inc	Menacola Marketing Inc	8	Interim	\$86,326.23	\$8,632.62	\$14,067.77	10.00%
Cancer Fund of America Inc	Associated Community Services Inc	8	Interim	\$2,637,464.18	\$527,492.84	\$0.00	20.00%
Cancer Fund of America Inc	Bee LC	8	Closing	\$119,179.00	\$45,705.00	\$57,566.00	38.35%
Cancer Fund of America Inc	Corporations for Character LC	8	Interim	\$542,225.49	\$92,336.02	\$0.00	17.03%
Cancer Fund of America Inc	Insight Teleservices Inc	8	Closing	\$803,300.95	\$112,462.13	\$1,569,964.00	14.00%
Cancer Fund of America Inc	Menacola Marketing Inc	8	Interim	\$46,952.48	\$4,695.25	\$4,780.52	10.00%
Cancer Survivors' Fund	Midwest Publishing-DN Inc	8	Interim	\$1,093,608.00	\$109,361.00	\$0.00	10.00%
Care Net	Strategic Direct Marketing	8	Interim	\$124,965.01	\$37,075.31	\$43,745.49	29.67%

TABLE 4: CHARITABLE ORGANIZATIONS - ALPHABETICAL ORDER WITHIN GEOGRAPHIC LOCATIONS

CHARITABLE ORGANIZATION	PROFESSIONAL FUND RAISER	GEO. AREA		GROSS RECEIPTS	NET TO CHARITY	UNCOL- LECTED PLEDGES	% TO CHAR- ITY
Caring For Our Children Foundation	Crown Management Systems LLC	8	Interim	\$23,576.50	\$3,772.24	\$0.00	16.00%
Caring For Our Children Foundation	Midwest Publishing-DN Inc	8	Closing	\$436,004.00	\$43,600.00	\$0.00	10.00%
Center For Cancer Research Funding Inc	Menacola Marketing Inc	8	Interim	\$30,638.65	\$3,063.87	\$4,594.35	10.00%
Center for Victims of Torture	PDR II Inc	8	Closing	\$16,645.00	\$3,077.00	\$0.00	18.49%
ChildFund International USA	InfoCision Inc	8	Closing	\$3,504,661.00	\$3,197,521.63	\$0.00	91.24%
Children with Hair Loss Inc	Associated Community Services Inc	8	Interim	\$1,363,889.61	\$238,676.49	\$0.00	17.50%
Children's Cancer Fund of America	Associated Community Services Inc	8	Interim	\$4,728,963.54	\$945,792.72	\$0.00	20.00%
Children's Cancer Fund of America	Associated Community Services Inc	8	Closing	\$1,608,669.19	\$319,337.44	\$0.00	19.85%
Children's Cancer Recovery Foundation	Associated Community Services Inc	8	Interim	\$1,347,311.61	\$606,290.14	\$0.00	45.00%
Children's Cancer Recovery Foundation	Contract Communications Inc	8	Interim	\$867,623.00	\$151,834.00	\$64,400.00	17.50%
Children's Cancer Research Fund	Strategic Direct Marketing	8	Interim	\$31,078.00	-\$19,855.00	\$33,952.00	-63.89%
Children's Charity Fund Inc	Safety Publications Inc	8	Closing	\$235,274.04	\$41,172.96	\$108,588.02	17.50%
Children's Wish Foundation International Inc	Heritage Company Inc (The)	8	Interim	\$5,933,212.55	\$1,963,858.61	\$2,162,569.00	33.10%
Christian Advocates Serving Evangelism Inc	Donor Care Center Inc	8	Closing	\$886,068.53	\$671,179.99	\$886,813.80	75.75%
Christian Advocates Serving Evangelism Inc	InfoCision Inc	8	Closing	\$5,340,457.00	\$2,743,421.93	\$0.00	51.37%
Christian Advocates Serving Evangelism Inc	MDS Communications Corporation	8	Closing	\$863,522.00	\$25,522.00	\$876,100.00	2.96%
Christian Appalachian Project Inc	Public Interest Communications Inc	8	Closing	\$2,638,485.11	\$2,361,900.36	\$0.00	89.52%
Christian Relief Services Inc	Strategic Direct Marketing	8	Interim	\$15,843.00	-\$16,340.00	\$11,009.00	-103.14%

TABLE 4: CHARITABLE ORGANIZATIONS - ALPHABETICAL ORDER WITHIN GEOGRAPHIC LOCATIONS

CHARITABLE ORGANIZATION	PROFESSIONAL FUND RAISER	GEO.	RE- PORT TYPE	GROSS RECEIPTS	NET TO CHARITY	UNCOL- LECTED PLEDGES	% TO CHAR- ITY
Christopher Reeve Foundation, a New Jersey Nonprofit							
Corporation	Public Interest Communications Inc	8	Closing	\$300.00	-\$3,655.64	\$10.00	-1218.55%
Circle of Friends for American Veterans	Associated Community Services Inc	8	Interim	\$121,980.11	\$54,891.05	\$0.00	45.00%
Citizens United	InfoCision Inc	8	Closing	\$6,154,784.92	\$758,529.52	\$0.00	12.32%
Citizens United	InfoCision Inc	8	Closing	\$3,588,824.16	\$557,304.00	\$0.00	15.53%
Civil War Preservation Trust	Public Interest Communications Inc	8	Closing	\$35,897.74	\$1,053.09	\$23,131.41	2.93%
Colonial Williamsburg Foundation	Donor Services Group LLC	8	Interim	\$434,714.00	\$223,446.00	\$228,594.00	51.40%
Committee for Missing Children Inc	Midwest Publishing-DN Inc	8	Interim	\$453,520.00	\$61,225.00	\$0.00	13.50%
Common Cause	Public Interest Communications Inc	8	Closing	\$108,474.00	-\$12,034.00	\$171,078.16	-11.09%
Concerned Women for America	Donor Care Center Inc	8	Closing	\$101,537.67	\$12,257.70	\$67,634.00	12.07%
Concerned Women for America	InfoCision Inc	8	Closing	\$1,907,566.00	\$935,619.24	\$0.00	49.05%
Concerned Women for America	MDS Communications Corporation	8	Interim	\$132,765.00	\$15,156.00	\$83,600.00	11.42%
Concerned Women for America Legislative Action Committee	Donor Care Center Inc	8	Closing	\$152,018.80	-\$173,260.62	\$254,645.00	-113.97%
Concerned Women for America Legislative Action Committee	InfoCision Inc	8	Closing	\$125,909.76	\$0.00	\$0.00	0.00%
Cooperative for Assistance and Relief Everywhere Inc	Donor Services Group LLC	8	Closing	\$383,468.00	\$72,368.86	\$173,548.00	18.87%
Cooperative for Assistance and Relief Everywhere Inc	MDS Communications Corporation	8	Closing	\$1,848,809.00	\$987,371.00	\$704,603.00	53.41%
Cross International Inc	Donor Care Center Inc	8	Closing	\$91,786.65	-\$4,292.81	\$55,283.50	-4.68%
Defeat Diabetes Foundation Inc	Campaign Center Inc (The)	8	Interim	\$114,633.00	\$17,194.95	\$0.00	15.00%
Defeat Diabetes Foundation Inc	Capital District Callers Inc	8	Interim	\$79,748.00	\$35,886.60	\$0.00	45.00%

TABLE 4: CHARITABLE ORGANIZATIONS - ALPHABETICAL ORDER WITHIN GEOGRAPHIC LOCATIONS

CHARITABLE ORGANIZATION	PROFESSIONAL FUND RAISER	GEO. AREA		GROSS RECEIPTS	NET TO CHARITY	UNCOL- LECTED PLEDGES	% TO CHAR- ITY
Defenders of Wildlife Inc	Public Interest Communications Inc	8	Closing	\$637,926.50	\$181,204.36	\$0.00	28.41%
Defenders of Wildlife Inc	Telefund Inc	8	Closing	\$57,294.51	\$14,129.51	\$26,451.49	24.66%
Disabled Police and Sheriffs Foundation Inc	Menacola Marketing Inc	8	Interim	\$31,848.51	\$4,777.28	\$6,036.50	15.00%
Doris Day Animal League	Public Interest Communications Inc	8	Closing	\$51,744.00	\$14,141.19	\$10,301.00	27.33%
Ducks Unlimited Inc	Donor Care Center Inc	8	Closing	\$25,009.49	-\$25,932.02	\$76,675.47	-103.69%
Earthjustice	Donor Services Group LLC	8	Closing	\$85,311.00	\$16,330.52	\$40,485.00	19.14%
Earthjustice	Telefund Inc	8	Closing	\$66,351.54	\$18,153.74	\$14,495.46	27.36%
Easter Seals Inc	InfoCision Inc	8	Closing	\$1,900,573.39	\$262,203.77	\$0.00	13.80%
Environment America Inc	Gordon and Schwenkmeyer Inc	8	Closing	\$5,780.00	\$725.73	\$4,770.00	12.56%
Epilepsy Foundation of America	Donor Care Center Inc	8	Closing	\$39,962.00	-\$1,025.00	\$25,552.00	-2.56%
Faith and Freedom Coalition Inc	InfoCision Inc	8	Closing	\$1,479,896.08	\$51,349.46	\$0.00	3.47%
Family Research Council Action	InfoCision Inc	8	Closing	\$136,228.97	\$0.00	\$0.00	0.00%
Family Research Council Action	MDS Communications Corporation	8	Interim	\$76,893.00	\$0.00	\$33,731.00	0.00%
Family Research Council Action	MDS Communications Corporation	8	Closing	\$19,795.00	\$0.00	\$5,700.00	0.00%
Family Research Council Inc	MDS Communications Corporation	8	Interim	\$423,250.00	\$14,299.00	\$284,246.00	3.38%
Feed the Children Inc	2Listen LLC	8	Interim	\$338,415.21	-\$266,595.44	\$775,372.09	-78.78%
Feeding America	MDS Communications Corporation	8	Interim	\$70,953.00	\$43,120.00	\$33,175.00	60.77%
Feeding America	Strategic Direct Marketing	8	Interim	\$262,682.00	\$141,106.00	\$102,064.00	53.72%

TABLE 4: CHARITABLE ORGANIZATIONS - ALPHABETICAL ORDER WITHIN GEOGRAPHIC LOCATIONS

CHARITABLE ORGANIZATION	PROFESSIONAL FUND RAISER	GEO. AREA		GROSS RECEIPTS	NET TO CHARITY	UNCOL- LECTED PLEDGES	% TO CHAR- ITY
FINCA International Inc	Public Interest Communications Inc	8	Closing	\$17,515.92	-\$12,315.80	\$0.00	-70.31%
Firefighters Burn Fund Inc	Menacola Marketing Inc	8	Interim	\$83,412.50	\$12,511.88	\$10,199.50	15.00%
Firefighters Burn Fund Inc	Safety Publications Inc	8	Interim	\$305,714.78	\$45,857.22	\$117,582.61	15.00%
Firefighters Burn Fund Inc	Safety Publications Inc	8	Closing	\$34,719.50	\$5,207.93	\$13,353.65	15.00%
Firefighters Support Foundation Inc	Menacola Marketing Inc	8	Interim	\$131,666.60	\$19,749.99	\$23,639.41	15.00%
Firefighters Support Services Inc	Associated Community Services Inc	8	Interim	\$1,914,654.17	\$861,594.33	\$0.00	45.00%
Food and Water Watch	Hudson Bay Company of Illinois Inc	8	Interim	\$13,793.32	\$3,236.13	\$2,495.00	23.46%
Food for the Hungry Inc	Strategic Direct Marketing	8	Interim	\$215,538.68	\$53,527.48	\$173,087.30	24.83%
Food for the Poor Inc	Strategic Direct Marketing	8	Interim	\$58,924.00	\$0.00	\$67,539.00	0.00%
Foundation Fighting Blindness Inc	Directline Technologies Inc	8	Closing	\$40,848.00	\$3,498.00	\$15,205.00	8.56%
Foundation Fighting Blindness Inc	Donor Services Group LLC	8	Closing	\$29,952.00	-\$2,010.92	\$21,153.00	-6.71%
Foundation for a Christian Civilization Inc	Donor Care Center Inc	8	Closing	\$138,153.02	-\$45,312.31	\$86,710.00	-32.80%
Foundation for American Veterans Inc	Associated Community Services Inc	8	Interim	\$7,015,231.34	\$3,156,853.96	\$0.00	45.00%
Foundation for National Progress	Telefund Inc	8	Closing	\$100,700.00	\$12,962.00	\$65,981.00	12.87%
FreedomWorks Inc	Donor Care Center Inc	8	Closing	\$42,183.36	\$27,462.83	\$39,708.20	65.10%
Galapagos Conservancy	Telefund Inc	8	Closing	\$60,435.00	\$31,054.00	\$7,404.00	51.38%
Gay & Lesbian Alliance Against Defamation Inc	Aria Communications Corporation	8	Closing	\$12,048.00	\$4,500.00	\$7,362.00	37.35%
Gay & Lesbian Alliance Against Defamation Inc	SD&A Teleservices Inc	8	Closing	\$101,883.00	\$46,647.00	\$0.00	45.78%

TABLE 4: CHARITABLE ORGANIZATIONS - ALPHABETICAL ORDER WITHIN GEOGRAPHIC LOCATIONS

CHARITABLE ORGANIZATION	PROFESSIONAL FUND RAISER	GEO. AREA		GROSS RECEIPTS	NET TO CHARITY	UNCOL- LECTED PLEDGES	% TO CHAR- ITY
Government Accountability Project Inc	Hudson Bay Company of Illinois Inc	8	Interim	\$82,101.00	\$27,302.40	\$0.00	33.25%
Green America	Donor Services Group LLC	8	Closing	\$99,197.00	\$23,313.10	\$1,649.00	23.50%
Greenpeace Inc	Public Interest Communications Inc	8	Closing	\$153,426.29	\$31,069.00	\$194,938.93	20.25%
Heart Support of America Inc	Bee LC	8	Interim	\$234,214.00	\$29,593.00	\$110,417.00	12.64%
Heifer Project International Inc	Donor Services Group LLC	8	Closing	\$861,070.00	\$515,339.80	\$141,732.00	59.85%
Heritage Foundation Inc (DC)	GiveRight Inc	8	Closing	\$7,162,060.00	\$5,292,293.08	\$1,335,701.00	73.89%
Holt International Children's Services Inc	MDS Communications Corporation	8	Interim	\$56,385.00	\$25,113.00	\$39,362.00	44.54%
HonestReporting.com Inc	Green Point Call Center Services Inc	8	Closing	\$11,625.00	\$8,700.00	\$0.00	74.84%
Human Rights Campaign Inc	Donor Services Group LLC	8	Closing	\$700,497.00	\$316,065.88	\$346,889.00	45.12%
Human Rights Campaign Inc	Telefund Inc	8	Closing	\$518,193.13	-\$141,097.38	\$508,547.87	-27.23%
Humane Society of the United States Inc	Donor Services Group LLC	8	Closing	\$1,084,515.00	\$175,765.45	\$2,037,137.00	16.21%
Humane Society of the United States Inc	Public Interest Communications Inc	8	Closing	\$40,025.00	-\$13,716.00	\$0.00	-34.27%
Humane Society of the United States Inc	USA 800 Inc	8	Closing	\$55,812.85	\$36,314.90	\$0.00	65.07%
International Campaign for Tibet	Public Interest Communications Inc	8	Closing	\$30,302.00	\$11,844.45	\$0.00	39.09%
International Fellowship of Christians and Jews Inc	InfoCision Inc	8	Closing	\$1,151,792.46	\$178,615.07	\$0.00	15.51%
Jane Goodall Institute for Wildlife Research, Education and Conservation	Donor Services Group LLC	8	Closing	\$6,019.00	\$1,831.92	\$9,311.00	30.44%
Jane Goodall Institute for Wildlife Research, Education and Conservation	Gordon and Schwenkmeyer Inc	8	Closing	\$24,065.00	\$2,361.06	\$30,890.00	9.81%
Jane Goodall Institute for Wildlife Research, Education and Conservation	Public Interest Communications Inc	8	Closing	\$113,131.50	\$46,486.26	\$66,445.00	41.09%

TABLE 4: CHARITABLE ORGANIZATIONS - ALPHABETICAL ORDER WITHIN GEOGRAPHIC LOCATIONS

CHARITABLE ORGANIZATION	PROFESSIONAL FUND RAISER	GEO.	RE- PORT TYPE	GROSS RECEIPTS	NET TO CHARITY	UNCOL- LECTED PLEDGES	% TO CHAR- ITY
Jane Goodall Institute for Wildlife Research, Education and Conservation	Your Voice Media Inc	8	Interim	\$136,375.00	\$65,579.00	\$0.00	48.09%
Judicial Watch Inc	MDS Communications Corporation	8	Interim	\$280,116.00	\$125.00	\$206,748.00	0.04%
Kappa Alpha Theta Foundation	Aria Communications Corporation	8	Closing	\$245,598.30	\$134,111.02	\$42,166.48	54.61%
Kappa Kappa Gamma Foundation	Aria Communications Corporation	8	Closing	\$50,366.00	\$32,512.18	\$0.00	64.55%
Kappa Kappa Gamma Foundation	Aria Communications Corporation	8	Closing	\$34,946.00	\$17,378.31	\$2,915.00	49.73%
Kids Wish Network Inc	JAK Productions Inc	8	Interim	\$1,894,144.08	\$223,301.32	\$0.00	11.79%
Law Enforcement Education Program	Associated Community Services Inc	8	Interim	\$1,508,898.38	\$679,004.22	\$0.00	45.00%
League of Conservation Voters Inc	Gordon and Schwenkmeyer Inc	8	Interim	\$88,796.00	\$9,462.41	\$37,379.50	10.66%
League of Conservation Voters Inc	Integral Resources Inc	8	Interim	\$586,707.79	\$0.00	\$465,353.17	0.00%
League of Conservation Voters Inc	Public Interest Communications Inc	8	Closing	\$52,244.11	\$4,476.21	\$0.00	8.57%
League of Conservation Voters Inc	SD&A Teleservices Inc	8	Closing	\$74,674.00	\$28,272.55	\$0.00	37.86%
League of Conservation Voters Inc	Telefund Inc	8	Closing	\$77,585.25	-\$8,785.53	\$0.00	-11.32%
League of Conservation Voters Inc	Your Voice Media Inc	8	Interim	\$34,486.00	\$21,158.00	\$0.00	61.35%
League of Conservation Voters Inc	Your Voice Media Inc	8	Closing	\$30,823.00	\$11,017.50	\$0.00	35.74%
League of Women Voters of the United States	Donor Services Group LLC	8	Closing	\$114,397.00	\$61,715.82	\$27,927.00	53.95%
League of Women Voters of the United States	Gordon and Schwenkmeyer Inc	8	Interim	\$70,638.00	\$26,607.46	\$25,554.00	37.67%
League of Women Voters of the United States	Public Interest Communications Inc	8	Closing	\$60,636.00	\$4,369.63	\$0.00	7.21%
Life Issues Institute Inc	MDS Communications Corporation	8	Interim	\$36,927.00	\$19,804.00	\$8,820.00	53.63%

TABLE 4: CHARITABLE ORGANIZATIONS - ALPHABETICAL ORDER WITHIN GEOGRAPHIC LOCATIONS

CHARITABLE ORGANIZATION	PROFESSIONAL FUND RAISER	GEO. AREA		GROSS RECEIPTS	NET TO CHARITY	UNCOL- LECTED PLEDGES	% TO CHAR- ITY
Longwood Gardens Inc	ComNet Marketing Group Inc	8	Interim	\$141,740.00	\$87,744.07	\$0.00	61.90%
Make It Right Foundation	Harris Connect LLC	8	Closing	\$55,373.50	-\$140,562.98	\$0.00	-253.85%
Maritime Aquarium of Norwalk Inc	ComNet Marketing Group Inc	8	Closing	\$24,290.00	\$7,844.30	\$0.00	32.29%
Media Research Center Inc	GiveRight Inc	8	Closing	\$9,214.00	-\$1,757.33	\$13,737.00	-19.07%
MedicAlert Foundation United States Inc	Directline Technologies Inc	8	Closing	\$166,551.00	\$67,732.00	\$36,963.00	40.67%
MedicAlert Foundation United States Inc	Directline Technologies Inc	8	Closing	\$244,070.00	\$121,670.00	\$34,763.00	49.85%
Mercy Corps	Donor Services Group LLC	8	Closing	\$493,179.00	\$198,579.92	\$225,881.00	40.27%
Mercy Corps	MDS Communications Corporation	8	Interim	\$432,240.00	\$246,877.00	\$161,844.00	57.12%
Miracle Flights for Kids	Tele-Response Center Inc	8	Closing	\$452,329.62	\$261,350.33	\$0.00	57.78%
Mothers Against Drunk Driving	DialAmerica Marketing Inc	8	Interim	\$640,954.96	\$148,251.44	\$414,286.04	23.13%
Mothers Against Drunk Driving	Heritage Company Inc (The)	8	Interim	\$2,528,785.54	\$894,755.18	\$1,292,127.48	35.38%
Mothers Against Drunk Driving	Heritage Company Inc (The)	8	Interim	\$363,390.50	\$101,049.25	\$134,630.50	27.81%
Multiple Sclerosis Association of America Inc	Heritage Company Inc (The)	8	Interim	\$1,894,500.00	\$1,187,502.27	\$0.00	62.68%
Multiple Sclerosis Association of America Inc	Strategic Direct Marketing	8	Closing	\$388,273.00	\$128,109.00	\$127,653.00	32.99%
Museum of Science	ComNet Marketing Group Inc	8	Interim	\$26,146.00	\$8,755.81	\$0.00	33.49%
NARAL Pro-Choice America	Donor Services Group LLC	8	Closing	\$214,501.00	\$119,309.73	\$41,624.00	55.62%
NARAL Pro-Choice America	Gordon and Schwenkmeyer Inc	8	Closing	\$191,578.00	\$22,855.78	\$86,077.00	11.93%
NARAL Pro-Choice America	Harris Direct	8	Interim	\$237,193.00	\$52,111.10	\$95,337.00	21.97%

TABLE 4: CHARITABLE ORGANIZATIONS - ALPHABETICAL ORDER WITHIN GEOGRAPHIC LOCATIONS

CHARITABLE ORGANIZATION	PROFESSIONAL FUND RAISER	GEO. AREA		GROSS RECEIPTS	NET TO CHARITY	UNCOL- LECTED PLEDGES	% TO CHAR- ITY
NARAL Pro-Choice America	PDR II Inc	8	Closing	\$104,348.00	\$69,518.00	\$0.00	66.62%
NARAL Pro-Choice America	Public Interest Communications Inc	8	Closing	\$271,082.00	\$84,446.01	\$141,868.50	31.15%
NARAL Pro-Choice America	SD&A Teleservices Inc	8	Closing	\$32,112.00	-\$517.65	\$0.00	-1.61%
NARAL Pro-Choice America	Telefund Inc	8	Closing	\$171,454.15	\$72,156.75	\$73,442.85	42.09%
NARAL Pro-Choice America	Your Voice Media Inc	8	Interim	\$96,115.00	\$39,395.50	\$0.00	40.99%
National Arbor Day Foundation	Hudson Bay Company of Illinois Inc	8	Closing	\$205.00	-\$645.24	\$0.00	-314.75%
National Association for the Advancement of Colored People	Aria Communications Corporation	8	Closing	\$6,849.00	\$3,000.49	\$0.00	43.81%
National Association for the Advancement of Colored People	Telefund Inc	8	Closing	\$262,072.00	\$46,372.85	\$207,462.00	17.69%
National Breast Cancer Coalition	Telefund Inc	8	Closing	\$25,037.00	\$3,975.04	\$9,355.04	15.88%
National Cancer Coalition Inc	Bee LC	8	Interim	\$164,777.00	\$60,290.00	\$51,482.00	36.59%
National Caregiving Foundation	Heritage Company Inc (The)	8	Interim	\$534,776.37	\$106,955.27	\$368,019.96	20.00%
National Children's Cancer Society Inc	Heritage Company Inc (The)	8	Interim	\$2,643,834.17	\$1,096,201.76	\$1,268,235.00	41.46%
National Foundation for Cancer Research Inc	InfoCision Inc	8	Closing	\$80,206.39	\$26,742.26	\$0.00	33.34%
National Museum of Women in the Arts Inc	PDR II Inc	8	Closing	\$48,149.00	\$23,319.00	\$0.00	48.43%
National Narcotic Officers' Associations Coalition	Midwest Publishing-DN Inc	8	Closing	\$260,899.00	\$39,135.00	\$0.00	15.00%
National Organization for Women Inc	Telefund Inc	8	Closing	\$383,583.38	\$126,777.35	\$141,262.62	33.05%
National Parks Conservation Association	Donor Services Group LLC	8	Closing	\$415,990.00	-\$69,579.26	\$300,181.00	-16.73%
National Parks Conservation Association	Public Interest Communications Inc	8	Closing	\$1,925.00	-\$5,410.71	\$0.00	-281.08%

TABLE 4: CHARITABLE ORGANIZATIONS - ALPHABETICAL ORDER WITHIN GEOGRAPHIC LOCATIONS

CHARITABLE ORGANIZATION	PROFESSIONAL FUND RAISER	GEO. AREA	RE- PORT TYPE	GROSS RECEIPTS	NET TO CHARITY	UNCOL- LECTED PLEDGES	% TO CHAR- ITY
National Police Defense Foundation Inc	Menacola Marketing Inc	8	Closing	\$398,844.00	\$59,826.60	\$0.00	15.00%
National Psoriasis Foundation	Harris Connect LLC	8	Closing	\$56,470.00	\$34,161.16	\$55,990.00	60.49%
National Rifle Association of America	InfoCision Inc	8	Closing	\$17,988,751.73	\$7,532,056.89	\$0.00	41.87%
National Right to Life Committee Inc	MDS Communications Corporation	8	Interim	\$619,071.00	\$273,384.00	\$287,163.00	44.16%
National Trust for Historic Preservation in the United States	Donor Services Group LLC	8	Closing	\$164,194.00	\$51,145.79	\$102,775.00	31.15%
National Veterans Services Fund Inc	Bee LC	8	Interim	\$330,527.00	\$35,132.00	\$62,176.00	10.63%
National Vietnam Veterans Foundation Inc	Menacola Marketing Inc	8	Interim	\$58,122.00	\$11,624.40	\$20,123.00	20.00%
National Vietnam Veterans Foundation Inc	Midwest Publishing-DN Inc	8	Interim	\$910,831.00	\$100,191.00	\$0.00	11.00%
National Wildlife Federation	Donor Services Group LLC	8	Closing	\$185,356.09	-\$329,746.69	\$478,874.91	-177.90%
National World War II Museum Inc	ComNet Marketing Group Inc	8	Closing	\$5,403.00	\$441.56	\$0.00	8.17%
Nature Conservancy Inc	Donor Services Group LLC	8	Interim	\$1,497,253.14	\$91,833.60	\$761,358.86	6.13%
Navy League of the United States	Harris Connect LLC	8	Closing	\$26,062.97	-\$7,912.89	\$85,133.97	-30.36%
Nora Lam Chinese Ministries International	InfoCision Inc	8	Closing	\$226,544.93	\$0.00	\$0.00	0.00%
Northwestern University	RuffaloCODY LLC	8	Interim	\$185,217.00	\$145,776.25	\$0.00	78.71%
Ocean Conservancy Inc	Donor Services Group LLC	8	Closing	\$134,097.00	\$3,516.31	\$82,387.00	2.62%
Operation Lookout National Center for Missing Youth	Contract Communications Inc	8	Closing	\$60,490.00	\$9,074.00	\$6,500.00	15.00%
Operation Lookout National Center for Missing Youth	Corporations for Character LC	8	Interim	\$65,829.04	\$9,874.36	\$22,958.00	15.00%
Operation Lookout National Center for Missing Youth	Crown Management Systems LLC	8	Interim	\$32,230.00	\$5,156.80	\$0.00	16.00%

TABLE 4: CHARITABLE ORGANIZATIONS - ALPHABETICAL ORDER WITHIN GEOGRAPHIC LOCATIONS

CHARITABLE ORGANIZATION	PROFESSIONAL FUND RAISER	GEO. AREA		GROSS RECEIPTS	NET TO CHARITY	UNCOL- LECTED PLEDGES	% TO CHAR- ITY
Operation Lookout National Center for Missing Youth	Insight Teleservices Inc	8	Interim	\$398,756.07	\$39,875.61	\$430,214.00	10.00%
Operation Lookout National Center for Missing Youth	Midwest Publishing-DN Inc	8	Closing	\$281,324.00	\$42,198.00	\$0.00	15.00%
Operation Smile Inc	Strategic Direct Marketing	8	Closing	\$1,479,027.00	\$717,844.00	\$617,612.00	48.53%
Optimal Medical Foundation Inc	Bee LC	8	Closing	\$1,254.00	\$0.00	\$0.00	0.00%
Organic Consumers Association	Hudson Bay Company of Illinois Inc	8	Interim	\$327,712.00	\$150,337.55	\$100,017.00	45.87%
Overlake School	Harris Connect LLC	8	Closing	\$12,093.65	-\$41,764.89	\$29,801.35	-345.35%
Oxfam America Inc	Donor Services Group LLC	8	Closing	\$698,388.07	\$366,570.36	\$177,103.93	52.49%
Oxfam America Inc	PDR II Inc	8	Closing	\$78,147.00	\$72,853.00	\$0.00	93.23%
Oxfam America Inc	Telefund Inc	8	Closing	\$335,140.81	\$126,602.75	\$150,041.19	37.78%
Parents, Families and Friends of Lesbians and Gays Inc	Donor Services Group LLC	8	Closing	\$68,655.00	\$28,299.50	\$16,576.00	41.22%
People for the American Way	ComNet Marketing Group Inc	8	Interim	\$144,268.50	\$44,800.00	\$0.00	31.05%
People for the American Way	DCM Inc	8	Interim	\$1,450.00	\$915.85	\$0.00	63.16%
People for the American Way	DCM Inc	8	Closing	\$11,250.00	\$9,305.55	\$0.00	82.72%
People for the American Way	Gordon and Schwenkmeyer Inc	8	Interim	\$25,367.11	-\$9,420.83	\$12,892.89	-37.14%
People for the American Way	Gordon and Schwenkmeyer Inc	8	Closing	\$2,604.00	-\$2,387.84	\$12,892.89	-91.70%
People for the American Way	Harris Direct	8	Interim	\$99,053.76	\$19,782.76	\$36,258.74	19.97%
People for the American Way	Harris Direct	8	Closing	\$4,347.00	-\$3,511.25	\$3,565.00	-80.77%
People for the American Way	Telefund Inc	8	Closing	\$37,121.00	-\$4,594.22	\$11,612.00	-12.38%

TABLE 4: CHARITABLE ORGANIZATIONS - ALPHABETICAL ORDER WITHIN GEOGRAPHIC LOCATIONS

CHARITABLE ORGANIZATION	PROFESSIONAL FUND RAISER	GEO. AREA		GROSS RECEIPTS	NET TO CHARITY	UNCOL- LECTED PLEDGES	% TO CHAR- ITY
People for the American Way	Your Voice Media Inc	8	Interim	\$255,580.50	\$129,413.00	\$0.00	50.63%
People for the Ethical Treatment of Animals Inc	Donor Services Group LLC	8	Closing	\$628,269.00	\$87,463.68	\$622,658.00	13.92%
Physicians Committee for Responsible Medicine Inc	Donor Services Group LLC	8	Closing	\$98,383.00	\$5,104.92	\$72,931.00	5.19%
Physicians for Social Responsibility Inc	Public Interest Communications Inc	8	Closing	\$14,569.00	\$1,125.20	\$0.00	7.72%
Plan International USA Inc	Public Interest Communications Inc	8	Closing	\$129,541.00	\$83,735.39	\$0.00	64.64%
Planetary Society	Harris Direct	8	Closing	\$36,501.00	\$3,597.60	\$38,215.00	9.86%
Population Connection	PDR II Inc	8	Closing	\$13,960.00	\$642.00	\$0.00	4.60%
Principia Corporation	Harris Connect LLC	8	Interim	\$6,182.50	-\$102,673.46	\$44,195.28	-1660.71%
Project Cure Inc	Bee LC	8	Interim	\$1,242,563.00	\$110,385.00	\$193,943.00	8.88%
Project Hope-The People-to-People Health Foundation Inc	ComNet Marketing Group Inc	8	Closing	\$2,590.00	-\$1,590.00	\$0.00	-61.39%
Project Hope-The People-to-People Health Foundation Inc	Donor Care Center Inc	8	Closing	\$41,378.85	-\$16,879.09	\$4,429.00	-40.79%
Project Hope-The People-to-People Health Foundation Inc	Donor Services Group LLC	8	Closing	\$61,526.00	\$11,439.86	\$71,366.00	18.59%
Promenade Nationale Corporation	Heritage Company Inc (The)	8	Interim	\$118,402.00	\$30,958.81	\$47,939.00	26.15%
Public Citizen Foundation Inc	Public Interest Communications Inc	8	Closing	\$29,636.00	-\$35,770.00	\$0.00	-120.70%
Public Citizen Inc	Public Interest Communications Inc	8	Closing	\$49,935.00	\$28,101.00	\$0.00	56.28%
Roger Wyburn-Mason & Jack M Blount Foundation for Eradication of Rheumatoid Disease Inc	Bee LC	8	Closing	\$49,997.00	\$9,545.00	\$41,420.00	19.09%
Ronald Reagan Presidential Foundation	Strategic Direct Marketing	8	Interim	\$144,945.00	-\$61,535.00	\$134,194.00	-42.45%
SADD Inc	Tele-Response Center Inc	8	Closing	\$481,385.39	\$178,472.50	\$0.00	37.07%

TABLE 4: CHARITABLE ORGANIZATIONS - ALPHABETICAL ORDER WITHIN GEOGRAPHIC LOCATIONS

CHARITABLE ORGANIZATION	PROFESSIONAL FUND RAISER	GEO.		GROSS RECEIPTS	NET TO CHARITY	UNCOL- LECTED PLEDGES	% TO CHAR- ITY
San Francisco Opera Association	DCM Inc	8	Closing	\$1,831,484.00	\$1,358,807.54	\$0.00	74.19%
Save the Children Federation Inc	Donor Care Center Inc	8	Closing	\$190,918.50	-\$42,731.21	\$76,209.00	-22.38%
Sea Research Foundation Inc	Harris Connect LLC	8	Closing	\$32,714.50	-\$274,487.60	\$51,285.50	-839.04%
Shiloh International Ministries	Gelmar Ltd	8	Closing	\$10,483.00	\$2,096.60	\$0.00	20.00%
Shiloh International Ministries	Gelmar Ltd	8	Closing	\$38,900.00	\$7,780.00	\$0.00	20.00%
Sierra Club	Donor Services Group LLC	8	Closing	\$800,647.31	\$572,695.99	\$0.00	71.53%
Sierra Club	Donor Services Group LLC	8	Closing	\$520,278.13	\$284,102.48	\$0.00	54.61%
Sierra Club	Harris Direct	8	Closing	\$26,615.00	\$13,327.00	\$0.00	50.07%
Sierra Club	PDR II Inc	8	Closing	\$717,582.00	\$213,276.00	\$0.00	29.72%
Sierra Club	SD&A Teleservices Inc	8	Closing	\$566,901.20	\$482,432.41	\$0.00	85.10%
Sierra Club	Telefund Inc	8	Closing	\$1,206,175.00	\$840,445.12	\$0.00	69.68%
SOS Childrens Villages USA Inc	Donor Care Center Inc	8	Closing	\$4,782.00	-\$9,395.90	\$4,860.15	-196.48%
Southern Poverty Law Center Inc	Donor Services Group LLC	8	Interim	\$73,871.00	\$22,325.12	\$50,475.00	30.22%
Southern Poverty Law Center Inc	Donor Services Group LLC	8	Closing	\$20,502.00	\$6,237.34	\$17,033.00	30.42%
Southern Poverty Law Center Inc	Harris Direct	8	Closing	\$304,890.00	\$185,014.24	\$0.00	60.68%
Southern Poverty Law Center Inc	Telefund Inc	8	Closing	\$676,794.60	\$281,261.53	\$557,535.40	41.56%
Students for Life of America Inc	MDS Communications Corporation	8	Interim	\$165,912.00	\$22,737.00	\$22,737.00	13.70%
Tea Party Patriots Inc	MDS Communications Corporation	8	Interim	\$1,197,675.00	\$53,795.00	\$849,934.00	4.49%

TABLE 4: CHARITABLE ORGANIZATIONS - ALPHABETICAL ORDER WITHIN GEOGRAPHIC LOCATIONS

CHARITABLE ORGANIZATION	PROFESSIONAL FUND RAISER	GEO. AREA		GROSS RECEIPTS	NET TO CHARITY	UNCOL- LECTED PLEDGES	% TO CHAR- ITY
TelecomPioneers Charitable Foundation	InfoCision Inc	8	Closing	\$19,638.00	\$12,275.42	\$0.00	62.51%
Trustees of the Corcoran Gallery of Art	ComNet Marketing Group Inc	8	Interim	\$9,222.27	\$2,304.01	\$0.00	24.98%
U S Citizens Association	Donor Care Center Inc	8	Closing	\$5,867.50	-\$900.62	\$12,350.00	-15.35%
U S Citizens Association	InfoCision Inc	8	Closing	\$5,509.00	\$0.00	\$0.00	0.00%
U S English Inc	InfoCision Inc	8	Closing	\$330,963.21	\$124,033.45	\$0.00	37.48%
Union of Concerned Scientists Inc	Donor Services Group LLC	8	Closing	\$90,041.00	\$28,935.74	\$31,464.00	32.14%
United Farm Workers of America	Gordon and Schwenkmeyer Inc	8	Interim	\$263,305.06	\$123,365.55	\$157,647.94	46.85%
United States Association for United Nations High Commissioner for Refugees	Donor Services Group LLC	8	Closing	\$171,452.00	\$105,878.58	\$0.00	61.75%
United States Association for United Nations High Commissioner for Refugees	Donor Services Group LLC	8	Closing	\$57,672.00	\$25,827.41	\$45,464.00	44.78%
United States Coast Guard Academy Alumni Association In	c Harris Connect LLC	8	Closing	\$327,658.00	\$267,339.12	\$18,084.30	81.59%
United States Equestrian Team Foundation Inc	Harris Connect LLC	8	Closing	\$80,719.12	-\$21,762.10	\$42,115.88	-26.96%
United States Olympic Committee	Donor Services Group LLC	8	Interim	\$273,099.00	\$62,058.00	\$391,604.00	22.72%
United States Olympic Committee	Strategic Direct Marketing	8	Interim	\$1,149,712.00	\$583,546.00	\$697,946.00	50.76%
University of Colorado Foundation Inc	RuffaloCODY LLC	8	Interim	\$1,124,366.13	\$348,302.70	\$0.00	30.98%
University of Connecticut Foundation Inc	RuffaloCODY LLC	8	Interim	\$608,239.89	\$141,165.89	\$0.00	23.21%
University of Connecticut Law School Foundation Inc	RuffaloCODY LLC	8	Interim	\$54,302.00	\$44,579.14	\$4,500.00	82.09%
University of Texas M.D. Anderson Cancer Center	Harris Connect LLC	8	Closing	\$151,591.00	\$8,348.89	\$548,045.00	5.51%
USA Shooting Inc	Donor Care Center Inc	8	Closing	\$9,625.00	-\$2,653.35	\$6,208.50	-27.57%

TABLE 4: CHARITABLE ORGANIZATIONS - ALPHABETICAL ORDER WITHIN GEOGRAPHIC LOCATIONS

CHARITABLE ORGANIZATION	PROFESSIONAL FUND RAISER	GEO. AREA	RE- PORT TYPE	GROSS RECEIPTS	NET TO CHARITY	UNCOL- LECTED PLEDGES	% TO CHAR- ITY
USAFA Endowment Inc	RuffaloCODY LLC	8	Interim	\$804,408.61	\$742,393.99	\$0.00	92.29%
USAFA Endowment Inc	RuffaloCODY LLC	8	Closing	\$64,516.67	\$34,367.82	\$133,566.37	53.27%
Vermont ETV Inc	ComNet Marketing Group Inc	8	Interim	\$43,852.00	\$23,937.60	\$0.00	54.59%
Veterans of Foreign Wars of the United States	MDS Communications Corporation	8	Closing	\$1,279,635.00	\$318,615.00	\$725,632.00	24.90%
Veterans Support Foundation	Associated Community Services Inc	8	Interim	\$1,329,169.83	\$598,126.40	\$0.00	45.00%
VietNow National Headquarters Inc	Crown Management Systems LLC	8	Interim	\$85,836.18	\$12,875.43	\$0.00	15.00%
VietNow National Headquarters Inc	Menacola Marketing Inc	8	Interim	\$153,011.35	\$24,481.82	\$31,272.70	16.00%
Western Pennsylvania Conservancy	Donor Services Group LLC	8	Closing	\$34,538.00	-\$15,290.67	\$20,133.00	-44.27%
Wilderness Society	ComNet Marketing Group Inc	8	Interim	\$170,536.00	\$94,687.11	\$0.00	55.52%
Wilderness Society	Donor Services Group LLC	8	Closing	\$15,835.00	\$10,080.76	\$6,735.00	63.66%
Wilderness Society	Gordon and Schwenkmeyer Inc	8	Closing	\$45,033.00	-\$5,379.00	\$27,438.00	-11.94%
Wilderness Society	Outreach Associates Inc	8	Closing	\$155,608.00	\$37,387.00	\$0.00	24.03%
Wilderness Society	Telefund Inc	8	Closing	\$39,595.00	-\$11,942.59	\$33,284.00	-30.16%
Wishing Well Foundation USA Inc	Contract Communications Inc	8	Interim	\$395,283.00	\$51,387.00	\$22,510.00	13.00%
Woman to Woman Breast Cancer Foundation Inc	Directele Inc	8	Interim	\$78,600.03	\$27,510.01	\$0.00	35.00%
Woman to Woman Breast Cancer Foundation Inc	Menacola Marketing Inc	8	Interim	\$180,697.44	\$23,490.67	\$23,292.56	13.00%
Woman to Woman Breast Cancer Foundation Inc	Midwest Publishing-DN Inc	8	Interim	\$1,543,602.00	\$154,360.00	\$0.00	10.00%
Woman to Woman Breast Cancer Foundation Inc	Safety Publications Inc	8	Closing	\$109,690.61	\$19,744.31	\$25,313.00	18.00%

TABLE 4: CHARITABLE ORGANIZATIONS - ALPHABETICAL ORDER WITHIN GEOGRAPHIC LOCATIONS

CHARITABLE ORGANIZATION	PROFESSIONAL FUND RAISER	GEO. AREA		GROSS RECEIPTS	NET TO CHARITY	UNCOL- LECTED PLEDGES	% TO CHAR- ITY
Women's Campaign Forum	Gordon and Schwenkmeyer Inc	8	Closing	\$3,601.00	\$2,331.10	\$656.00	64.73%
Woodrow Wilson National Fellowship Foundation	ComNet Marketing Group Inc	8	Closing	\$8,780.59	\$2,838.46	\$0.00	32.33%
World Learning Inc	RuffaloCODY LLC	8	Closing	\$45,062.00	-\$37,634.41	\$0.00	-83.52%
World Society for the Protection of Animals	Donor Care Center Inc	8	Closing	\$15,102.00	\$1,007.00	\$7,608.00	6.67%
World Wildlife Fund Inc	Donor Services Group LLC	8	Closing	\$517,964.10	\$148,826.82	\$205,193.90	28.73%
World Wildlife Fund Inc	Fundraising Services Inc	8	Closing	\$53,320.00	\$29,468.00	\$0.00	55.27%
World Wildlife Fund Inc	Harris Direct	8	Closing	\$114,582.00	\$62,260.80	\$27,499.00	54.34%
World Wildlife Fund Inc	Public Interest Communications Inc	8	Closing	\$135,396.00	-\$24,775.06	\$92,264.00	-18.30%
	TOTALS			\$240,555,857.47	\$92,681,171.31	\$46,973,650.14	38.53%

## TABLE 5 Total Retained by Charity Aggregated By Charitable Organization 2011 Telemarketing Campaigns

TABLE 5: TOTAL RETAINED BY CHARITY - AGGREGATED BY CHARITABLE ORGANIZATION

CHARITABLE ORGANIZATION	# OF CAMPAIGNS	GROSS RECEIPTS	NET TO CHARITY	UNCOLLECTED PLEDGES	% TO CHARITY
ChildFund International USA	1	\$3,504,661.00	\$3,197,521.63	\$0.00	91.24%
Christian Appalachian Project Inc	1	\$2,638,485.11	\$2,361,900.36	\$0.00	89.52%
USAFA Endowment Inc	2	\$868,925.28	\$776,761.81	\$133,566.37	89.39%
AmeriCares Foundation Inc	1	\$2,112,228.03	\$1,856,983.65	\$34,705.00	87.92%
Mountain Lake Public Telecommunications Council Inc	1	\$24,328.23	\$21,172.11	\$0.00	87.03%
Rye Country Day School	1	\$65,242.00	\$55,710.00	\$7,710.00	85.39%
American Civil Liberties Union Foundation Inc	2	\$360,267.05	\$307,144.14	\$98,403.95	85.25%
University of Connecticut Law School Foundation Inc	1	\$54,302.00	\$44,579.14	\$4,500.00	82.09%
Carnegie Hall Society Inc	1	\$1,231,717.20	\$1,007,174.68	\$107,636.00	81.77%
United States Coast Guard Academy Alumni Association Inc	1	\$327,658.00	\$267,339.12	\$18,084.30	81.59%
Association of the Graduates of the United States Military Academy	2	\$2,202,377.61	\$1,771,180.28	\$106,210.50	80.42%
Northwestern University	1	\$185,217.00	\$145,776.25	\$0.00	78.71%
Jewish National Fund (Keren Kayemeth LeIsrael) Inc	1	\$476,108.00	\$373,730.00	\$0.00	78.50%
Friends of the High Line Inc	1	\$18,195.00	\$13,695.00	\$0.00	75.27%
HonestReporting.com Inc	1	\$11,625.00	\$8,700.00	\$0.00	74.84%
San Francisco Opera Association	1	\$1,831,484.00	\$1,358,807.54	\$0.00	74.19%
Heritage Foundation Inc (DC)	1	\$7,162,060.00	\$5,292,293.08	\$1,335,701.00	73.89%
Ballet Theatre Foundation Inc	1	\$767,597.00	\$565,153.11	\$0.00	73.63%

TABLE 5: TOTAL RETAINED BY CHARITY - AGGREGATED BY CHARITABLE ORGANIZATION

CHARITABLE ORGANIZATION	# OF CAMPAIGNS	GROSS RECEIPTS	NET TO CHARITY	UNCOLLECTED PLEDGES	% TO CHARITY
New York Cares Inc	2	\$147,600.00	\$106,765.41	\$8,636.00	72.33%
New York Botanical Garden	1	\$74,833.00	\$53,684.08	\$0.00	71.74%
Philharmonic-Symphony Society of New York Inc	1	\$2,027,213.25	\$1,440,721.45	\$0.00	71.07%
Police Benevolent Association of Elmira New York Inc	1	\$42,510.00	\$30,000.00	\$0.00	70.57%
Lincoln Center for the Performing Arts Inc	1	\$1,428.50	\$971.38	\$0.00	68.00%
Long Island Coalition for Life Educational Trust Fund	1	\$12,816.00	\$8,626.00	\$3,223.00	67.31%
Buffalo Philharmonic Orchestra Society Inc	1	\$438,000.00	\$293,500.00	\$0.00	67.01%
WMHT Educational Telecommunications Inc	1	\$102,435.50	\$68,303.10	\$22,101.50	66.68%
Special Olympics New York Inc	1	\$666,539.31	\$443,468.49	\$173,649.54	66.53%
Rochester Philharmonic Orchestra Inc	2	\$489,870.10	\$324,652.46	\$51,373.00	66.27%
AOPA Foundation Inc	1	\$386,923.50	\$255,681.08	\$33,213.50	66.08%
American Israel Public Affairs Committee	1	\$219,861.00	\$143,326.53	\$92,550.00	65.19%
FreedomWorks Inc	1	\$42,183.36	\$27,462.83	\$39,708.20	65.10%
New York State Court Clerks Association	1	\$32,115.00	\$20,874.75	\$0.00	65.00%
American Society for the Prevention of Cruelty to Animals	3	\$4,450,944.75	\$2,885,824.58	\$2,400,035.00	64.84%
Women's Campaign Forum	1	\$3,601.00	\$2,331.10	\$656.00	64.73%
Plan International USA Inc	1	\$129,541.00	\$83,735.39	\$0.00	64.64%
New York Shakespeare Festival	1	\$244,930.00	\$156,621.00	\$19,310.00	63.95%

TABLE 5: TOTAL RETAINED BY CHARITY - AGGREGATED BY CHARITABLE ORGANIZATION

CHARITABLE ORGANIZATION	# OF CAMPAIGNS	GROSS RECEIPTS	NET TO CHARITY	UNCOLLECTED PLEDGES	% TO CHARITY
New York State Tenants & Neighbors Coalition Inc	1	\$44,741.00	\$28,365.11	\$5,742.00	63.40%
Sierra Club	6	\$3,838,198.64	\$2,406,279.00	\$0.00	62.69%
TelecomPioneers Charitable Foundation	1	\$19,638.00	\$12,275.42	\$0.00	62.51%
Longwood Gardens Inc	1	\$141,740.00	\$87,744.07	\$0.00	61.90%
WXXI Public Broadcasting Council	1	\$142,143.58	\$87,017.74	\$22,003.42	61.22%
Boston Ballet Inc	3	\$1,170,976.00	\$715,304.22	\$0.00	61.09%
National Psoriasis Foundation	1	\$56,470.00	\$34,161.16	\$55,990.00	60.49%
Food Pantries for the Capital District Inc	1	\$333,838.00	\$200,302.80	\$0.00	60.00%
Heifer Project International Inc	1	\$861,070.00	\$515,339.80	\$141,732.00	59.85%
New York City Ballet Inc	1	\$609,777.00	\$363,771.35	\$0.00	59.66%
New York State Tenants & Neighbors Information Service Inc	1	\$14,538.00	\$8,618.05	\$2,615.00	59.28%
Kappa Kappa Gamma Foundation	2	\$85,312.00	\$49,890.49	\$2,915.00	58.48%
Crohn's & Colitis Foundation of America Inc	1	\$87,738.00	\$50,987.59	\$0.00	58.11%
National Multiple Sclerosis Society	1	\$259,040.00	\$150,425.75	\$0.00	58.07%
Miracle Flights for Kids	1	\$452,329.62	\$261,350.33		57.78%
Multiple Sclerosis Association of America Inc	2	\$2,282,773.00	\$1,315,611.27	\$127,653.00	57.63%
United States Association for United Nations High Commissioner for Refugees	2	\$229,124.00	\$131,705.99		57.48%
NYS Troopers PBA Signal 30 Fund Inc	2	\$91,980.00	\$52,079.00		56.62%

TABLE 5: TOTAL RETAINED BY CHARITY - AGGREGATED BY CHARITABLE ORGANIZATION

CHARITABLE ORGANIZATION	# OF CAMPAIGNS	GROSS RECEIPTS	NET TO CHARITY	UNCOLLECTED PLEDGES	% TO CHARITY
Leukemia and Lymphoma Society Inc	3	\$2,113,357.69	\$1,195,521.19	\$0.00	56.57%
Public Citizen Inc	1	\$49,935.00	\$28,101.00	\$0.00	56.28%
Feeding America	2	\$333,635.00	\$184,226.00	\$135,239.00	55.22%
Hunger Action Network of New York State	1	\$149,038.00	\$81,970.90	\$0.00	55.00%
Kappa Alpha Theta Foundation	1	\$245,598.30	\$134,111.02	\$42,166.48	54.61%
Vermont ETV Inc	1	\$43,852.00	\$23,937.60	\$0.00	54.59%
Americans United for Life	1	\$308,370.00	\$167,330.00	\$100,875.00	54.26%
Life Issues Institute Inc	1	\$36,927.00	\$19,804.00	\$8,820.00	53.63%
North Shore Animal League America Inc	1	\$930,278.16	\$494,945.22	\$0.00	53.20%
Police Captains & Lieutenants Association of Erie County Inc	1	\$36,376.00	\$19,000.00	\$0.00	52.23%
Consumers Union of United States Inc	1	\$328,155.00	\$170,492.57	\$21,393.00	51.95%
Colonial Williamsburg Foundation	1	\$434,714.00	\$223,446.00	\$228,594.00	51.40%
Galapagos Conservancy	1	\$60,435.00	\$31,054.00	\$7,404.00	51.38%
Oxfam America Inc	3	\$1,111,675.88	\$566,026.11	\$327,145.12	50.92%
Jazz at Lincoln Center Inc	2	\$235,085.90	\$119,259.96		50.73%
American Legion-Sergeant Walter Adams Post #1021	1	\$25,213.00	\$12,606.50		50.00%
Amityville Patrolmen's Benevolent Association Inc	1	\$30,225.00	\$15,112.50		50.00%
Broome County Sheriff's Law Enforcement Officers Association	1	\$31,997.50	\$15,998.75	\$0.00	50.00%

TABLE 5: TOTAL RETAINED BY CHARITY - AGGREGATED BY CHARITABLE ORGANIZATION

CHARITABLE ORGANIZATION	# OF CAMPAIGNS	GROSS RECEIPTS	NET TO CHARITY	UNCOLLECTED PLEDGES	% TO CHARITY
Captain William Dale O'Brien Detachment Marine Corps League	1	\$20,644.00	\$10,322.00	\$0.00	50.00%
City of Poughkeepsie Police Benevolent Association	1	\$6,625.00	\$3,312.50	\$0.00	50.00%
Cohoes Police Officers Union Inc	1	\$12,210.00	\$6,105.00	\$0.00	50.00%
Cornerstone Soup Kitchen & Food Pantry Inc	1	\$150,715.00	\$75,357.50	\$0.00	50.00%
East Hampton Town Police Benevolent Association	1	\$28,980.00	\$14,490.00	\$0.00	50.00%
Electric City Detachment Marine Corps League	1	\$14,697.00	\$7,348.50	\$0.00	50.00%
Glen Cove City Police Benevolent Association Inc	1	\$39,940.00	\$19,970.00	\$0.00	50.00%
Northeast Mobile Search & Rescue Inc	1	\$65,070.00	\$32,535.00	\$0.00	50.00%
Northport Police Benevolent Association Inc	1	\$21,159.00	\$10,579.50	\$0.00	50.00%
Patrolmen's Benevolent Association of Long Beach New York Inc	1	\$30,300.00	\$15,150.00	\$0.00	50.00%
Port Washington Police Athletic League Inc	1	\$17,775.00	\$8,887.50	\$0.00	50.00%
Stop the Violence Inc	1	\$92,920.00	\$46,460.00	\$0.00	50.00%
Tompkins County Deputy Sheriffs' Association Inc	1	\$56,055.00	\$28,027.50	\$0.00	50.00%
Troy Detachment Marine Corps League Inc	1	\$20,644.00	\$10,322.00	\$0.00	50.00%
Waterford Emergency Team Inc	1	\$46,484.00	\$23,242.00	\$0.00	50.00%
Medecins Sans Frontieres USA Inc	2	\$1,875,378.00	\$929,265.69	\$277,156.00	49.55%
Empire State College Foundation Inc	1	\$101,357.00	\$50,169.00	\$42,094.00	49.50%
National Organization for Women-New York State Inc	1	\$134,362.00	\$65,372.30	\$31,538.00	48.65%

TABLE 5: TOTAL RETAINED BY CHARITY - AGGREGATED BY CHARITABLE ORGANIZATION

CHARITABLE ORGANIZATION	# OF CAMPAIGNS	GROSS RECEIPTS	NET TO CHARITY	UNCOLLECTED PLEDGES	% TO CHARITY
Operation Smile Inc	1	\$1,479,027.00	\$717,844.00	\$617,612.00	48.53%
Christian Advocates Serving Evangelism Inc	3	\$7,090,047.53	\$3,440,123.92	\$1,762,913.80	48.52%
National Museum of Women in the Arts Inc	1	\$48,149.00	\$23,319.00	\$0.00	48.43%
Mercy Corps	2	\$925,419.00	\$445,456.92	\$387,725.00	48.14%
American Civil Liberties Union Inc	2	\$2,206,450.58	\$1,059,483.37	\$696,563.55	48.02%
Autism Spectrum Disorder Foundation Inc	1	\$630,427.44	\$302,605.17	\$0.00	48.00%
Anti-Defamation League	2	\$273,134.17	\$130,034.88	\$91,452.51	47.61%
Enlisted Association of the New York National Guard	1	\$29,438.00	\$13,977.22	\$0.00	47.48%
Cooperative for Assistance and Relief Everywhere Inc	2	\$2,232,277.00	\$1,059,739.86	\$878,151.00	47.47%
WSKG Public Telecommunications Council	1	\$4,063.22	\$1,928.05	\$0.00	47.45%
United Farm Workers of America	1	\$263,305.06	\$123,365.55	\$157,647.94	46.85%
Planned Parenthood Action Fund Inc	4	\$387,792.97	\$180,725.69	\$103,210.25	46.60%
MedicAlert Foundation United States Inc	2	\$410,621.00	\$189,402.00	\$71,726.00	46.13%
Southern Poverty Law Center Inc	4	\$1,076,057.60	\$494,838.23	\$625,043.40	45.99%
American Diabetes Association Inc	3	\$3,156,060.12	\$1,449,929.39	\$35,821.00	45.94%
Organic Consumers Association	1	\$327,712.00	\$150,337.55	\$100,017.00	45.87%
United States Olympic Committee	2	\$1,422,811.00	\$645,604.00	\$1,089,550.00	45.38%
Police Benevolent Association of Watkins Glen Inc	1	\$21,957.50	\$9,880.88	\$0.00	45.00%

TABLE 5: TOTAL RETAINED BY CHARITY - AGGREGATED BY CHARITABLE ORGANIZATION

CHARITABLE ORGANIZATION	# OF CAMPAIGNS	GROSS RECEIPTS	NET TO CHARITY	UNCOLLECTED PLEDGES	% TO CHARITY
Circle of Friends for American Veterans	1	\$121,980.11	\$54,891.05	\$0.00	45.00%
Deputies Association of the County of Steuben	1	\$62,040.00	\$27,918.00	\$0.00	45.00%
Horseheads Police Benevolent Association Inc	2	\$133,065.00	\$59,879.25	\$0.00	45.00%
Saratoga County Deputy Sheriff's PBA	1	\$37,030.00	\$16,663.50	\$0.00	45.00%
Waverly Police Benevolent Association	1	\$26,910.00	\$12,109.50	\$0.00	45.00%
Veterans Support Foundation	1	\$1,329,169.83	\$598,126.40	\$0.00	45.00%
Foundation for American Veterans Inc	1	\$7,015,231.34	\$3,156,853.96	\$0.00	45.00%
Firefighters Support Services Inc	1	\$1,914,654.17	\$861,594.33	\$0.00	45.00%
Breast Cancer Charities of America Inc	1	\$4,543,553.56	\$2,044,598.99	\$0.00	45.00%
Law Enforcement Education Program	1	\$1,508,898.38	\$679,004.22	\$0.00	45.00%
Breast Cancer Society Inc	1	\$11,654,924.22	\$5,244,681.67	\$0.00	45.00%
Concerned Women for America	3	\$2,141,868.67	\$963,032.94	\$151,234.00	44.96%
Gay & Lesbian Alliance Against Defamation Inc	2	\$113,931.00	\$51,147.00	\$7,362.00	44.89%
Long Island Pythian Council	1	\$43,226.00	\$19,363.00	\$0.00	44.79%
Western New York Public Broadcasting Association	1	\$119,771.21	\$53,567.21	\$14,363.17	44.72%
Holt International Children's Services Inc	1	\$56,385.00	\$25,113.00	\$39,362.00	44.54%
National Right to Life Committee Inc	1	\$619,071.00	\$273,384.00	\$287,163.00	44.16%
Putnam County Sheriff's Department Police Benevolent Association	1	\$47,554.00	\$20,923.76	\$0.00	44.00%

TABLE 5: TOTAL RETAINED BY CHARITY - AGGREGATED BY CHARITABLE ORGANIZATION

CHARITABLE ORGANIZATION	# OF CAMPAIGNS	GROSS RECEIPTS	NET TO CHARITY	UNCOLLECTED PLEDGES	% TO CHARITY
New York and Presbyterian Hospital	1	\$646,454.00	\$279,274.37	\$148,572.00	43.20%
Colonie Police Benevolent Association Inc	1	\$149,716.00	\$64,603.40	\$0.00	43.15%
New York Finger Lakes Region Police Officers Local #195 of the AFSCME AFL-CIO	2	\$125,080.00	\$53,784.40	\$0.00	43.00%
Croton Police Association Inc	1	\$46,822.00	\$19,665.24	\$0.00	42.00%
Chemung County Deputy Sheriff's Association	1	\$68,685.00	\$28,847.70	\$0.00	42.00%
National Rifle Association of America	1	\$17,988,751.73	\$7,532,056.89	\$0.00	41.87%
Memorial Sloan-Kettering Cancer Center	1	\$721,706.00	\$300,237.30	\$173,809.00	41.60%
Jane Goodall Institute for Wildlife Research, Education and Conservation	4	\$279,590.50	\$116,258.24	\$106,646.00	41.58%
National Children's Cancer Society Inc	1	\$2,643,834.17	\$1,096,201.76	\$1,268,235.00	41.46%
New York State Right to Life Committee Inc	2	\$66,298.50	\$27,444.50	\$30,284.00	41.40%
Parents, Families and Friends of Lesbians and Gays Inc	1	\$68,655.00	\$28,299.50	\$16,576.00	41.22%
American Lung Association Inc	3	\$816,518.90	\$333,938.07	\$231,908.00	40.90%
Aeneas McDonald Police Benevolent Association	1	\$25,775.00	\$10,310.00	\$0.00	40.00%
Chemung County Corrections Officers Local #3978	1	\$16,855.00	\$6,742.00	\$0.00	40.00%
Elmira Heights Police Benevolent Association Inc	1	\$39,015.00	\$15,606.00	\$0.00	40.00%
Ithaca Police Benevolent Association	1	\$45,615.00	\$18,246.00	\$0.00	40.00%
Police Benevolent Association of Binghamton New York Inc	1	\$31,317.50	\$12,527.00	\$0.00	40.00%
Police Benevolent Association of the City of White Plains Inc	1	\$71,430.00	\$28,572.00	\$0.00	40.00%

TABLE 5: TOTAL RETAINED BY CHARITY - AGGREGATED BY CHARITABLE ORGANIZATION

CHARITABLE ORGANIZATION	# OF CAMPAIGNS	GROSS RECEIPTS	NET TO CHARITY	UNCOLLECTED PLEDGES	% TO CHARITY
Southern Tier Canine Association Inc	1	\$16,555.00	\$6,622.00	\$0.00	40.00%
Suffolk County Police Memorial Fund Inc	1	\$130,560.00	\$52,224.00	\$0.00	40.00%
Alzheimers Disease and Related Disorders Association Inc	1	\$301,843.22	\$118,720.30	\$0.00	39.33%
International Campaign for Tibet	1	\$30,302.00	\$11,844.45	\$0.00	39.09%
Dutchess Community College Foundation Inc	1	\$16,403.00	\$6,343.00	\$4,535.00	38.67%
Allegany County Deputy Sheriffs Association Inc	1	\$53,340.00	\$20,269.20	\$0.00	38.00%
Crystal City Police Benevolent Association Inc	1	\$48,390.00	\$18,388.20	\$0.00	38.00%
Endicott Police Benevolent Association Inc	1	\$35,030.00	\$13,311.40	\$0.00	38.00%
Vestal Police Benevolent Association Inc	1	\$64,590.00	\$24,544.20	\$0.00	38.00%
Oneonta Police Benevolent Association	1	\$53,095.00	\$20,176.01	\$0.00	38.00%
League of Women Voters of the United States	3	\$245,671.00	\$92,692.91	\$53,481.00	37.73%
New York Public Radio	1	\$202,971.24	\$76,402.65	\$112,728.95	37.64%
U S English Inc	1	\$330,963.21	\$124,033.45	\$0.00	37.48%
Environmental Defense Fund Inc	2	\$1,048,239.90	\$390,924.40	\$393,641.50	37.29%
SADD Inc	1	\$481,385.39	\$178,472.50	\$0.00	37.07%
Fulton Police Benevolent Association	1	\$15,667.00	\$5,796.79	\$0.00	37.00%
Lake City Police Club	1	\$28,850.00	\$10,674.50	\$0.00	37.00%
Putnam County Volunteer Fireman's Association Inc	1	\$64,080.00	\$23,709.60	\$0.00	37.00%

TABLE 5: TOTAL RETAINED BY CHARITY - AGGREGATED BY CHARITABLE ORGANIZATION

CHARITABLE ORGANIZATION	# OF CAMPAIGNS	GROSS RECEIPTS	NET TO CHARITY	UNCOLLECTED PLEDGES	% TO CHARITY
Erie County Association of Chiefs of Police Inc	1	\$40,756.00	\$15,000.00	\$0.00	36.80%
Scarsdale Police Benevolent Association Inc	1	\$274,836.00	\$100,942.60	\$0.00	36.73%
National Cancer Coalition Inc	1	\$164,777.00	\$60,290.00	\$51,482.00	36.59%
Smile Train Inc	1	\$882,825.67	\$317,361.56	\$0.00	35.95%
Vietnam Veterans of America Chapter 803	1	\$12,458.00	\$4,360.70	\$0.00	35.00%
Uniformed Firefighters Association of the City of Mount Vernon NY Inc	1	\$49,897.50	\$17,464.13	\$0.00	35.00%
Correction Officers Benevolent Association of Rockland County Inc	1	\$59,624.00	\$20,868.40	\$0.00	35.00%
Police Association of the City of Yonkers Inc	1	\$92,334.00	\$32,316.90	\$0.00	35.00%
Bath Police Benevolent Association	1	\$36,990.00	\$12,946.50	\$0.00	35.00%
Cattaraugus County Sheriff's Employees' Benevolent Association	1	\$68,355.00	\$23,924.25	\$0.00	35.00%
Chemung County Emergency Protective Inc	1	\$4,220.00	\$1,477.00	\$0.00	35.00%
Chenango County Law Enforcement Association	1	\$45,090.00	\$15,781.50	\$0.00	35.00%
Eastchester Police Benevolent Association	1	\$20,175.00	\$7,061.25	\$0.00	35.00%
Eastchester Professional Firefighters Local 916	1	\$27,820.00	\$9,737.00	\$1,100.00	35.00%
Otsego County Deputy Sheriffs Police Benevolent Association	1	\$52,285.00	\$18,299.75	\$0.00	35.00%
Owego Police Benevolent Association	1	\$36,575.00	\$12,801.25	\$0.00	35.00%
Police Athletic League of Yonkers Foundation Inc	1	\$72,635.00	\$25,422.25	\$0.00	35.00%
Rockland County Sheriffs Deputies Association Inc	1	\$94,515.00	\$33,080.25	\$0.00	35.00%

TABLE 5: TOTAL RETAINED BY CHARITY - AGGREGATED BY CHARITABLE ORGANIZATION

CHARITABLE ORGANIZATION	# OF CAMPAIGNS	GROSS RECEIPTS	NET TO CHARITY	UNCOLLECTED PLEDGES	% TO CHARITY
Spring Valley Policemens Benevolent Association	1	\$26,383.00	\$9,234.05	\$0.00	35.00%
Suffolk County Detective Investigators Police Benevolent Association	1	\$85,741.00	\$30,009.35	\$0.00	35.00%
Suffolk County Police Conference Inc	1	\$35,769.00	\$12,519.15	\$0.00	35.00%
Village of Ossining Policemans Benevolent Association Inc	1	\$30,558.00	\$10,695.30	\$0.00	35.00%
American Council of the Blind Inc	1	\$280,542.41	\$97,743.03	\$124,160.07	34.84%
NARAL Pro-Choice America	8	\$1,318,383.15	\$459,275.22	\$438,349.35	34.84%
American Institute for Cancer Research Inc	2	\$1,071,375.97	\$371,672.70	\$0.00	34.69%
Lake Mohegan Professional Fire Fighters Association Inc	1	\$23,750.00	\$8,222.50	\$1,120.00	34.62%
Yonkers Police Captains, Lieutenants & Sergeants Benevolent Association	1	\$110,743.00	\$38,222.90	\$0.00	34.51%
Children's Cancer Recovery Foundation	2	\$2,214,934.61	\$758,124.14	\$64,400.00	34.23%
March of Dimes Foundation	2	\$2,376,570.49	\$813,076.39	\$0.00	34.21%
Ten Lives Club Inc	1	\$92,864.10	\$31,573.79	\$0.00	34.00%
American Heart Association Inc	1	\$1,388,965.62	\$471,550.66	\$0.00	33.95%
Middletown NY Police Benevolent Association	1	\$44,571.00	\$15,006.00	\$0.00	33.67%
Museum of Science	1	\$26,146.00	\$8,755.81	\$0.00	33.49%
National Foundation for Cancer Research Inc	1	\$80,206.39	\$26,742.26	\$0.00	33.34%
Government Accountability Project Inc	1	\$82,101.00	\$27,302.40	\$0.00	33.25%
United Breast Cancer Foundation	2	\$991,724.88	\$329,281.67	\$733,475.62	33.20%

TABLE 5: TOTAL RETAINED BY CHARITY - AGGREGATED BY CHARITABLE ORGANIZATION

CHARITABLE ORGANIZATION	# OF CAMPAIGNS	GROSS RECEIPTS	NET TO CHARITY	UNCOLLECTED PLEDGES	% TO CHARITY
Children's Wish Foundation International Inc	1	\$5,933,212.55	\$1,963,858.61	\$2,162,569.00	33.10%
National Organization for Women Inc	1	\$383,583.38	\$126,777.35	\$141,262.62	33.05%
Policemen's Benevolent Association of Westchester County Inc	1	\$59,110.00	\$19,506.30	\$2,120.00	33.00%
GLSEN Inc	1	\$40,901.04	\$13,454.35	\$14,633.96	32.89%
American Lebanese Syrian Associated Charities Inc	2	\$4,445,392.21	\$1,460,925.02	\$1,706,830.00	32.86%
Empire State Association of the Deaf Inc	1	\$19,975.95	\$6,500.00	\$10,368.05	32.54%
Mothers Against Drunk Driving	3	\$3,533,131.00	\$1,144,055.87	\$1,841,044.02	32.38%
Suffolk County Police Athletic League Inc	2	\$221,248.00	\$71,607.40	\$0.00	32.37%
Woodrow Wilson National Fellowship Foundation	1	\$8,780.59	\$2,838.46	\$0.00	32.33%
Maritime Aquarium of Norwalk Inc	1	\$24,290.00	\$7,844.30	\$0.00	32.29%
Union of Concerned Scientists Inc	1	\$90,041.00	\$28,935.74	\$31,464.00	32.14%
National Federation of the Blind of New York State Inc	1	\$121,735.00	\$38,955.20	\$0.00	32.00%
People for the American Way	9	\$581,041.87	\$184,303.02	\$77,221.52	31.72%
Haverstraw Police Athletic League Inc	1	\$35,838.00	\$11,206.52	\$0.00	31.27%
National Trust for Historic Preservation in the United States	1	\$164,194.00	\$51,145.79	\$102,775.00	31.15%
Greenburgh Uniformed Firefighters Association Inc	1	\$38,250.00	\$11,857.50	\$2,100.00	31.00%
Police Benevolent Association of Pleasantville New York Inc	1	\$26,315.00	\$8,157.65	\$1,450.00	31.00%
Uniformed Fire Fighters Association of the City of New Rochelle Inc	1	\$44,640.00	\$13,834.40	\$4,400.00	30.99%

TABLE 5: TOTAL RETAINED BY CHARITY - AGGREGATED BY CHARITABLE ORGANIZATION

CHARITABLE ORGANIZATION	# OF CAMPAIGNS	GROSS RECEIPTS	NET TO CHARITY	UNCOLLECTED PLEDGES	% TO CHARITY
University of Colorado Foundation Inc	1	\$1,124,366.13	\$348,302.70	\$0.00	30.98%
Oneida County Police Benevolent Association Inc	1	\$26,380.00	\$8,019.00	\$0.00	30.40%
Cayuga Club Police Benevolent Association Inc	1	\$51,854.00	\$15,571.00	\$0.00	30.03%
Sullivan County Patrolmens Benevolent Association	1	\$22,478.00	\$6,748.00	\$0.00	30.02%
Depew Police Benevolent Association Inc	1	\$38,833.00	\$11,655.00	\$0.00	30.01%
Oswego County Lodge-NYS Lodge #1 of the Fraternal Order of Police	1	\$24,835.00	\$7,453.00	\$0.00	30.01%
Ossining Police Athletic League	2	\$71,482.00	\$21,451.00	\$0.00	30.01%
Uniformed Court Officers Association of Suffolk County Inc	1	\$66,238.00	\$19,871.40	\$0.00	30.00%
Broome County Humane Society and Relief Association	1	\$25,430.00	\$7,629.00	\$0.00	30.00%
Cheektowaga Police Captains and Lieutenants Association Inc	1	\$47,214.00	\$14,164.20	\$0.00	30.00%
Lynbrook Police Benevolent Association Inc	1	\$24,911.00	\$7,473.30	\$0.00	30.00%
Monticello Policemen's Benevolent Association Inc	1	\$35,721.00	\$10,716.30	\$0.00	30.00%
Nassau County Deputy Sheriffs Benevolent Association Inc	1	\$20,870.00	\$6,261.00	\$0.00	30.00%
Orange County Deputy Sheriffs' Police Benevolent Association Inc	1	\$51,580.00	\$15,474.00	\$0.00	30.00%
Peekskill Police Association Inc	1	\$76,335.00	\$22,900.50	\$0.00	30.00%
Police Fresh Air Fund of Westchester County Inc	1	\$12,014.00	\$3,604.20	\$0.00	30.00%
Schenectady County Sheriff's Benevolent Association	1	\$22,755.00	\$6,826.50	\$0.00	30.00%
Shomrai Tzedek Society Inc	1	\$5,551.00	\$1,665.30	\$0.00	30.00%

TABLE 5: TOTAL RETAINED BY CHARITY - AGGREGATED BY CHARITABLE ORGANIZATION

CHARITABLE ORGANIZATION	# OF CAMPAIGNS	GROSS RECEIPTS	NET TO CHARITY	UNCOLLECTED PLEDGES	% TO CHARITY
Southside Cyclones Football Club Inc	1	\$45,338.00	\$13,601.40	\$0.00	30.00%
Town Police Fraternity Inc	1	\$51,260.00	\$15,378.00	\$0.00	30.00%
Planned Parenthood Federation of America Inc	9	\$4,047,497.87	\$1,214,121.70	\$2,519,497.78	30.00%
Care Net	1	\$124,965.01	\$37,075.31	\$43,745.49	29.67%
Wilderness Society	5	\$426,607.00	\$124,833.28	\$67,457.00	29.26%
National Children Leukemia Foundation Inc	2	\$2,560,184.79	\$725,964.04	\$326,842.92	28.36%
Lambda Legal Defense & Education Fund Inc	1	\$29,641.34	\$8,380.44	\$58,082.12	28.27%
Buffalo Police Benevolent Association Inc	2	\$184,617.00	\$51,964.30	\$0.00	28.15%
Defenders of Wildlife Inc	2	\$695,221.01	\$195,333.87	\$26,451.49	28.10%
Cicero Police Benevolent Association Inc	1	\$41,164.00	\$11,525.92	\$0.00	28.00%
Badge and Shield Club Inc	1	\$81,833.00	\$22,913.00	\$0.00	28.00%
Onondaga County Volunteer Firemen's Association Inc	1	\$36,576.50	\$10,146.56	\$0.00	27.74%
Doris Day Animal League	1	\$51,744.00	\$14,141.19	\$10,301.00	27.33%
Defeat Diabetes Foundation Inc	2	\$194,381.00	\$53,081.55	\$0.00	27.31%
Nassau Police Conference Inc	1	\$331,222.00	\$90,000.00	\$0.00	27.17%
Fraternal Order of Police Empire State Lodge Inc	1	\$257,176.47	\$69,437.65	\$1,663,405.26	27.00%
Glens Falls Police Benevolent Association	1	\$24,375.00	\$6,500.00	\$0.00	26.67%
NYST Benefit Fund Inc	1	\$409,812.75	\$109,023.91	\$0.00	26.60%

TABLE 5: TOTAL RETAINED BY CHARITY - AGGREGATED BY CHARITABLE ORGANIZATION

CHARITABLE ORGANIZATION	# OF CAMPAIGNS	GROSS RECEIPTS	NET TO CHARITY	UNCOLLECTED PLEDGES	% TO CHARITY
World Wildlife Fund Inc	4	\$821,262.10	\$215,780.56	\$324,956.90	26.27%
Promenade Nationale Corporation	1	\$118,402.00	\$30,958.81	\$47,939.00	26.15%
New York State Association of Chiefs of Police Inc	3	\$758,981.00	\$197,972.04	\$427,747.00	26.08%
United States Police Canine Association/Region #7	1	\$23,896.75	\$6,202.01	\$0.00	25.95%
Schenectady Patrolmen's Benevolent Association	2	\$31,822.50	\$8,247.62	\$0.00	25.92%
Greece Police Gold Badge Club	2	\$33,308.50	\$8,622.12	\$0.00	25.89%
AFSCME-Albany County Sheriff's Union Local #775	1	\$21,760.00	\$5,580.00	\$0.00	25.64%
Cyprus Temple of the A A O N M S of Albany New York	1	\$14,150.00	\$3,538.00	\$0.00	25.00%
South Lockport Fire Company Inc	1	\$46,787.00	\$11,697.00	\$0.00	25.00%
Nassau County Detectives Law Enforcement Night Committee	1	\$145,857.00	\$36,464.25	\$0.00	25.00%
New York State Deputies Association Inc	1	\$16,597.00	\$4,149.25	\$0.00	25.00%
Oriental Temple A A O N M S	1	\$120,000.00	\$30,000.00	\$0.00	25.00%
Rockland County Society for the Prevention of Cruelty to Children	1	\$21,605.00	\$5,401.25	\$0.00	25.00%
Southwestern Association Volunteer Firemen of New York Inc	1	\$61,036.00	\$15,259.00	\$0.00	25.00%
Western NY Volunteer Firemens Association	1	\$74,414.00	\$18,603.50	\$0.00	25.00%
Trustees of the Corcoran Gallery of Art	1	\$9,222.27	\$2,304.01	\$0.00	24.98%
Veterans of Foreign Wars of the United States	1	\$1,279,635.00	\$318,615.00	\$725,632.00	24.90%
Food for the Hungry Inc	1	\$215,538.68	\$53,527.48	\$173,087.30	24.83%

TABLE 5: TOTAL RETAINED BY CHARITY - AGGREGATED BY CHARITABLE ORGANIZATION

CHARITABLE ORGANIZATION	# OF CAMPAIGNS	GROSS RECEIPTS	NET TO CHARITY	UNCOLLECTED PLEDGES	% TO CHARITY
Erie Mounted Division Inc	2	\$102,805.00	\$24,345.77	\$0.00	23.68%
Green America	1	\$99,197.00	\$23,313.10	\$1,649.00	23.50%
Amnesty International of the USA Inc	7	\$1,520,932.79	\$357,150.02	\$974,076.49	23.48%
Food and Water Watch	1	\$13,793.32	\$3,236.13	\$2,495.00	23.46%
University of Connecticut Foundation Inc	1	\$608,239.89	\$141,165.89	\$0.00	23.21%
New York Veteran Police Association Inc	1	\$5,720.00	\$1,315.60	\$0.00	23.00%
Earthjustice	2	\$151,662.54	\$34,484.26	\$54,980.46	22.74%
Foundation for AIDS Research	2	\$166,417.00	\$37,715.32	\$67,535.00	22.66%
Deputy Sheriffs' Association of Niagara County Inc	2	\$141,046.00	\$31,341.90	\$0.00	22.22%
Police Conference of New York Inc	3	\$559,518.94	\$115,967.39	\$195,770.74	20.73%
Greenpeace Inc	1	\$153,426.29	\$31,069.00	\$194,938.93	20.25%
Long Island Responds	1	\$162,024.42	\$32,404.89	\$0.00	20.00%
Long Island State Park Police Benevolent Association Inc	1	\$136,540.08	\$27,308.02	\$0.00	20.00%
New York Vietnam Veterans Foundation Inc	1	\$244,794.18	\$48,958.84	\$0.00	20.00%
Bi-County Helpline for Abuse Against Women and Children Inc	1	\$87,632.00	\$17,526.40	\$0.00	20.00%
Breast Cancer Funds for Research Inc	1	\$72,333.00	\$14,466.60	\$0.00	20.00%
Huntington Long Island Detachment Marine Corps League	1	\$18,532.00	\$3,706.40	\$0.00	20.00%
Manor Park Seniors Ltd	1	\$18,335.00	\$3,667.00	\$0.00	20.00%

TABLE 5: TOTAL RETAINED BY CHARITY - AGGREGATED BY CHARITABLE ORGANIZATION

CHARITABLE ORGANIZATION	# OF CAMPAIGNS	GROSS RECEIPTS	NET TO CHARITY	UNCOLLECTED PLEDGES	% TO CHARITY
Nassau County Council Veterans of Foreign Wars of the United States Inc	1	\$124,631.00	\$24,926.20	\$0.00	20.00%
Shiloh International Ministries	2	\$49,383.00	\$9,876.60	\$0.00	20.00%
Sheriff's Silver Star Association Inc	1	\$43,027.00	\$8,605.40	\$0.00	20.00%
National Caregiving Foundation	1	\$534,776.37	\$106,955.27	\$368,019.96	20.00%
American's Helping Veterans Corporation	1	\$141,440.56	\$28,288.11	\$0.00	20.00%
Children's Cancer Fund of America	2	\$6,337,632.73	\$1,265,130.16	\$0.00	19.96%
Vietnam Veterans of Central New York Foundation	1	\$121,848.35	\$23,777.25	\$0.00	19.51%
American Association for the Advancement of Science	1	\$26,722.00	\$5,204.36	\$0.00	19.48%
North Tonawanda Professional Firefighters Benevolent Association	1	\$21,584.00	\$4,146.06	\$0.00	19.21%
Brady Campaign to Prevent Gun Violence	1	\$222,853.49	\$42,665.40	\$150,581.00	19.15%
Roger Wyburn-Mason & Jack M Blount Foundation for Eradication of Rheumatoid Disease Inc	1	\$49,997.00	\$9,545.00	\$41,420.00	19.09%
Cancer Fund of America Inc	5	\$4,149,122.10	\$782,691.24	\$1,632,310.52	18.86%
Center for Victims of Torture	1	\$16,645.00	\$3,077.00	\$0.00	18.49%
National Association for the Advancement of Colored People	2	\$268,921.00	\$49,373.34	\$207,462.00	18.36%
American Foundation for Disabled Children Inc	4	\$158,006.39	\$28,794.63	\$28,881.00	18.22%
Ohel Childrens Home and Family Services Inc	1	\$7,203.00	\$1,293.57	\$5,299.00	17.96%
Children's Charity Fund Inc	1	\$235,274.04	\$41,172.96		17.50%
Children with Hair Loss Inc	1	\$1,363,889.61	\$238,676.49		17.50%

TABLE 5: TOTAL RETAINED BY CHARITY - AGGREGATED BY CHARITABLE ORGANIZATION

CHARITABLE ORGANIZATION	# OF CAMPAIGNS	GROSS RECEIPTS	NET TO CHARITY	UNCOLLECTED PLEDGES	% TO CHARITY
Humane Society of the United States Inc	3	\$1,180,352.85	\$198,364.35	\$2,037,137.00	16.81%
New York State Association of PBA's Inc	3	\$374,311.20	\$62,292.31	\$86,177.50	16.64%
American Children's Society Inc	1	\$42,934.00	\$6,869.44	\$0.00	16.00%
National Breast Cancer Coalition	1	\$25,037.00	\$3,975.04	\$9,355.04	15.88%
VietNow National Headquarters Inc	2	\$238,847.53	\$37,357.25	\$31,272.70	15.64%
International Fellowship of Christians and Jews Inc	1	\$1,151,792.46	\$178,615.07	\$0.00	15.51%
Suffolk County Detachment Marine Corps League	1	\$107,796.56	\$16,639.60	\$0.00	15.44%
Coalition Against Breast Cancer Inc	2	\$119,705.56	\$18,023.31	\$0.00	15.06%
National Narcotic Officers' Associations Coalition	1	\$260,899.00	\$39,135.00	\$0.00	15.00%
Disabled Police and Sheriffs Foundation Inc	1	\$31,848.51	\$4,777.28	\$6,036.50	15.00%
American Veterans Foundation	2	\$109,008.20	\$16,351.24	\$4,086.50	15.00%
New York State Union of Police Associations Inc	1	\$56,031.18	\$8,404.68	\$25,857.00	15.00%
Firefighters Burn Fund Inc	3	\$423,846.78	\$63,577.03	\$141,135.76	15.00%
Association for Police Officers Inc	1	\$107,200.05	\$16,080.01	\$17,667.20	15.00%
Department of New York Veterans of Foreign Wars of the United States Inc	1	\$398,149.60	\$59,722.44	\$74,682.00	15.00%
Police Officer Defense Fund of New York State Inc	1	\$10,836.00	\$1,625.40	\$4,490.00	15.00%
East End Detachment Marine Corps League Inc	1	\$12,785.00	\$1,917.75	\$0.00	15.00%
Firefighters Support Foundation Inc	1	\$131,666.60	\$19,749.99	\$23,639.41	15.00%

TABLE 5: TOTAL RETAINED BY CHARITY - AGGREGATED BY CHARITABLE ORGANIZATION

CHARITABLE ORGANIZATION	# OF CAMPAIGNS	GROSS RECEIPTS	NET TO CHARITY	UNCOLLECTED PLEDGES	% TO CHARITY
National Police Defense Foundation Inc	1	\$398,844.00	\$59,826.60	\$0.00	15.00%
Reserve Police Officers Association	1	\$821.00	\$123.15	\$18,979.00	15.00%
Suffolk County Council Veterans of Foreign Wars of the United States Inc	1	\$153,103.72	\$22,965.55	\$0.00	15.00%
NYS Park Police PBA Inc	1	\$322,355.00	\$48,353.00	\$0.00	15.00%
Firefighters Charitable Foundation Inc	3	\$1,036,555.20	\$150,432.74	\$23,210.50	14.51%
Human Rights Campaign Inc	2	\$1,218,690.13	\$174,968.50	\$855,436.87	14.36%
Farm Sanctuary Inc	1	\$57,494.83	\$8,055.91	\$21,781.67	14.01%
People for the Ethical Treatment of Animals Inc	1	\$628,269.00	\$87,463.68	\$622,658.00	13.92%
Easter Seals Inc	1	\$1,900,573.39	\$262,203.77	\$0.00	13.80%
Students for Life of America Inc	1	\$165,912.00	\$22,737.00	\$22,737.00	13.70%
Citizens United	2	\$9,743,609.08	\$1,315,833.52	\$0.00	13.50%
Committee for Missing Children Inc	1	\$453,520.00	\$61,225.00	\$0.00	13.50%
Wishing Well Foundation USA Inc	1	\$395,283.00	\$51,387.00	\$22,510.00	13.00%
Foundation for National Progress	1	\$100,700.00	\$12,962.00	\$65,981.00	12.87%
Operation Lookout National Center for Missing Youth	5	\$838,629.11	\$106,178.77	\$459,672.00	12.66%
Heart Support of America Inc	1	\$234,214.00	\$29,593.00	\$110,417.00	12.64%
Little Shelter Animal Adoption Center Inc	1	\$12,830.00	\$1,614.25	\$0.00	12.58%
Environment America Inc	1	\$5,780.00	\$725.73	\$4,770.00	12.56%

TABLE 5: TOTAL RETAINED BY CHARITY - AGGREGATED BY CHARITABLE ORGANIZATION

CHARITABLE ORGANIZATION	# OF CAMPAIGNS	GROSS RECEIPTS	NET TO CHARITY	UNCOLLECTED PLEDGES	% TO CHARITY
American Indian College Fund	1	\$62,597.40	\$7,841.10	\$41,374.57	12.53%
Access College Foundation	1	\$21,750.00	\$2,718.75	\$2,402.00	12.50%
Kids Wish Network Inc	1	\$1,894,144.08	\$223,301.32	\$0.00	11.79%
Woman to Woman Breast Cancer Foundation Inc	4	\$1,912,590.08	\$225,104.99	\$48,605.56	11.77%
National Vietnam Veterans Foundation Inc	2	\$968,953.00	\$111,815.40	\$20,123.00	11.54%
National Veterans Services Fund Inc	1	\$330,527.00	\$35,132.00	\$62,176.00	10.63%
Caring For Our Children Foundation	2	\$459,580.50	\$47,372.24	\$0.00	10.31%
Cancer Survivors' Fund	1	\$1,093,608.00	\$109,361.00	\$0.00	10.00%
Center For Cancer Research Funding Inc	1	\$30,638.65	\$3,063.87	\$4,594.35	10.00%
New York AMVETS Inc	1	\$777,162.11	\$77,716.21	\$0.00	10.00%
Association for Firefighters and Paramedics Inc	2	\$386,813.92	\$38,681.39	\$28,235.40	10.00%
Breast Cancer Survivors Foundation Inc	2	\$121,285.23	\$12,128.52	\$14,067.77	10.00%
American Federation of Police and Concerned Citizens Inc	1	\$1,459,143.00	\$145,914.00	\$0.00	10.00%
Planetary Society	1	\$36,501.00	\$3,597.60	\$38,215.00	9.86%
Media Shrine Temple	1	\$70,097.30	\$6,500.00	\$2,640.00	9.27%
Project Cure Inc	1	\$1,242,563.00	\$110,385.00	\$193,943.00	8.88%
National World War II Museum Inc	1	\$5,403.00	\$441.56	\$0.00	8.17%
American Association of University Women Inc	2	\$145,472.00	\$11,783.24	\$84,333.00	8.10%

TABLE 5: TOTAL RETAINED BY CHARITY - AGGREGATED BY CHARITABLE ORGANIZATION

CHARITABLE ORGANIZATION	# OF CAMPAIGNS	GROSS RECEIPTS	NET TO CHARITY	UNCOLLECTED PLEDGES	% TO CHARITY
Physicians for Social Responsibility Inc	1	\$14,569.00	\$1,125.20	\$0.00	7.72%
League of Conservation Voters Inc	7	\$945,316.15	\$65,601.14	\$502,732.67	6.94%
World Society for the Protection of Animals	1	\$15,102.00	\$1,007.00	\$7,608.00	6.67%
Nature Conservancy Inc	1	\$1,497,253.14	\$91,833.60	\$761,358.86	6.13%
University of Texas M.D. Anderson Cancer Center	1	\$151,591.00	\$8,348.89	\$548,045.00	5.51%
Physicians Committee for Responsible Medicine Inc	1	\$98,383.00	\$5,104.92	\$72,931.00	5.19%
New York City Opera Inc	1	\$40,405.00	\$1,980.00	\$0.00	4.90%
Population Connection	1	\$13,960.00	\$642.00	\$0.00	4.60%
Tea Party Patriots Inc	1	\$1,197,675.00	\$53,795.00	\$849,934.00	4.49%
Faith and Freedom Coalition Inc	1	\$1,479,896.08	\$51,349.46	\$0.00	3.47%
Family Research Council Inc	1	\$423,250.00	\$14,299.00	\$284,246.00	3.38%
African Wildlife Foundation	1	\$21,877.00	\$737.90	\$20,419.00	3.37%
Arthritis Foundation Inc	2	\$278,402.00	\$8,472.00	\$271,947.00	3.04%
Civil War Preservation Trust	1	\$35,897.74	\$1,053.09	\$23,131.41	2.93%
Ocean Conservancy Inc	1	\$134,097.00	\$3,516.31	\$82,387.00	2.62%
National Audubon Society Inc	1	\$165,402.00	\$4,191.46	\$65,626.00	2.53%
Foundation Fighting Blindness Inc	2	\$70,800.00	\$1,487.08	\$36,358.00	2.10%
Breast Cancer Relief Foundation	1	\$45,649.00	\$700.00	\$0.00	1.53%

TABLE 5: TOTAL RETAINED BY CHARITY - AGGREGATED BY CHARITABLE ORGANIZATION

CHARITABLE ORGANIZATION	# OF CAMPAIGNS	GROSS RECEIPTS	NET TO CHARITY	UNCOLLECTED PLEDGES	% TO CHARITY
Judicial Watch Inc	1	\$280,116.00	\$125.00	\$206,748.00	0.04%
AUL Action NFP	1	\$53,507.00	\$0.00	\$36,963.00	0.00%
Family Research Council Action	3	\$232,916.97	\$0.00	\$39,431.00	0.00%
Food for the Poor Inc	1	\$58,924.00	\$0.00	\$67,539.00	0.00%
Nora Lam Chinese Ministries International	1	\$226,544.93	\$0.00	\$0.00	0.00%
Optimal Medical Foundation Inc	1	\$1,254.00	\$0.00	\$0.00	0.00%
Epilepsy Foundation of America	1	\$39,962.00	-\$1,025.00	\$25,552.00	-2.56%
Brooklyn College Foundation Inc	1	\$131,871.61	-\$5,717.39	\$0.00	-4.34%
Cross International Inc	1	\$91,786.65	-\$4,292.81	\$55,283.50	-4.68%
Project Hope-The People-to-People Health Foundation Inc	3	\$105,494.85	-\$7,029.23	\$75,795.00	-6.66%
U S Citizens Association	2	\$11,376.50	-\$900.62	\$12,350.00	-7.92%
Natural Resources Defense Council Inc	2	\$1,017,082.20	-\$80,801.90	\$632,256.00	-7.94%
SUNY New Paltz Foundation Inc	1	\$85,422.78	-\$7,292.22	\$0.00	-8.54%
Brooklyn Botanic Garden Corporation	1	\$28,850.00	-\$2,745.00	\$19,105.00	-9.51%
Common Cause	1	\$108,474.00	-\$12,034.00	\$171,078.16	-11.09%
Bread for the World Inc	1	\$150,487.00	-\$18,379.00		-12.21%
International Rescue Committee Inc	3	\$233,706.90	-\$29,206.57	\$165,492.10	-12.50%
American Civil Rights Union	1	\$66,928.00	-\$9,460.00		-14.13%

TABLE 5: TOTAL RETAINED BY CHARITY - AGGREGATED BY CHARITABLE ORGANIZATION

CHARITABLE ORGANIZATION	# OF CAMPAIGNS	GROSS RECEIPTS	NET TO CHARITY	UNCOLLECTED PLEDGES	% TO CHARITY
National Parks Conservation Association	2	\$417,915.00	-\$74,989.97	\$300,181.00	-17.94%
Food Bank for New York City	1	\$12,944.00	-\$2,375.28	\$12,838.00	-18.35%
Media Research Center Inc	1	\$9,214.00	-\$1,757.33	\$13,737.00	-19.07%
Save the Children Federation Inc	1	\$190,918.50	-\$42,731.21	\$76,209.00	-22.38%
United States Equestrian Team Foundation Inc	1	\$80,719.12	-\$21,762.10	\$42,115.88	-26.96%
USA Shooting Inc	1	\$9,625.00	-\$2,653.35	\$6,208.50	-27.57%
Navy League of the United States	1	\$26,062.97	-\$7,912.89	\$85,133.97	-30.36%
Foundation for a Christian Civilization Inc	1	\$138,153.02	-\$45,312.31	\$86,710.00	-32.80%
Historic Hudson Valley	1	\$5,800.00	-\$1,951.05	\$3,322.50	-33.64%
Ronald Reagan Presidential Foundation	1	\$144,945.00	-\$61,535.00	\$134,194.00	-42.45%
Western Pennsylvania Conservancy	1	\$34,538.00	-\$15,290.67	\$20,133.00	-44.27%
American College	1	\$86,776.50	-\$48,437.25	\$137,468.50	-55.82%
Concerned Women for America Legislative Action Committee	2	\$277,928.56	-\$173,260.62	\$254,645.00	-62.34%
Children's Cancer Research Fund	1	\$31,078.00	-\$19,855.00	\$33,952.00	-63.89%
FINCA International Inc	1	\$17,515.92	-\$12,315.80	\$0.00	-70.31%
Feed the Children Inc	1	\$338,415.21	-\$266,595.44	\$775,372.09	-78.78%
World Learning Inc	1	\$45,062.00	-\$37,634.41	\$0.00	-83.52%
Appalachia Service Project Inc	1	\$4,755.00	-\$4,564.94	\$5,605.00	-96.00%

TABLE 5: TOTAL RETAINED BY CHARITY - AGGREGATED BY CHARITABLE ORGANIZATION

CHARITABLE ORGANIZATION	# OF CAMPAIGNS	GROSS RECEIPTS	NET TO CHARITY	UNCOLLECTED PLEDGES	% TO CHARITY
Equal Justice USA Inc	1	\$3,955.00	-\$3,885.00	\$0.00	-98.23%
Brooklyn Institute of Arts and Sciences	1	\$10,750.00	-\$10,941.52	\$0.00	-101.78%
Christian Relief Services Inc	1	\$15,843.00	-\$16,340.00	\$11,009.00	-103.14%
Ducks Unlimited Inc	1	\$25,009.49	-\$25,932.02	\$76,675.47	-103.69%
Public Citizen Foundation Inc	1	\$29,636.00	-\$35,770.00	\$0.00	-120.70%
Center for Reproductive Rights Inc	1	\$18,472.50	-\$24,573.50	\$11,594.50	-133.03%
Waterkeeper Alliance Inc	1	\$4,862.00	-\$7,223.34	\$0.00	-148.57%
National Wildlife Federation	1	\$185,356.09	-\$329,746.69	\$478,874.91	-177.90%
Fund for the Aged Inc	1	\$938.00	-\$1,686.95	\$605.00	-179.85%
Beth Israel Deaconess Medical Center Inc	2	\$53,842.00	-\$101,970.45	\$29,125.00	-189.39%
SOS Childrens Villages USA Inc	1	\$4,782.00	-\$9,395.90	\$4,860.15	-196.48%
ActionAid U S A	1	\$3,636.00	-\$7,354.70	\$285.00	-202.27%
Make It Right Foundation	1	\$55,373.50	-\$140,562.98	\$0.00	-253.85%
American Medical Association Foundation	1	\$2,860.00	-\$8,690.00	\$5,937.00	-303.85%
National Arbor Day Foundation	1	\$205.00	-\$645.24	\$0.00	-314.75%
Overlake School	1	\$12,093.65	-\$41,764.89	\$29,801.35	-345.35%
Sea Research Foundation Inc	1	\$32,714.50	-\$274,487.60	\$51,285.50	-839.04%
Christopher Reeve Foundation, a New Jersey Nonprofit Corporation	1	\$300.00	-\$3,655.64	\$10.00	-1218.55%

TABLE 5: TOTAL RETAINED BY CHARITY - AGGREGATED BY CHARITABLE ORGANIZATION

CHARITABLE ORGANIZATION	# OF CAMPAIGNS	GROSS RECEIPTS	NET TO CHARITY	UNCOLLECTED PLEDGES	% TO CHARITY
Principia Corporation	1	\$6,182.50	-\$102,673.46	\$44,195.28	-1660.71%
American Breast Cancer Foundation Inc	1	\$65.00	-\$1,912.50	\$80.00	-2942.31%
TOTALS	602	\$240,555,857.47	\$92,681,171.31	\$46,973,650.14	38.53%

## TABLE 6 Total Retained by Charity Aggregated By Professional Fund Raiser 2011 Telemarketing Campaigns

TABLE 6: TOTAL RETAINED BY CHARITY - AGGREGATED BY PROFESSIONAL FUND RAISER

PROFESSIONAL FUND RAISER	# OF CAMPAIGNS	GROSS RECEIPTS	NET TO CHARITY	UNCOLLECTED PLEDGES	% TO CHARITY
AFRC Inc	1	\$1,704,927.61	\$1,445,391.61	\$0.00	84.78%
Green Point Call Center Services Inc	2	\$487,733.00	\$382,430.00	\$0.00	78.41%
GiveRight Inc	2	\$7,171,274.00	\$5,290,535.75	\$1,349,438.00	73.77%
SD&A Teleservices Inc	10	\$3,183,827.90	\$2,263,878.12	\$146,051.00	71.11%
DCM Inc	14	\$6,368,630.25	\$4,420,887.87	\$0.00	69.42%
Bennett Direct Inc	2	\$801,961.00	\$544,512.00	\$51,373.00	67.90%
Confluent Impact Communications LLC	1	\$12,816.00	\$8,626.00	\$3,223.00	67.31%
USA 800 Inc	1	\$55,812.85	\$36,314.90	\$0.00	65.07%
Luxcore Ltd	1	\$32,115.00	\$20,874.75	\$0.00	65.00%
Siegel Marketing Group Inc	3	\$228,002.00	\$142,933.15	\$98,454.00	62.69%
Fundraising Services Inc	1	\$53,320.00	\$29,468.00	\$0.00	55.27%
Phone Bank Systems Inc	2	\$261,914.79	\$140,584.95	\$36,366.59	53.68%
Haines & Company Inc	2	\$1,504,483.00	\$786,022.00	\$0.00	52.25%
Public Interest Communications Inc	32	\$6,181,328.67	\$3,214,819.26	\$1,338,792.23	52.01%
Capital District Callers Inc	13	\$1,279,567.00	\$654,719.50	\$0.00	51.17%
ComNet Marketing Group Inc	15	\$712,574.81	\$351,800.47	\$3,322.50	49.37%
Northeastern Advertising (Morgan, William J)	9	\$203,645.50	\$97,918.33	\$0.00	48.08%
Tele-Response Center Inc	2	\$933,715.01	\$439,822.83	\$0.00	47.10%

TABLE 6: TOTAL RETAINED BY CHARITY - AGGREGATED BY PROFESSIONAL FUND RAISER

PROFESSIONAL FUND RAISER	# OF CAMPAIGNS	GROSS RECEIPTS	NET TO CHARITY	UNCOLLECTED PLEDGES	% TO CHARITY
Aria Communications Corporation	10	\$692,909.94	\$325,348.85	\$202,950.43	46.95%
RuffaloCODY LLC	8	\$3,017,983.91	\$1,413,233.99	\$138,066.37	46.83%
Capitol Resources Inc	1	\$35,935.50	\$16,750.50	\$17,605.00	46.61%
Tan Productions Inc	13	\$395,412.00	\$179,897.85	\$0.00	45.50%
VanHouten, Richard Todd	1	\$26,910.00	\$12,109.50	\$0.00	45.00%
Leal Associates Inc	1	\$43,226.00	\$19,363.00	\$0.00	44.79%
Your Voice Media Inc	6	\$681,608.50	\$305,271.00	\$0.00	44.79%
Telefund Inc	28	\$10,913,489.03	\$4,814,081.63	\$4,080,862.39	44.11%
Nordel Publishing Inc	3	\$198,956.00	\$87,371.90	\$0.00	43.92%
Telecomp Inc	1	\$646,454.00	\$279,274.37	\$148,572.00	43.20%
Directline Technologies Inc	3	\$451,469.00	\$192,900.00	\$86,931.00	42.73%
Harris Direct	12	\$2,839,116.45	\$1,209,204.51	\$345,982.05	42.59%
Hudson Bay Company of Illinois Inc	5	\$427,766.32	\$176,345.84	\$102,512.00	41.22%
Donor Services Group LLC	46	\$18,528,501.35	\$7,624,501.84	\$10,778,489.67	41.15%
Community Services Inc	3	\$158,456.00	\$64,298.60	\$0.00	40.58%
Community Advertising Inc	20	\$1,048,725.00	\$420,380.11	\$0.00	40.08%
Heritage Company Inc (The)	11	\$15,565,758.27	\$6,095,098.03	\$6,191,014.15	39.16%
Lester Inc	4	\$268,424.78	\$104,929.78	\$54,339.00	39.09%

TABLE 6: TOTAL RETAINED BY CHARITY - AGGREGATED BY PROFESSIONAL FUND RAISER

PROFESSIONAL FUND RAISER	# OF CAMPAIGNS	GROSS RECEIPTS	NET TO CHARITY	UNCOLLECTED PLEDGES	% TO CHARITY
Associated Community Services Inc	15	\$41,626,892.36	\$16,117,384.73	\$0.00	38.72%
D & D Telemarketing Inc	3	\$324,937.00	\$125,687.75	\$0.00	38.68%
InfoCision Inc	32	\$57,938,743.45	\$22,244,091.87	\$0.00	38.39%
Sound Exchange (The) (Hurd, James H)	2	\$44,517.00	\$16,471.29	\$0.00	37.00%
Strategic Direct Marketing	13	\$4,092,810.69	\$1,465,412.79	\$2,342,334.79	35.80%
Division 1 Calling Center Inc	7	\$324,205.50	\$115,756.33	\$0.00	35.70%
Directele Inc	2	\$171,464.13	\$59,083.80	\$0.00	34.46%
Townsell Telecom Inc	3	\$597,743.00	\$202,814.70	\$0.00	33.93%
Civic Partners Inc	8	\$599,548.00	\$197,900.70	\$0.00	33.01%
National Benefit Company	9	\$381,154.00	\$124,624.80	\$0.00	32.70%
S & M Enterprises Inc	6	\$219,885.00	\$71,315.35	\$12,290.00	32.43%
PDR II Inc	7	\$1,129,318.00	\$364,306.00	\$0.00	32.26%
Mako Enterprises (Grimm, Robert)	1	\$22,478.00	\$6,748.00	\$0.00	30.02%
Starlet Music Productions (Corbett, Herbert J)	2	\$127,595.00	\$38,278.50	\$0.00	30.00%
Spotlight Music Productions Inc	6	\$233,791.00	\$67,827.00	\$0.00	29.01%
MDS Communications Corporation	21	\$10,380,075.00	\$2,960,678.00	\$6,391,511.00	28.52%
Mac Communications (MacDonald, John T)	1	\$57,106.70	\$15,718.75	\$0.00	27.53%
Stage Door Music Productions Inc	10	\$231,166.25	\$62,169.89	\$0.00	26.89%

TABLE 6: TOTAL RETAINED BY CHARITY - AGGREGATED BY PROFESSIONAL FUND RAISER

PROFESSIONAL FUND RAISER	# OF CAMPAIGNS	GROSS RECEIPTS	NET TO CHARITY	UNCOLLECTED PLEDGES	% TO CHARITY
Island Marketing Consultants Inc	3	\$501,990.00	\$133,937.55	\$0.00	26.68%
Trooper Publishing Inc	1	\$409,812.75	\$109,023.91	\$0.00	26.60%
Campaign Headquarters Inc	7	\$510,301.00	\$130,564.97	\$0.00	25.59%
Gordon and Schwenkmeyer Inc	18	\$1,738,563.17	\$427,787.38	\$785,755.22	24.61%
Outreach Associates Inc	1	\$155,608.00	\$37,387.00	\$0.00	24.03%
DialAmerica Marketing Inc	1	\$640,954.96	\$148,251.44	\$414,286.04	23.13%
Guaranteed Integrity Inc	6	\$485,240.91	\$111,055.18	\$0.00	22.89%
Donor Care Center Inc	17	\$1,811,810.77	\$390,888.25	\$1,651,746.19	21.57%
Mure Associates Inc	3	\$321,989.42	\$64,397.89	\$0.00	20.00%
Gelmar Ltd	2	\$49,383.00	\$9,876.60	\$0.00	20.00%
Stage Door Music Productions Inc with Sound Exchange (The) (Hurd, James H)	1	\$43,027.00	\$8,605.40	\$0.00	20.00%
Corporations for Character LC	3	\$865,231.00	\$171,648.03	\$1,686,363.26	19.84%
Community Strategies Inc	1	\$675.00	\$121.50	\$0.00	18.00%
Campaign Center Inc (The)	14	\$1,029,792.36	\$183,865.16	\$0.00	17.85%
Crown Management Systems LLC	6	\$222,403.24	\$35,737.67	\$0.00	16.07%
Contract Communications Inc	3	\$1,323,396.00	\$212,295.00		16.04%
Safety Publications Inc	6	\$976,477.44	\$151,178.11	\$290,337.28	15.48%
Integral Resources Inc	7	\$3,391,706.45	\$503,060.44		14.83%

TABLE 6: TOTAL RETAINED BY CHARITY - AGGREGATED BY PROFESSIONAL FUND RAISER

PROFESSIONAL FUND RAISER	# OF CAMPAIGNS	GROSS RECEIPTS	NET TO CHARITY	UNCOLLECTED PLEDGES	% TO CHARITY
Menacola Marketing Inc	17	\$1,886,703.01	\$276,434.00	\$216,988.91	14.65%
Xentel Inc	6	\$1,970,654.83	\$276,512.67	\$728,546.74	14.03%
Insight Teleservices Inc	3	\$2,785,280.81	\$389,821.31	\$2,327,020.92	14.00%
Bee LC	8	\$2,188,160.00	\$291,350.00	\$517,004.00	13.31%
Residential Programs Inc	2	\$41,089.50	\$5,156.71	\$105,156.50	12.55%
JAK Productions Inc	1	\$1,894,144.08	\$223,301.32	\$0.00	11.79%
Midwest Publishing-DN Inc	11	\$7,850,571.00	\$891,482.00	\$0.00	11.36%
George Carden Circus International Inc	1	\$70,097.30	\$6,500.00	\$2,640.00	9.27%
Artsmarketing Services Inc	1	\$40,405.00	\$1,980.00	\$0.00	4.90%
Harris Connect LLC	14	\$1,389,793.74	-\$112,623.78	\$1,153,392.28	-8.10%
2Listen LLC	1	\$338,415.21	-\$266,595.44	\$775,372.09	-78.78%
TOTALS	602	\$240,555,857.47	92,681,171.31	46,973,650.14	38.53%

## TABLE 7 Professional Fund RaisersContact Information 2011 Telemarketing Campaigns

TABLE 7: PROFESSIONAL FUND RAISERS - CONTACT INFORMATION

PROFESSIONAL FUND RAISER	ADDRESS	CITY	STATE	ZIP	TELEPHONE #	CONTACT PERSON
2Listen LLC	855 East Collins Boulevard	Richardson	TX	75801	(877) 590-6622	Ms. Anne Wiman
AFRC Inc	1771 East Flamingo Road, Suite 208B	Las Vegas	NV	89119	(702) 696-0154	Mr. Anthony Alonso
Aria Communications Corporation	717 West St Germain Street	St. Cloud	MN	56301	(320) 259-5206	Ms. Camille A. Zumwalde
Artsmarketing Services Inc	260 King Street East, Suite 500	Toronto	Ontario	M5A4L5	(416) 941-9000	Mr. John Shifman
Associated Community Services Inc	29777 Telegraph Road, Suite 3000	Southfield	MI	48034	(248) 352-2600	Ms. Jody Wahl
Bee LC	6849 Old Dominion Drive, Suite 315	McLean	VA	22101	(703) 761-0774	Mr. Reggie Gwira
Bennett Direct Inc	231 East Buffalo, Suite 200	Milwaukee	WI	53202	(414) 225-0600	Ms. Susan K. Bennett
Campaign Center Inc (The)	189 South Wellwood Avenue, Suite B	Lindenhurst	NY	11757	(631) 226-5200	Mr. Garrett Morgan
Campaign Headquarters Inc	319 Wheatfield Street	North Tonawanda	NY	14120	(716) 694-1251	Mr. Michael Ryan
Capital District Callers Inc	395 Saratoga Road	Scotia	NY	12302	(518) 372-3645	Mr. Paul Zeissler
Capitol Resources Inc	700 East Pleasant Street	Brooklyn	IA	52211	(641) 522-4704	Ms. Nicole Schlinger
Civic Partners Inc	1776 Union Street	Niskayuna	NY	12309	(518) 372-7550	Mr. Donald Warburton
Community Advertising Inc	1421 College Avenue	Elmira	NY	14901	(607) 737-7571	Mr. James E. Narde
Community Services Inc	25 Gale Court	Torrington	СТ	06790	(860) 496-5000	Ms. Lisa MP Toughlian
Community Strategies Inc	300 Maple Park, Suite 301	St. Clair Shores	MI	48081	(888) 419-6070	Mr. Rick Beer
ComNet Marketing Group Inc	1214 Stowe Avenue	Medford	OR	97501	(541) 734-2565	Ms. Arlene Dickinson
Confluent Impact Communications LLC	1033 North Fairfax Street, Suite 400	Alexandria	VA	22314	(651) 999-0249	Ms. Sheila Berkley
Contract Communications Inc	3710 Indian River Road	Chesapeake	VA	23325	(757) 578-3500	Mr. James P. Wootton
Corporations for Character LC	5286 South Commerce Drive, A-116	Murray	UT	84107	(801) 284-7380	Jamie Nielson

TABLE 7: PROFESSIONAL FUND RAISERS - CONTACT INFORMATION

PROFESSIONAL FUND RAISER	ADDRESS	CITY	STATE	ZIP	TELEPHONE #	CONTACT PERSON
Crown Management Systems LLC	34425 Lorain Road, Suite 2	North Ridgeville	ОН	44039	(440) 306-2392	Mr. Mark S. Germain
D & D Telemarketing Inc	841 Portion Road, Suite E	Ronkonkoma	NY	11779	(631) 737-5760	Mr. Donald Urbanski
DCM Inc	45 Main Street, Suite 816	Brooklyn	NY	11201	(718) 488-5577	Ms. Emily Strickland
DialAmerica Marketing Inc	960 Macarthur Boulevard	Mahwah	NJ	07495	(201) 327-0200	Ms. Noreen Kaminski
Directele Inc	28091 Dequindre, Suite 302	Madison Heights	MI	48071	(248) 591-4214	Ms. Diane' Bertoli
Directline Technologies Inc	1600 North Carpenter Road, Building D	Modesto	CA	95351	(209) 491-2020	Ms. Martha E. Connor
Division 1 Calling Center Inc	685 East 187th Street, Suite 204B	Bronx	NY	10458	(917) 418-5279	Mr. Stephen DeCoro
Donor Care Center Inc	480 West Tuscarawas Avenue, Suite 307	Berberton	ОН	44203	(330) 752-4302	Ms. Patricia McGeorge
Donor Services Group LLC	6715 Sunset Boulevard	Los Angeles	CA	90028	(888) 474-1900	Mr. Thomas Siegel
Fundraising Services Inc	411 North Harbor Boulevard, Suite 202	San Pedro	CA	90731	(310) 740-1940	Mr. Thomas Marcel
Gelmar Ltd	P O Box 163	Glen Head	NY	11545	(561) 504-8769	Ms. Roni Gelman
George Carden Circus International Inc	3901 West State Highway O	Springfield	МО	65803	(417) 833-3588	Mr. George Carden
GiveRight Inc	8721 Santa Monica Boulevard, Suite 359	Los Angeles	CA	90069	(310) 268-8110	Mr. Thomas Siegel
Gordon & Schwenkmeyer Inc	360 North Sepulveda Boulevard, Suite 1055	El Segundo	CA	90245	(310) 615-2308	Ms. Jennifer LaCroix Bachelder
Green Point Call Center Services Inc	9 Mead Pond Road	Rye	NY	10580	(212) 913-0500	Mr. Will Hirsch
Guaranteed Integrity Inc	215 Alexander Street, 41W	Rochester	NY	14607	(585) 201-1995	Mr. Michael Palmiero
Haines & Company Inc	8050 Freedom Avenue NW	North Canton	ОН	44720	(330) 494-9111	Mr. Jim Countryman
Harris Connect LLC	1400-A Crossways Boulevard	Chesapeake	VA	23320	(800) 326-6600	Ms. Nancy Liguori
Harris Direct	6800 Owensmouth Avenue, Suite 200	Canoga Park	CA	91303	(818) 222-3470	Mr. James Harris

TABLE 7: PROFESSIONAL FUND RAISERS - CONTACT INFORMATION

PROFESSIONAL FUND RAISER	ADDRESS	CITY	STATE	ZIP	TELEPHONE #	CONTACT PERSON
Heritage Company Inc (The)	2402 Wildwood Avenue, Suite 500	Sherwood	AR	72120	(501) 835-5000	Mr. John C. Braune
Hudson Bay Company of Illinois Inc	941 O Street, Suite 625	Lincoln	NE	68502	(402) 476-1010	Ms. Phyllis DeGrave
InfoCision Management Corporation	325 Springside Drive	Akron	ОН	44333	(330) 668-1400	Mr. Steve Brubaker
Insight Teleservices Inc	24293 Telegraph Road, Suite 102	Southfield	MI	48033	(248) 552-8866	Mr. Paul Marinelli
Integral Resources Inc	1972 Massachusetts Avenue	Cambridge	MA	02140	(617) 492-4474	Mr. Michael Campbell
Island Marketing Consultants Inc	2946 Hempstead Turnpike, Suite 202	Levittown	NY	11756	(516) 470-1900	Mr. David Kleinman
JAK Productions Inc	4501 Circle 75 Parkway, Suite E5280	Atlanta	GA	30339	(770) 612-1386	Mr. John Keller
Leal Associates Inc	3757 Waverly Avenue	Seaford	NY	11783	(516) 785-1415	Mr. Christopher Krapf
Lester Inc	19 Business Park Drive	Branford	СТ	06405	(203) 488-5265	Ms. Rita Quick
Luxcore Ltd	25 West 68th Street, 2-A	New York	NY	10023	(212) 879-7966	Mr. Jerrold S. Seeman
Mac Communications (MacDonald, John T)	253 Blue Hill Road	Hopewell Junction	NY	12533	(845) 227-5251	Mr. John T. MacDonald
Mako Enterprises (Grimm, Robert)	P O Box 1560	Monticello	NY	12701	(845) 791-8021	Mr. Robert Grimm
MDS Communications Corporation	545 West Juanita Avenue	Mesa	AZ	85210	(480) 752-8140	Mr. Jonathan D. Mount Jr.
Menacola Marketing Inc	6914 New Utrecht Avenue	Brooklyn	NY	11228	(718) 256-8883	Ms. Katherine DeGregorio
Midwest Publishing-DN Inc	10844 North 23rd Avenue	Phoenix	AZ	85029	(602) 943-1244	Mr. John McCallum
Mure Associates Inc	1919 Middle Country Road, Suite 301	Centereach	NY	11720	(631) 585-5030	Ms. Lillian Kleppe
National Benefit Company	453/463 West Main Street	Waterbury	СТ	06702	(203) 574-0135	Mr. Richard J. Azzara
Nordel Publishing Inc	6 Arbor Lane	Clifton Park	NY	12065	(518) 383-2506	Ms. Terry Fleisig
Northeastern Advertising (Morgan, William J)	111 Concord Street	Goose Creek	SC	29445	(843) 793-3122	Mr. William J. Morgan

TABLE 7: PROFESSIONAL FUND RAISERS - CONTACT INFORMATION

PROFESSIONAL FUND RAISER	ADDRESS	CITY	STATE	ZIP	TELEPHONE #	CONTACT PERSON
Outreach Associates Inc	2100 Wharton Street, Suite 510	Pittsburgh	PA	15203	(412) 381-2300	Mr. Glenn McCormack
PDR II Inc	79 Chapel Street	Newton	MA	02458	(617) 467-3600	Mr. David McGinness
Phone Bank Systems Inc	4990 Northwind Drive, #235	East Lansing	MI	48823	(517) 332-1500	Ms. Sarah Shaw
Public Interest Communications Inc	7700 Leesburg Pike, Suite 301 North	Falls Church	VA	22043	(703) 847-8300	Ms. Natasja Mankin
Residential Programs Inc	12 Christopher Way, Suite 200	Eatontown	NJ	07724	(866) 609-1881	Mr. Greg Hertling
RuffaloCODY LLC	65 Kirkwood North Road, S.W.	Cedar Rapids	IA	52404	(319) 362-7483	Mr. Duane Jasper
S & M Enterprises Inc	57 Wheeler Avenue	Pleasantville	NY	10570	(914) 769-0515	Mr. Carmen J. Mallamaci
Safety Publications Inc	1360 Landmeier Road	Elk Grove	IL	60007	(224) 366-1900	Mr. Art Olivera
SD&A Teleservices Inc	5757 W. Century Boulevard, Suite 300	Los Angeles	CA	90045	(310) 693-2900	Mr. Paul S. Papich
Siegel Marketing Group Inc	1845 North Farwell Avenue, Suite 300	Milwaukee	WI	53202	(414) 271-7000	Mr. Ralph Siegel
Sound Exchange (The) (Hurd, James H)	212 South 2nd Street, 1st Floor	Fulton	NY	13069	(315) 598-3816	Mr. James H. Hurd
Spotlight Music Productions Inc	820 Hamilton Avenue	Waterbury	СТ	06706	(203) 574-4108	Mr. James Gravel
Stage Door Music Productions Inc	567 Watertown Avenue	Waterbury	СТ	06708	(203) 575-0766	Mr. Robert J. Donato
Starlet Music Productions (Corbett, Herbert J)	125 Summit Road	Prospect	СТ	06712	(203) 778-6866	Mr. Herbert J. Corbett
Strategic Direct Marketing	7591 9th Street North	St. Paul	MN	55128	(651) 649-0404	Mr. Mark Dixon
Tan Productions Inc	2468 North Jerusalem Road, Suite 3	N. Bellmore	NY	11710	(516) 679-2200	Mr. Robert Thomas
Telecomp Inc	3375 Brighton Henrietta Townline Road	Rochester	NY	14623	(585) 272-1160	Mr. Tom Schmitt
Telefund Inc	59 Temple Place, Suite 402	Boston	MA	02111	(617) 482-6882	Mr. Hyam Kramer
Tele-Response Center Inc	9350 Ashton Road, Suite 202	Philadelphia	PA	19114	(215) 333-5900	Ms. Jennifer Lyons

TABLE 7: PROFESSIONAL FUND RAISERS - CONTACT INFORMATION

PROFESSIONAL FUND RAISER	ADDRESS	CITY	STATE	ZIP	TELEPHONE #	CONTACT PERSON
Townsell Telecom Inc	35 East Grassy Sprain Road, Suite LL4	Yonkers	NY	10710	(914) 337-2316	Ms. Tiffany T. Townsell
Trooper Publishing Inc	505 Palmer Avenue	Falmouth	MA	02540	(508) 540-5051	Ms. Andrea Bennett
USA 800 Inc	9808 East 66th Terrace	Kansas City	МО	64133	(800) 821-7539	Mr. Tomas E. Davis
VanHouten, Richard Todd	270 West 17th Street	Elmira Heights	NY	14903	(607) 735-0350	Mr. Richard Todd VanHouten
Xentel Inc	101 N.E. 3rd Avenue, Suite 203	Ft. Lauderdale	FL	33301	(954) 522-5200	Ms. Donna M. Wagoner
Your Voice Media Inc	685 Market Street, Suite 570	San Francisco	CA	94105	(415) 613-4921	Mr. William Tse